# **BMJ Open** RELEASE-HF study: a protocol for an observational, registry-based study on the effectiveness of telemedicine in heart failure in the Netherlands

Jorna van Eijk <sup>(i)</sup>, <sup>1</sup> Kim Luijken, <sup>2</sup> Tiny Jaarsma, <sup>1</sup> Johannes B Reitsma, <sup>2</sup> Ewoud Schuit, <sup>2</sup> Geert W J Frederix, <sup>2</sup> Lineke Derks, <sup>3</sup> Jeroen Schaap, <sup>4,5</sup> Frans H Rutten <sup>(i)</sup>, <sup>1</sup> Jasper Brugts, <sup>6</sup> Rudolf A de Boer, <sup>6</sup> Folkert W Asselbergs, <sup>7,8</sup> Jaap C A Trappenburg, <sup>9</sup> RELEASE-HF Investigators

#### ABSTRACT

**To cite:** van Eijk J, Luijken K, Jaarsma T, *et al.* RELEASE-HF study: a protocol for an observational, registry-based study on the effectiveness of telemedicine in heart failure in the Netherlands. *BMJ Open* 2024;**14**:e078021. doi:10.1136/ bmjopen-2023-078021

Prepublication history and additional supplemental material for this paper are available online. To view these files, please visit the journal online (http://dx.doi.org/10.1136/ bmjopen-2023-078021).

FWA and JCAT contributed equally.

Received 26 July 2023 Accepted 04 December 2023

#### Check for updates

© Author(s) (or their employer(s)) 2024. Re-use permitted under CC BY. Published by BMJ.

For numbered affiliations see end of article.

Correspondence to Jorna van Eijk; j.vaneijk-4@umcutrecht.nl **Introduction** Meta-analyses show postive effects of telemedicine in heart failure (HF) management on hospitalisation, mortality and costs. However, these effects are heterogeneous due to variation in the included HF population, the telemedicine components and the quality of the comparator usual care. Still, telemedicine is gaining acceptance in HF management. The current nationwide study aims to identify (1) in which subgroup(s) of patients with HF telemedicine is (cost-)effective and (2) which components of telemedicine are most (cost-) effective.

Methods and analysis The RELEASE-HF ('REsponsible roLI-out of E-heAlth through Systematic Evaluation - Heart Failure') study is a multicentre, observational, registrybased cohort study that plans to enrol 6480 patients with HF using data from the HF registry facilitated by the Netherlands Heart Registration, Collected data include patient characteristics, treatment information and clinical outcomes, and are measured at HF diagnosis and at 6 and 12 months afterwards. The components of telemedicine are described at the hospital level based on closedended interviews with clinicians and at the patient level based on additional data extracted from electronic health records and telemedicine-generated data. The costs of telemedicine are calculated using registration data and interviews with clinicians and finance department staff. To overcome missing data, additional national databases will be linked to the HF registry if feasible. Heterogeneity of the effects of offering telemedicine compared with not offering on days alive without unplanned hospitalisations in 1 year is assessed across predefined patient characteristics using exploratory stratified analyses. The effects of telemedicine components are assessed by fitting separate models for component contrasts.

**Ethics and dissemination** The study has been approved by the Medical Ethics Committee 2021 of the University Medical Center Utrecht (the Netherlands). Results will be published in peer-reviewed journals and presented at (inter)national conferences. Effective telemedicine scenarios will be proposed among hospitals throughout the country and abroad, if applicable and feasible. **Trial registration number** NCT05654961.

# STRENGTHS AND LIMITATIONS OF THIS STUDY

- ⇒ A strength of this study is the use of nationwide routine clinical care data linked to national registry databases to capture current data on telemedicine use, the characteristics of patients with heart failure, treatments and clinically relevant outcomes with a 1-year follow-up.
- ⇒ Another strength is that data from the heart failure registry in the Netherlands and a separate data collection on telemedicine features using additional questionnaires allow consideration of heterogeneous treatment effects across the heart failure population and telemedicine components.
- ⇒ A limitation is that most data on telemedicine characteristics will be collected at the hospital level, rather than at the individual patient level.
- ⇒ Another limitation is that the cost-effectivity analyses are specific to the Dutch healthcare system, which may hamper generalisability of findings to other settings or countries.
- ⇒ A final limitation is that selection bias can occur when healthcare providers do not include all patients in the outpatient clinic in the heart failure registry because the registry is not incorporated in care pathways in electronic health record systems.

# INTRODUCTION

Heart failure (HF) poses a major socioeconomic and patient burden, and healthcare systems are seeking innovative health models to support care. Optimised guidelinedirected medical therapy, self-care (ie, healthy diet, medication adherence, exercise) and adequate monitoring of vital signs and symptoms may all help reduce HF-related morbidity.<sup>1-3</sup> Health models therefore use telemedicine as a tool to support patients in optimising HF management, self-care support and symptom monitoring to improve care and prevent (re)hospitalisation.<sup>2–4</sup>

#### **Open access**

'Telemedicine' is a heterogeneous intervention that includes a wide range of digital technologies (smartphones, mobile wireless devices/sensors, video connections, implantable devices, etc) exchanging digital health information between patients and clinicians to support and optimise the care process remotely.<sup>56</sup>

Many meta-analyses have evaluated the (cost-)effectiveness of telemedicine in patients with HF.<sup>7-19</sup> Overall, these meta-analyses point towards a positive effect of telemedicine on hospital admission, length of hospital stay, mortality and costs.<sup>2</sup> <sup>7-19</sup> However, the effects are heterogeneous across subgroups<sup>20-24</sup> and vary with telemedicine components, such as type of monitored functions, number of alerts and risk of alert fatigue, contact with healthcare professional, type of device, and different quality of usual care.<sup>7 14 15 19 25</sup> This can lead to problems in comparability of studies. Understanding of the cost-effectiveness of telemedicine is fragmented because studies do not evaluate the same costs, with the focus shifting between the purchase costs of telemedicine, personnel costs and variation in the costs of telemedicine components.<sup>4 12 16</sup>

As a result, HF guidelines lack specific recommendations on *how, when* and in *whom* telemedicine should be provided. Despite the lack of solid evidence and advice, payers (eg, procurement officers, insurance companies) and patient organisations are advocating to accelerate the implementation of telemedicine for patients with HF in outpatient clinics.<sup>26</sup> Consequently, telemedicine is implemented in different formats with varying objectives, intervention components and implementation strategies. To reveal the real potential of telemedicine for patients with HF and its implementation in everyday practice, clarity on *how, when* and in *whom* and which telemedicine components are (cost-)effective is essential.

Here, we present the protocol for the RELEASE-HF ('REsponsible roLl-out of E-heAlth through Systematic Evaluation - Heart Failure') study. In this study, we focus on both patient-related uncertainties in telemedicine use and telemedicine intervention-related uncertainties from a clinical as well as an economic perspective. Our specific study objectives are to examine (1) which patient characteristics are related to an increase in the number of days spent alive without unplanned hospitalisations within 1 year when telemedicine is part of HF care compared with regular HF care; (2) which components of telemedicine as part of HF care lead to an increased number of days alive without unplanned hospitalisations within 1 year; (3) which characteristics of patients with HF are related to cost-effectiveness when telemedicine is part of HF care compared with regular HF care; and (4) which components of telemedicine as part of HF care are cost-effective.

# METHODS AND ANALYSIS

## Study design

RELEASE-HF is a nationwide, observational, registrybased cohort study across multiple hospitals in the Netherlands.<sup>27</sup> The study collects routine data longitudinally. We record the health status of and cardiac interventions in patients with HF and simultaneously observe the natural (de)implementation of telemedicine. RELEASE-HF is linked to the Heart4Data consortium which started in 2022 to create a national and sustainable infrastructure for cardiovascular registry-based research in the Netherlands.<sup>28</sup> This infrastructure will develop a framework for the governance, ethical, legal, financial, information technology and methodological factors necessary for registry-based research.

# **Progress and time plan**

RELEASE-HF started in June 2021 and will last 4 years (figure 1). This study includes a collaboration with at least 29 hospitals that signed a letter of commitment. Additional hospitals may enter the study later if they can complete a 12-month follow-up per included patient through the HF registry.

#### **Data sources**

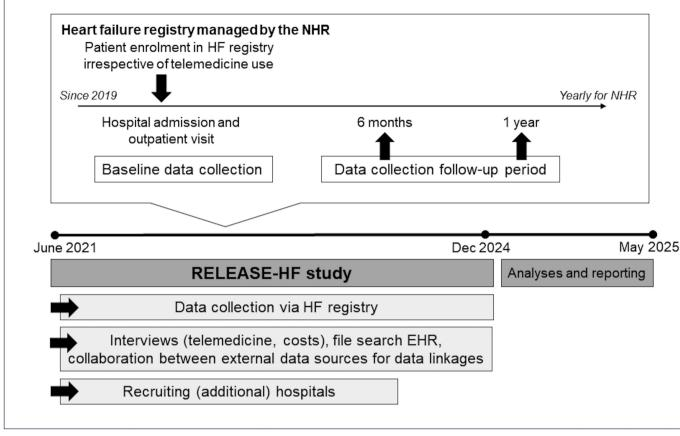
RELEASE-HF will combine various sources of data: the Netherlands Heart Registration (NHR) HF registry, other national databases, interviews, electronic health records (EHR) and telemedicine-generated data (figure 2). A detailed description of each data source is provided in the following:

#### HF registry

The HF registry is an ongoing quality registry in the Netherlands facilitated by the NHR, a non-profit organisation that aims to contribute to quality improvement and safety in cardiac care.<sup>29 30</sup> The HF registry serves as an ongoing learning healthcare system through benchmarking and quality control. Since 2019, it has been introduced as a voluntary, nationwide HF registration. Patient data are collected non-consecutively, and for the registry no informed consent is asked. Data of included patients are collected at three timepoints: at baseline, 6 months and 12 months from the time since diagnosis. The HF registry includes variables on three levels defined in a data dictionary: patient characteristics, treatment characteristics and clinically relevant outcomes. The data dictionary is a dynamic document (ie, the included variables and definitions may change over time) because it is based on current HF guidelines and compiled by a committee consisting of delegated cardiologists from Dutch hospitals. A detailed up-to-date data dictionary with an overview of the variables collected within the HF registry is always published on the NHR website. Online supplemental material 1 provides an overview of the data dictionary of the HF registry, September 2022 version; the content is subject to change.<sup>3</sup>

## National registries and databases

If legally and technically feasible, we plan to link the HF registry data, specific to RELEASE-HF, to external data sources to (1) complement missing variables, (2) enrich and validate the HF registry, and (3) reduce registration burden for healthcare professionals/data managers. The



**Figure 1** Overview of the time plan for the RELEASE-HF study. EHR, electronic health record; HF, heart failure; NHR, Netherlands Heart Registration; RELEASE-HF, REsponsible roLl-out of E-heAlth through Systematic Evaluation – Heart Failure.

external data sources considered are Statistics Netherlands (CBS), the national health insurance database (VEKTIS), the national registry for hospital care (Dutch Hospital Data) and the national database for drug utilisation and drug safety (PHARMO). The variables of interest are visits to the outpatient clinic, to the emergency room and to the general practitioner related to HF, admission days at an intensive care unit, and treatment characteristics specific to HF (ie, medication as class of diuretics).

# Interviews on the use of telemedicine

Separate data collection will be performed using semistructured interviews among clinicians and finance department staff on the features and costs of telemedicine at the hospital level. Online supplemental material 2 provides the interview guide.

# EHR and telemedicine-generated data

File search in the EHR of patients and telemedicinegenerated data will be used to identify telemedicine components at the patient level.

# **Study population**

The HF registry comprises patients admitted to a Dutch hospital or to an outpatient clinic for HF irrespective of telemedicine use (figure 1). All patients who meet the diagnostic criteria for HF and its phenotype, according to the European Society of Cardiology (ESC) 2021 guidelines on HF, are included.<sup>1</sup> If a patient has been diagnosed with HF in a setting other than the one where the patient currently presents (primary, secondary or tertiary care), the patient will also be included.<sup>31</sup> Current HF registry is not yet incorporated and implemented in care pathways in EHR systems; therefore, selected patients fulfilling the NHR criteria are included in the HF registry and not on a consecutive basis or full coverage of all patients at the outpatient HF clinic. This may lead to selection bias. To prevent this selection bias, a researcher of RELEASE-HF is alerting healthcare professionals regularly to include all patients with HF in the HF registry, regardless of their telemedicine use, treatment and disease severity. Additionally, national working groups are progressing to fully incorporate the HF registry into the EHR.

# **Outcome measures**

# Primary outcome

The number of days alive without unplanned hospitalisation within 1 year of follow-up is derived from the number of unplanned hospital days as collected in the HF registry (table 1).

# Secondary outcomes

The secondary outcomes are all-cause mortality, functional status, health status, health-related quality of life

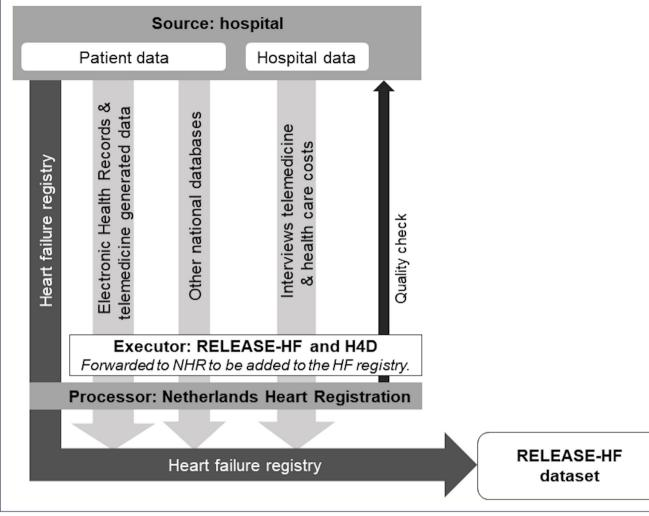


Figure 2 Data sources and flow to set up the final RELEASE-HF data set. H4D, Heart4Data consortium; HF, heart failure; NHR, Netherlands Heart Registration; RELEASE-HF, REsponsible roLl-out of E-heAlth through Systematic Evaluation – Heart Failure.

(hrQoL), healthcare utilisation within 1 year of follow-up and costs of care (table 1).

# **Exposure measurement**

Exposure to telemedicine is measured in the HF registry at 6months and 12 months of follow-up as non-use of telemedicine, telephone only, non-invasive telemedicine, implantable cardioverter defibrillator-based telemedicine or invasive telemedicine (table 1). Telemedicine output can be different from the closed-ended interviews that correspond to all outpatient clinic contacts in general. The components of the telemedicine intervention will be assessed at the hospital level at one time during the follow-up period. Table 2 provides an overview and operationalisation of the main components of the telemedicine intervention that have been described in existing literature or at the local (eg, hospital) level.<sup>7 32–34</sup> The components will be validated and possibly further refined based on the interviews. Figure 3 illustrates the flow of data collected at the hospital level and at the patient level.

# Additional variables

Additional information includes age at HF diagnosis, sex, social economic status (SES), body mass index (BMI), New York Heart Association (NYHA) classification, left ventricular ejection fraction (LVEF), aetiology of HF, systolic and diastolic blood pressure, and heart rhythm and rate. The comorbidities are chronic respiratory disorders, obstructive sleep apnoea syndrome (OSAS), stroke, extra cardiac arterial vascular pathology, diabetes mellitus (DM), hypertension, anaemia, chronic kidney disease (CKD), malignancy, heart rhythm disorders, depression and thyroid disease. An overview of these variables can be found in online supplemental material 1 and published in detail at the NHR website.<sup>31</sup> Table 3 provides an overview and operationalisation of variables derived from this HF registry.

# Data collection and quality control

Data of the HF registry will be remotely monitored for major outliers and missing variables using the NHR; these processes have been described elsewhere.<sup>30 35</sup> The NHR

Table 1         Operationalisation of exposure variable and study outcomes					
Variable	Source	Time of collection	Operationalisation		
Exposure					
Telemedicine	HF registry, telemedicine-generated data	T0, T1*, T2	Whether a patient receives telemedicine. Five categories: (1) no telemonitoring†; (2) telemonitoring by telephone; (3) telemonitoring, non-invasive based on traditional parameters (eg, blood pressure, ECG); (4) telemonitoring using ICD based on HF parameters; and (5) telemonitoring, invasive using sensors in the bloodstream or heart.		
Primary outcome					
Number of days spent alive without unplanned hospitalisations within 1 year of follow-up	HF registry	T1*, T2	Number of days directly related to unplanned cardiac hospital admission due to HF. Number of admission days will be summed up over a period between follow-up moments and subtracted from 365 days.		
Secondary outcomes					
Costs	Derived from HF registry, external data source, EHR, interviews	T0, T1*, T2	Costs estimated from patient, disease and treatment characteristics. Information taken into account includes medication use, whether the patient underwent cardiac interventions (eg, pacemaker implantation, percutaneous coronary intervention), use of telemedicine, hospital admission days, visits to the outpatient clinic, visits to the emergency room, admission days at an intensive care unit and visits to the GP related to HF.		
All-cause mortality	HF registry, external data source	T1*, T2	Mortality status, determined after verification at the Personal Records Database (in Dutch: Basisregistratie Personen). Mortality is independent of HF (all-cause).		
Functional status	HF registry	T0, T1*, T2	NYHA classification: a functional classification of patients based on severity of symptoms and physical activity, with specific attention to fatigue, palpitation and dyspnoea. Scores are linked to one of four NYHA classes: class I: no limitation; class II: slight limitation; class III: marked limitation; and class IV: unable to carry on any physical activity without discomfort. <sup>1</sup>		
Health status	HF registry	T0, T1*, T2	SF-36 or SF-12 questionnaire (subset of SF-36) <sup>54</sup> : a validated patient-reported survey of patient health. Both questionnaires consist of eight sections with scores: vitality, physical functioning, bodily pain, general health perceptions, physical role functioning, emotional role functioning, social role functioning and mental health. Each score is transformed into a scale of 0–100 on the assumption that each question carries equal weight. The lower the score, the more disability.		
Health-related quality of life	HF registry	T0, T1*, T2	SF-36 or SF-12 questionnaire. QALY will be calculated based on the SF-6D, a model in which a single, preference-based score can be directly calculated for the SF-36 and SF-12. <sup>55</sup> Scores range from 0.0 (worst health state) to 1.0 (best health state).		
Healthcare utilisation	External data source, EHR	T1, T2	Healthcare utilisation based on (1) the number of outpatient visits, plus (2) the number of visits to the general practice related to HF.		

\*The HF registry collects data standard at baseline (T0), after 6 months (T1) and after 12 months (T2). The RELEASE-HF study conforms to the timeframes of the HF registry. Therefore, data will be collected at 6 months, although the outcome measurements are after 12 months. †The HF registry defines telemedicine as telemonitoring.

EHR, electronic health record; GP, general practitioner; HF, heart failure; ICD, implantable cardioverter defibrillator; NYHA, New York Heart Association; QALY, quality-adjusted life year; RELEASE-HF, REsponsible roLl-out of E-heAlth through Systematic Evaluation – Heart Failure; SF-12, 12-item short form health survey; SF-36, 36-item short form health survey; SF-6D, six-dimensional health state short form. Purpose of telemedicine

Considering telemedicine

Structured telephone

Involved healthcare

Use of telemedicine

Control centrum

Type of contact

Measurements

Notifications

Modifiable aspects

Connection with EHR

Education

Self-care

Protocol

**Educational topics** 

monitoring).

Table 2 Component

Supplier

support

Devices

workers

Applications

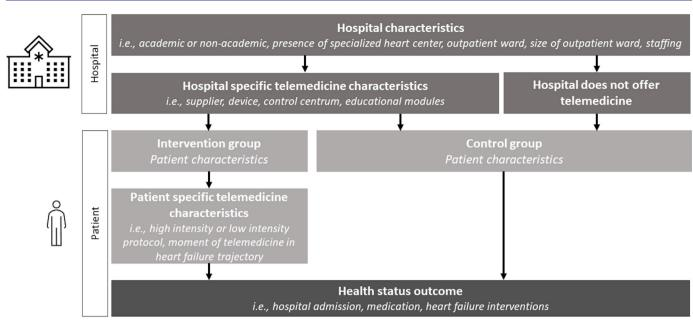
s collected in th	ne qualitative study
	Operationalisation (examples)
atients with	Sanacoach, Luscii, Motiva/Philips, lir personal environment in EHR.
emedicine el and/or	Monitoring, prevent exacerbation, rec workload, reduce costs, patient-cent care.
dicine in HF	After diagnosis, (re)hospitalisation, tit phase.

nent	Definition	Operationalisation (examples)
r	(External) supplier of telemedicine for patients with HF.	Sanacoach, Luscii, Motiva/Philips, linked in personal environment in EHR.
e of telemedicine	The intention/motives for which the telemedicine intervention is administered: patient level and/or hospital level.	Monitoring, prevent exacerbation, reduce workload, reduce costs, patient-centred care.
ering telemedicine	First time a clinician considered telemedicine in HF management.	After diagnosis, (re)hospitalisation, titration phase.
red telephone	Structured monitoring by telephone without using applications or devices specific to telemedicine and monitoring HF.	Present or not present.
tions	Technologies or platforms on which the patient could receive telemedicine.	Smartphone, tablet, laptop, television, smartwatch.
;	Accessory a patient could use to perform telemedicine.	Blood pressure device (with or without Bluetooth), weight scale (with or without Bluetooth), smartwatch.
d healthcare	Involved healthcare workers and their role in considering and executing telemedicine.	HF nurse, nurse specialist, cardiologist.
centrum	The presence or absence of a control centrum to check the submitted measurements and questions.	Present or not present.
elemedicine	When a patient could use telemedicine and have contact with clinicians.	24/7, office hours, during weekend, at night.
contact	The manner of contact between the clinician and the patient.	Direct or indirect (store-and-forward) contact with a clinician.
ements	Type of measurements: vital functions and HF-related complaints, used to detect deterioration of and/or to monitor HF.	Blood pressure, heart rate, weight, temperature, oxygen level, HF complaints such as swelling ankles, nocturia, shortness of breath, tiredness, loss of appetite, coughing/wheezing, dizziness.
tions	Messages from the telemedicine intervention. Notifications can be two-sided: from patient to clinician and vice versa.	Automatic or non-automatic generated messages; notifications present or not present.
ble aspects	The option to set up <i>thresholds</i> of monitored vital function, and the possibility to tailor these thresholds per patient, severity, type of HF or other aspects of the telemedicine intervention (eg, set up a tele-education environment).	Available or not available.
tion with EHR	Feature of telemedicine if the intervention is integrated with the EHR. This means that data entered by the patient through the telemedicine intervention are visible to the clinician in the EHR without using other applications.	Connected or not connected with EHR.
on	The presence or absence of an educational environment and the manner in which this is shaped.	Present or not present.
onal topics	The covered topics in the educational environment of telemedicine.	Nutrition, behaviour, exercise, medication.
e	The presence or absence of self-care modules and the actions taken by the patient based on a digital advice or measurement.	Available or not available.
ıl	Local (hospital) protocol which consists of definitions about how often a patient should use telemedicine/ monitor the vital signs and HF complaints, depending on the HF complaints or phase (ie, titration, stable monitoring)	Low-intensity protocol defined as measurement of vital signs <2 times per week. High-intensity protocol defined as measurement of vital signs ≥2 times per

EHR, electronic health record; HF, heart failure.

week.





**Figure 3** Figure depicting how telemedicine characteristics are collected at the hospital level and at the individual patient level. It clarifies the source of the collected clinical content used for the subgroup analyses rather than the type of data source.

uses a unique individual patient identifier (NHRpersonID) to deduplicate registrations of the same patient (at the same or different hospitals) in the HF registry.<sup>36</sup> During the RELEASE-HF study, researchers will perform an additional check on completed data and provide assistance to hospitals to reduce missing values, as well as assistance to reduce registration burden.

Telemedicine interviews, using an interview guide with closed-ended questions, will be performed by a RELEASE-HF investigator and conducted with clinicians (eg, cardiologist, HF nurse, nurse specialist, physician assistant). Interviews will be held during the 36-month period of data collection. All hospitals with telemedicine in HF care will be interviewed once, and the data will be checked with the hospitals once during the data collection period to be aware of changes in the components and status of telemedicine. For each hospital, the 6-monthly costs of telemedicine are determined via interviews and registration data (if at hand). The units will be linked to the unit cost guideline provided by the Dutch National Health Care Institute (Dutch: Zorginstituut Nederland).<sup>37</sup> These interviews will be performed by a health technology assessment (HTA) scientist and conducted with clinicians or finance department staff. All participants will provide informed consent.

Patient-level telemedicine data are collected by a clinician, data manager or researcher at the hospital where the patient is being treated because these individuals

Variable	tion of variables calculated from the included variables in the HF registry Operationalisation		
Social economic status	Score for socioeconomic status (including degree of education, wealth and employment history (WOA)) by zip code area according to the 2019 data from the Social Cultural Planning Agency; divided into quartiles or quintiles, where 1 is a low SES-WOA score.		
Body mass index	Derived from weight in kilogram and length in centimetres, calculated as weight/(length×length).		
CKD	Based on the cut-off values of eGFR calculated from serum creatinine level (collected by the HF registry). The HF registry calculates eGFR as the following: Male: $(175\times(creatinine level/88.4)^-1.154)\times(age Tn^-0.203)$ Female: $(175\times(creatinine level/88.4)^-1.154)\times(age Tn^-0.203)\times0.742$ CKD=eGFR $\geq 60 \text{ mL/min}/1.73 \text{ m}^2$ No CKD=eGFR $< 60 \text{ mL/min}/1.73 \text{ m}^2$		
Depression	Health-related QoL derived from the SF-12 or SF-36 questionnaire. Scoring: 0–100; the lower the score, the more disability; the higher the score, the less disability; that is, a score of 0 is equivalent to maximum disability and a score of 100 is equivalent to no disability.		

CKD, chronic kidney disease; eGFR, estimated glomerular filtration rate; HF, heart failure; QoL, quality of life; SES, social economic status; SF-12, 12-item short form health survey; SF-36, 36-item short form health survey; WOA, wealth, educational level and employment history (in Dutch: welvaart, opleidingsniveau, arbeidsverleden).

#### **Open access**

have access to the identification log of the HF registry. Collected data will include the start date of telemedicine use and the frequency at which measurements are sent to the treating hospital, with a high rate typically referred to as a high-intensity (or acute) protocol and a low rate as a low-intensity (or stable) protocol.

The Heart4Data consortium will establish opportunities for data linkage between the HF registry and other national registry databases, in collaboration with public partners (figure 2).<sup>28</sup> At the time of writing, a collaboration between these databases and the HF registry is not yet established for all external national databases.

#### **Statistical analysis**

#### **Clinical effectiveness**

Descriptives are presented for all variables of the HF registry and telemedicine components. We will present the number of days without unplanned hospitalisation for HF during 365 days after baseline, the average duration of unplanned HF-related hospital stays, the number of deaths and the time until death.

#### Preparation of the statistical model

As a first step, we describe how the overall effect of offering any type of telemedicine versus not offering telemedicine will be estimated. This analysis will subsequently be used for a comparison of telemedicine effects on days alive without unplanned HF-related hospitalisation during 1 year across subgroups.

The cohort is restricted to individuals with newly diagnosed HF, that is, at most 3 months prior to baseline. The exposure contrast is defined as offering any type of telemedicine after first presentation with HF at the hospital outpatient clinic versus patients not offered telemedicine. The telemedicine status for the entire follow-up is defined by 6 months after baseline measurement of telemedicine, used as an observational analogue of an 'intention to treat' analysis in which the stopping of telemedicine is disregarded.

Because telemedicine administration is dependent on patient characteristics, confounding by indication will be accounted for. Based on clinical consensus, the following patient-level confounding variables measured at baseline will be adjusted for: age, sex, SES, BMI, NYHA, LVEF, aetiology of HF, systolic blood pressure, diastolic blood pressure, heart rhythm, heart rate, chronic respiratory disorders, OSAS, stroke, extra cardiac arterial vascular pathology, DM, hypertension, anaemia, CKD, malignancy, heart rhythm disorders, depression and thyroid disease (see table 3 and online supplemental material 1).

The primary outcome model is a linear mixed model with a random intercept for the participating centre and is specified as follows. The outcome is measured in days, and because the final measurement may be less or more than 365 days after baseline, we rescale the number of days of unplanned hospitalisation to the number of days under follow-up to 365 days. The outcome is computed by subtracting the days of unplanned hospitalisation or death from 365. The earlier described confounding variables are added to the primary outcome model to adjust for confounding. Continuous covariates are modelled using splines. Multicollinearity between confounding variables and the telemedicine status is evaluated. The coefficient for telemedicine in the primary outcome model represents the average treatment effect of offering any telemedicine within 3months after HF diagnosis compared with not offering telemedicine on days with unplanned HF-related hospitalisation during a year in the population of patients with newly diagnosed HF. Robust SEs are estimated to compute CIs.

For the secondary outcome functional status, a similar approach is taken to estimate the average treatment effect of offering any telemedicine within 3 months after HF diagnosis compared with not offering telemedicine on functional status after 1 year in the population of patients with newly diagnosed HF. For this analysis, the outcome model is a multinomial regression model, and baseline functional status is added as a covariate. The risk difference relative to the reference outcome category is assessed using the predicted outcomes of the primary outcome model offering of telemedicine versus not offering, to obtain the marginal risk difference.<sup>38–40</sup> Similarly, for the secondary outcomes health status and hrQoL, the outcome model is a probit regression model, with baseline measurements added as a covariate. Healthcare utilisation will be assessed using a Poisson regression model, and all-cause mortality will be assessed using binary logistic regression.

We plan to perform the following additional analyses. First, we plan to perform the analysis with the start of follow-up defined at the T1 (after 6 months) measurement and the outcome of unplanned hospitalisation days during 6 months. This is because telemedicine status can be misclassified when it is started shortly after baseline but is not registered in the data. Second, we plan to perform a per-protocol analysis of telemedicine use if detailed information on starting and stopping of telemedicine is available through linkage. Finally, we plan to perform all analyses in the entire cohort, rather than the cohort restricted on HF diagnosis, to a maximum of 3 months prior to T0 (baseline).

# Research question 1: effectiveness of telemedicine in patient subgroups

Research question 1 investigates the effectiveness of telemedicine across subgroups of patients with HF. Patient-related subgroups were identified by a systematic literature review of randomised controlled trials (RCTs) of telemedicine: age, severity of HF (NYHA class at baseline), sex, SES, presence of depression, atrial fibrillation and type of HF (HF with preserved ejection fraction (HFpEF), HF with midrange ejection fraction (HFmrEF), HF with reduced ejection fraction (HFrEF)) (table 3).<sup>20-24</sup> <sup>41-49</sup> Stratified analyses of the primary outcome model are performed to estimate the above-defined average treatment effect in each of the

subgroups. Heterogeneity in telemedicine effect across age is assessed on a continuous scale, where an interaction between age and telemedicine status is added to the primary outcome model, and the expected number of days out of hospital across age ranges from 50 to 90 years is predicted from this model under telemedicine offered versus not offered.

In an additional analysis, heterogeneity across time since diagnosis is explored for the entire cohort, without restricting to patients with a maximum of 3 months since HF diagnosis at baseline (diagnosed  $\leq$ 3 months before baseline compared with >3 months before baseline).

The secondary outcomes functional status, health status and hrQoL are assessed using similar approaches but using multinomial, probit and probit regression model, respectively. Healthcare utilisation will be assessed using a Poisson regression model, and all-cause mortality will be assessed using binary logistic regression.

# Research question 2: effectiveness of different telemedicine components

Research question 2 investigates the effectiveness of the different forms of telemedicine intervention. We assess this question by performing three separate analyses in which intervention aspects are contrasted in the subset of participants that received telemedicine. The presence or absence of a telemedicine component is determined at a hospital level. The components of telemedicine that are contrasted are presence versus absence of a service centre, presence versus absence of an educational module, and high-intensity versus low-intensity protocol (table 2).

The population of interest is patients with newly diagnosed HF (maximum 3months prior to baseline) who received telemedicine. Offering of telemedicine is measured at 6 months after baseline.

In addition to the set of confounding variables at the patient level used in the analysis above, confounding variables at the hospital level are considered because indication for telemedicine is expected to differ across hospitals. Confounding variables include academic or non-academic hospital, presence of a specialised heart centre, presence of an outpatient ward, size of outpatient ward (number of patients/year), staffing of the HF outpatient clinic and full-time equivalent of outpatient-ward staff.

For each of the three contrasts, the primary outcome model is fitted to estimate the average treatment effect of a component relative to the corresponding reference component on days of unplanned hospitalisation during 1 year in the population of patients with newly diagnosed HF that initiated telemedicine.

The secondary outcomes functional status, health status and hrQoL are assessed using similar approaches but using multinomial, probit and probit regression model, respectively. Healthcare utilisation and all-cause mortality will be assessed using Poisson regression model and binary logistic regression, respectively.

# Cost-effectiveness

Costs will be estimated by computing the average costs (using cost guideline provided by the National Health Care Institute) per individual based on the information collected by the NHR and in the interviews with hospitals. Since 2023, Dutch hospitals can claim costs of telemedicine using the National Health Care Institute's Diagnosis Treatment Combination (DBC). This DBC can be used to estimate the average costs.<sup>37</sup> A 95% credible interval (CE) will be computed using the percentiles of a Monte Carlo bootstrap analysis with 5000 resamplings. This average cost represents a sum of the costs of telemedicine use, inpatient days, days at intensive care unit, HF-related hospital procedures and outpatient visits. In a secondary analysis, we will re-estimate the average costs and 95% CE using data enriched with VEKTIS data (if linking is available), meaning that the costs of visits to the general practitioner, pharmacy and care at home are also taken into account.

Linkage with CBS may be incomplete for several participants because of missing values or incomplete data sets (eg, twins, different available time windows between registries of collected data). If the number of non-linked participants is below 10%, we will perform multiple imputation; if it is above 10%, we will perform HTA analysis on the complete subset.

Utility values will be estimated using the average hrQoL score collected in the HF registry and, if needed, from the literature. The difference in average QoL score between the group that uses telemedicine versus the group that does not represents the difference in disutility between the groups under the assumption that the collected hrQoL is a good representation of the utility of the particular health state that individuals were in.

Quality-adjusted life years (QALYs) are estimated by multiplying the observed number of follow-up years by the corresponding hrQoL score. Subsequently, the incremental cost-effectiveness ratio (ICER) is computed by taking the ratio between the difference of the costs of the average patient in the telemedicine group and those not in the telemedicine group, and the difference in QALY of both groups, thereby providing the cost per additional QALY gained. The 95% CEs are obtained using the Monte Carlo percentile methods described above. Both deterministic and probabilistic sensitivity analyses will be performed to completely outline uncertainty on individual and combined parameters in the model.

In addition, willingness-to-pay curves will be drawn to highlight the impact of different thresholds on costeffectiveness outcomes.

# Research question 3: cost-effectiveness of telemedicine in patient subgroups

For research question 3, costs, utility, QALYs, ICER and willingness-to-pay curves will be computed to estimate the difference in cost-effectiveness between users and non-users of telemedicine in general. Subsequently, the analyses will be repeated to estimate cost-effectiveness in subgroups, similar to the groups defined for research question 2 in the clinical effectiveness analysis.

# Research question 4: cost-effectiveness of different telemedicine components

For research question 4, costs, utility, QALYs, ICER and willingness-to-pay curves will be computed to estimate the difference in cost-effectiveness between components of telemedicine, similar to the comparisons defined for research question 3 in the clinical effectiveness analysis.

#### Sample size calculation

The primary focus in RELEASE-HF is on the clinical effectiveness of telemedicine in HF management. Hence, the sample size calculation is based on parameters relevant to this analysis. The sample size calculation was conducted in three steps: (1) computing the required sample size for the main effect of telemedicine on the primary outcome, (2) taking into account that subgroup effects are of primary interest and (3) anticipating the accrual rate.

For the first part, we assumed a mean increase in the number of days spent alive without unplanned hospitalisation of 6.4 (SD 21.1) days based on the findings of the TIM-HF2 study.<sup>44</sup> This corresponds to a required sample size of 432 patients in total, based on a type I error probability of 5%, a type II error probability of 20% and accounting for 20% dropout.

Such a sample size would allow for an overall estimate of the difference between telemedicine and no telemedicine in days spent alive without unplanned hospitalisation in the overall patient population; however, our interest is in heterogeneous intervention effects. Hence, for the second part, the sample size was inflated to estimate subgroup effects.<sup>50 51</sup> To detect interaction effects that are 50%–60% of the size of the overall effect (ie, increase of more than 3.2–3.8 days spent outside the hospital due to the interaction given the main effect) with a power of 80%, the required sample size is inflated by a factor of  $12.^{50}$  This results in a required sample size of 5184 individuals.

Finally, from the HF registry pilot study (CHECK-HF), we know that, in view of the estimated average number of patients per hospital, the average proportion of included outpatient clinic patients with HF was above 80%.<sup>52</sup> Taking this accrual rate into account, we would require the inclusion of 6480 patients with HF.

#### Patient and public involvement

Patient and public organisations were involved during grant application. Public organisations were involved in recruiting hospitals, and in legal support and advice. Healthcare professionals' involvement in the study includes participating in an interview about telemedicine and motives about telemedicine choice and use. Patients with HF and patient organisations will be involved in formulating and prioritising relevant research questions which are in line with the need of the patient and the aim of the RELEASE-HF study. The results will be disseminated with involvement of patient and public organisations.

## ETHICS AND DISSEMINATION Management and storage of data

RELEASE-HF is an observational, retrospective multicentre cohort study of prospectively collected data registered within the NHR. A waiver for informed consent for analysis of data from the NHR data registry was obtained. Data collection and registration is performed by the participating centres in a secured online environment. Detailed information on the process of data acquisition, completeness, data quality and analysis of the NHR has been published previously.<sup>30</sup> To obtain reliable data, the NHR has an advanced, certified data quality control system in place to ensure completeness and quality of data.<sup>35</sup>

Participants of the interview study will sign informed consent. Data will be stored in the secured environment at the University Medical Center (UMC) Utrecht, the Netherlands. Data will be pseudonymised at the participant and setting level. A secured identification log will be used, only accessible to the main RELEASE-HF researcher. Because the interview data will be linked to the HF registry, pseudonymised data will also be stored at the Medical Informatics Department of University Medical Centers Amsterdam (the Netherlands).

Storage of linked data sets (HF registry with other national databases) will be part of the infrastructure established by the Heart4Data consortium.<sup>28</sup> The RELEASE-HF study will follow these principles.

The Medical Ethics Committee of UMC Utrecht (the Netherlands) reviewed the study protocol and confirmed that the study does not fall under the scope of the Medical Research Involving Human Subjects Act. RELEASE-HF complies with the rules of the General Data Protection Regulation.

#### Dissemination

The results will be published in peer-reviewed journals and presented at (inter)national conferences as deemed relevant for HF and telemedicine. The HF registry data underlying this article were provided by the NHR with the permission of the participating hospitals. Data are available on reasonable request to the corresponding author and with permission of the NHR. The hospital-specific telemedicine characteristics, which are added to the HF registry data, will also only be available on reasonable request to the corresponding author and with permission of the participating hospitals.

#### DISCUSSION

The RELEASE-HF study is a large-scale, observational study used to better understand heterogeneity in clinical effectiveness between patients using telemedicine. To our knowledge, this is the first study using routine clinical care data. The current design has been chosen because telemedicine is already implemented in various ways in healthcare settings in the Netherlands. Therefore, conducting an RCT does not fit the current care for patients with HF. Additionally, using a national registry instead of an RCT allows us to observe all patients with HF, reducing selection bias that would otherwise be introduced by an RCT. A Dutch registry study previously showed that routinely collected data lead to a representative sample.<sup>52</sup> However, we have to be aware of confounding bias introduced by physicians or nurses who decide which patients may use telemedicine. We cannot completely avoid this bias, although we perform extensive confounding correction and conduct interviews with these healthcare professionals, asking about their local guidelines so we understand the selection of patients in that hospital. Consequently, it has been argued that results from observational studies describe a patient outcome when using the intervention rather than assessing the response to the intervention.<sup>53</sup> Another limitation of registry-based studies is that the data to be collected are predetermined, which can lead to relevant missing variables. To overcome the missing data, such as telemedicine data at the patient level or outcome measures, we aim to link other data sources to enrich the RELEASE-HF data set.

#### Author affiliations

6

<sup>1</sup>General Practice and Nursing Science, Julius Center for Health Sciences and Primary Care, University Medical Center Utrecht, Utrecht, The Netherlands <sup>2</sup>Epidemiology and Health Economics, Julius Center for Health Sciences and Primary Care, University Medical Center Utrecht, Utrecht, The Netherlands <sup>3</sup>Netherlands Heart Registration, Utrecht, The Netherlands

<sup>4</sup>Department of Cardiology, Amphia Hospital, Breda, The Netherlands
<sup>5</sup>Dutch Network for Cardiovascular Research, WCN, Utrecht, The Netherlands
<sup>6</sup>Department of Cardiology, Erasmus Medical Center, Rotterdam, The Netherlands
<sup>7</sup>Department of Cardiology, Amsterdam University Medical Centers, Amsterdam, The Netherlands

<sup>8</sup>Health Data Research UK and Institute of Health Informatics, University College London, London, UK

<sup>9</sup>The Healthcare Innovation Center, Julius Center for Health Sciences and Primary Care, University Medical Center Utrecht, Utrecht, The Netherlands

Acknowledgements We would like to acknowledge all the study participants, cardiologists and nurses from all participating hospitals for setting up the RELEASE-HF study and the data collection in their hospitals.

**Collaborators** RELEASE-HF Investigators: C Jan Willem Borleffs, Dirk H van Dalen, Ayten Erol-Yilmaz, M Louis Handoko, Gerardus PJ van Hout, Jaco Houtgraaf, Wouter W Jansen Klomp, Stefan Koudstaal, Gerard CM Linssen, Manon G van der Meer, Marco C Post, Sandra Sanders-van Wijk, Eric Wierda, Stijn CW Wouters.

Contributors JvE contributed to protocol conception and design and to the development of statistical analyses, obtained ethics approval, and contributed to writing the protocol manuscript and critical revision of the protocol manuscript. KL contributed to protocol conception and design and to the development of statistical analyses, provided statistical and methodological support, and contributed to writing the statistical analyses paragraph and critical revision of the protocol manuscript. JBR contributed to protocol conception and design, obtaining funding, and development of statistical analyses, provided statistical and methodological support, and critically revised the manuscript. ES contributed to the development of statistical analyses, provided statistical and methodological support, and critically revised the manuscript. GWJF contributed to protocol conception and design, obtaining funding, and writing the economic evaluation paragraph, and critically revised the manuscript. LD contributed to protocol conception for data collection combined with the use of the HF registry data, and critically revised the manuscript. JS and JB are also local investigators and assisted with the data collection. TJ. JS. JB, FHR and RAdB contributed to protocol conception and design and obtaining funding, and critically revised the manuscript. FWA and JCAT contributed to protocol conception and design, secured funding for the project and critically revised the manuscript. All authors approved the final version of the manuscript. The RELEASE-HF investigators consist of all local investigators who are responsible for ethical board approval and data collection. They have all read, refined and approved the final version of the manuscript.

**Funding** This study is supported by the Netherlands Organization for Health Research and Development (ZonMw grant 852002141). Additional support has been received from the Dutch CardioVascular Alliance (DCVA). Hospitals receive €40 per included patient, paid by the RELEASE-HF study, with a complete 1-year follow-up (ie, data collected at three timepoints: at baseline, 6 months and 12 months from time since diagnosis). This funding is only related to hospitals participating in the RELEASE-HF study and will stop when the study is complete. The HF registry does not pay hospitals to participate in the registry.

**Competing interests** JB received an independent research grant from Abbott for ISS paid to institution, and has had speaker engagements or advisory boards for AstraZeneca, Abbott, Bayer, Boehringer, Daiichi Sankyo, Novartis and Vifor in the past 5 years. RAdB has received research grants and/or fees from AstraZeneca, Abbott, Boehringer Ingelheim, Cardior Pharmaceuticals, Ionis Pharmaceuticals, Novo Nordisk and Roche, and has had speaker engagements with Abbott, AstraZeneca, Bayer, Bristol Myers Squibb, Novartis and Roche. CJWB has received by the Dutch Heart Foundation (Dr E Dekker Senior Clinical Scientist Grant 2020T058) and CVON (2020B008 RECONNEXT). He received an investigator-initiated research grant from Vifor Pharma, an educational grant from Boehringer Ingelheim and Novartis, and speaker/consultancy fees from Abbott, AstraZeneca, Bayer, Boehringer Ingelheim, an educational grant for Pharma, all of which were not related to this study.

Patient and public involvement Patients and/or the public were involved in the design, or conduct, or reporting, or dissemination plans of this research. Refer to the Methods section for further details.

Patient consent for publication Not required.

Provenance and peer review Not commissioned; externally peer reviewed.

Supplemental material This content has been supplied by the author(s). It has not been vetted by BMJ Publishing Group Limited (BMJ) and may not have been peer-reviewed. Any opinions or recommendations discussed are solely those of the author(s) and are not endorsed by BMJ. BMJ disclaims all liability and responsibility arising from any reliance placed on the content. Where the content includes any translated material, BMJ does not warrant the accuracy and reliability of the translations (including but not limited to local regulations, clinical guidelines, terminology, drug names and drug dosages), and is not responsible for any error and/or omissions arising from translation and adaptation or otherwise.

**Open access** This is an open access article distributed in accordance with the Creative Commons Attribution 4.0 Unported (CC BY 4.0) license, which permits others to copy, redistribute, remix, transform and build upon this work for any purpose, provided the original work is properly cited, a link to the licence is given, and indication of whether changes were made. See: https://creativecommons.org/licenses/by/4.0/.

#### **ORCID iDs**

Jorna van Eijk http://orcid.org/0000-0003-1251-6736 Frans H Rutten http://orcid.org/0000-0002-5052-7332

#### REFERENCES

- McDonagh TA, Metra M, Adamo M, et al. ESC guidelines for the diagnosis and treatment of acute and chronic heart failure. Eur Heart J 2021;42:3599–726.
- 2 Anker SD, Koehler F, Abraham WT. Telemedicine and remote management of patients with heart failure. *Lancet* 2011;378:731–9.
- 3 Gensini GF, Alderighi C, Rasoini R, et al. Value of Telemonitoring and Telemedicine in heart failure management. Card Fail Rev 2017;3:116–21.
- 4 Rosen D, McCall JD, Primack BA. Telehealth protocol to prevent readmission among high-risk patients with congestive heart failure. *Am J Med* 2017;130:1326–30.
- 5 Ayuso P. REPORT on the eHealth action plan 2012-2020 innovative Healthcare for the 21st century. 2013.
- 6 Colucci M, Baldo V, Baldovin T, *et al.* 'A'matter of communication': a new classification to compare and evaluate Telehealth and Telemedicine interventions and understand their effectiveness as a communication process'. *Health Informatics J* 2019;25:446–60.

- 7 Ding H, Chen SH, Edwards I, *et al.* Effects of different Telemonitoring strategies on chronic heart failure care: systematic review and subgroup meta-analysis. *J Med Internet Res* 2020;22:e20032.
- 8 Hafkamp FJ, Tio RA, Otterspoor LC, et al. Optimal effectiveness of heart failure management - an umbrella review of meta-analyses examining the effectiveness of interventions to reduce (Re) Hospitalizations in heart failure. *Heart Fail Rev* 2022;27:1683–748.
- Inglis SC, Clark RA, Dierckx R, et al. Structured telephone support or non-invasive Telemonitoring for patients with heart failure. Cochrane Database Syst Rev 2015;2015:CD007228.
- 10 Kotb A, Cameron C, Hsieh S, et al. Comparative effectiveness of different forms of Telemedicine for individuals with heart failure (HF): a systematic review and network meta-analysis. *PLoS One* 2015;10:e0118681.
- 11 Kruse CS, Soma M, Pulluri D, et al. The effectiveness of Telemedicine in the management of chronic heart disease - a systematic review. JRSM Open 2017;8.
- 12 Lin M-H, Yuan W-L, Huang T-C, et al. Clinical effectiveness of Telemedicine for chronic heart failure: a systematic review and metaanalysis. J Investig Med 2017;65:899–911.
- 13 Pandor A, Thokala P, Gomersall T, *et al.* Home Telemonitoring or structured telephone support programmes after recent discharge in patients with heart failure: systematic review and economic evaluation. *Health Technol Assess* 2013;17:1–207,
- 14 Peters GM, Kooij L, Lenferink A, *et al.* The effect of Telehealth on hospital services use: systematic review and meta-analysis. *J Med Internet Res* 2021;23:e25195.
- 15 Yun JE, Park J-E, Park H-Y, *et al.* Comparative effectiveness of Telemonitoring versus usual care for heart failure: A systematic review and meta-analysis. *J Card Fail* 2018;24:19–28.
- 16 Driscoll A, Gao L, Watts JJ. Clinical effectiveness and costeffectiveness of ambulatory heart failure nurse-led services: an integrated review. *BMC Cardiovasc Disord* 2022;22.
- 17 Pekmezaris R, Tortez L, Williams M, *et al.* Home Telemonitoring in heart failure: a systematic review and meta-analysis. *Health Affairs* 2018;37:1983–9.
- 18 Brugts JJ, Radhoe SP, Clephas PRD, et al. Remote Haemodynamic monitoring of pulmonary artery pressures in patients with chronic heart failure (MONITOR-HF): a randomised clinical trial. Lancet 2023;401:2113–23.
- 19 Scholte NTB, Gürgöze MT, Aydin D, *et al.* Telemonitoring for heart failure: a meta-analysis. *Eur Heart J* 2023;44:2911–26.
- 20 Boyne JJJ, Vrijhoef HJM, Crijns HJGM, et al. Tailored Telemonitoring in patients with heart failure: results of a Multicentre randomized controlled trial. *Eur J Heart Fail* 2012;14:791–801.
- 21 Koehler F, Winkler S, Schieber M, *et al.* Telemedicine in heart failure: pre-specified and exploratory subgroup analyses from the TIM-HF trial. *Int J Cardiol* 2012;161:143–50.
- 22 Koehler J, Stengel A, Hofmann T, *et al.* Telemonitoring in patients with chronic heart failure and moderate depressed symptoms: results of the Telemedical Interventional monitoring in heart failure (TIM-HF) study. *Eur J Heart Fail* 2021;23:186–94.
- 23 Galinier M, Roubille F, Berdague P, et al. Telemonitoring versus standard care in heart failure: a randomised Multicentre trial. Eur J Heart Fail 2020;22:985–94.
- 24 Krzesiński P, Jankowska EA, Siebert J, et al. Effects of an outpatient intervention comprising nurse-led non-invasive assessments, Telemedicine support and remote Cardiologists' decisions in patients with heart failure (AMULET study): a randomised controlled trial. *Eur J Heart Fail* 2022;24:565–77.
- 25 Auener SL, Remers TEP, van Dulmen SA, *et al.* The effect of noninvasive Telemonitoring for chronic heart failure on health care utilization. *J Med Internet Res* 2021;23:e26744.
- 26 Asselbergs FW, Baars F, Boyne JJJ, et al. Samenwerkingsafspraken en Kwaliteitscriteria Bij Invoeren Telebegeleiding Bij Hartfalen in Nederland. 2016.
- 27 ClinicalTrials.gov. Responsible roLl-out of E-heAlth through systematic evaluation - heart failure study (RELEASE-HF) National library of medicine. 2022. Available: https://classic.clinicaltrials. gov/ct2/show/NCT05654961?term=RELEASE-HF&draw=2&rank=1 [Accessed 10 Jul 2023].
- 28 Heart4Data. Available: https://dcvalliance.nl/heart4data [Accessed 30 Jan 2023].
- 29 NHR Registratie. 2023. Available: https://nederlandsehartregistratie. nl/registratie/
- 30 Timmermans MJC, Houterman S, Daeter ED, et al. Using real-world data to monitor and improve quality of care in coronary artery disease: results from the Netherlands heart registration. Neth Heart J 2022;30:546–56.
- 31 NHR. *Handboek Nederlandse Hart Registratie* | *Hartfalen*22.1.3 ed. Nederlandse Hart Registratie, 2022.

- 32 Bashshur R, Shannon G, Krupinski E, et al. The Taxonomy of Telemedicine. *Telemed J E Health* 2011;17:484–94.
- 33 Edmunds M, Tuckson R, Lewis J, et al. n.d. An emergent research and policy framework for Telehealth. eGEMs;5:1.
- 34 Tulu B, Chatterjee S, Maheshwari M. Telemedicine Taxonomy: a classification tool. *Telemed J E Health* 2007;13:349–58.
- 35 Houterman S, van Dullemen A, Versteegh M, et al. Data quality and auditing within the Netherlands heart registration: using the PCI Registry as an example. Neth Heart J 2023;31:334–9.
- 36 NHR. Overzicht Berekende Velden NEDERLANDSE Hart Registratie. Available: https://nhr.nl/wp-content/uploads/2022/11/ NHR-Handboek-berekende-velden.pdf [Accessed 2 Mar 2023].
- 37 Nederland Z. Richtlijnen Voor Economische Evaluatie. 2023. Available: https://www.zorginstituutnederland.nl/over-ons/ werkwijzen-en-procedures/adviseren-over-en-verduidelijken-van-hetbasispakket-aan-zorg/beoordeling-van-geneesmiddelen/richtlijnenvoor-economische-evaluatie2023
- 38 Austin PC. Absolute risk reductions, relative risks, relative risk reductions, and numbers needed to treat can be obtained from a logistic regression model. J Clin Epidemiol 2010;63:2–6.
- 39 Greenland S. Model-based estimation of relative risks and other epidemiologic measures in studies of common outcomes and in case-control studies. *Am J Epidemiol* 2004;160:301–5.
- 40 Localio AR, Margolis DJ, Berlin JA. Relative risks and confidence intervals were easily computed indirectly from multivariable logistic regression. J Clin Epidemiol 2007;60:874–82.
- 41 Chaudhry SI, Mattera JA, Curtis JP, et al. Telemonitoring in patients with heart failure. N Engl J Med 2010;363:2301–9.
- 42 Cleland JGF, Louis AA, Rigby AS, et al. Noninvasive home Telemonitoring for patients with heart failure at high risk of recurrent admission and death: the Trans-European network-homecare management system (TEN-HMS) study. J Am Coll Cardiol 2005;45:1654–64.
- 43 Dendale P, De Keulenaer G, Troisfontaines P, et al. Effect of a Telemonitoring-facilitated collaboration between general practitioner and heart failure clinic on mortality and Rehospitalization rates in severe heart failure: the TEMA-HF 1 (Telemonitoring in the management of heart failure) study. Eur J Heart Fail 2012;14:333–40.
- 44 Koehler F, Koehler K, Deckwart O, et al. Efficacy of Telemedical Interventional management in patients with heart failure (TIM-Hf2): a randomised, controlled, parallel-group, unmasked trial. The Lancet 2018;392:1047–57.
- 45 Lyngå P, Persson H, Hägg-Martinell A, et al. Weight monitoring in patients with severe heart failure (WISH). A randomized controlled trial. *Eur J Heart Fail* 2012;14:438–44.
- 46 Ong MK, Romano PS, Edgington S, et al. Effectiveness of remote patient monitoring after discharge of hospitalized patients with heart failure: the better effectiveness after transition -- heart failure (BEAT-HF) randomized clinical trial. JAMA Intern Med 2016;176:310–8.
- 47 Piotrowicz E, Pencina MJ, Opolski G, et al. Effects of a 9-week hybrid comprehensive Telerehabilitation program on long-term outcomes in patients with heart failure: the Telerehabilitation in heart failure patients (TELEREH-HF) randomized clinical trial. JAMA Cardiol 2020;5:300–8.
- 48 Szalewska D, Główczyńska R, Piotrowicz R, et al. An Aetiologybased Subanalysis of the Telerehabilitation in heart failure patients (TELEREH-HF) trial. ESC Heart Fail 2021;8:1263–73.
- 49 Pekmezaris R, Nouryan CN, Schwartz R, et al. A randomized controlled trial comparing Telehealth self-management to standard outpatient management in Underserved black and Hispanic patients living with heart failure. *Telemed J E Health* 2019;25:917–25.
- 50 Brookes ST, Whitely E, Egger M, et al. Subgroup analyses in randomized trials: risks of subgroup-specific analyses; power and sample size for the interaction test. J Clin Epidemiol 2004;57:229–36.
- 51 Burke JF, Sussman JB, Kent DM, *et al*. Three simple rules to ensure reasonably credible subgroup analyses. *BMJ* 2015;351:h5651.
- 52 Brugts JJ, Linssen GCM, Hoes AW, et al. Real-world heart failure management in 10,910 patients with chronic heart failure in the Netherlands: design and rationale of the chronic heart failure ESC guideline-based cardiology practice quality project (CHECK-HF) Registry. Neth Heart J 2018;26:272–9.
- 53 Cleland JGF, Tavazzi L, Daubert J-C, et al. Cardiac Resynchronization therapy are modern myths preventing appropriate use. J Am Coll Cardiol 2009;53:608–11.
- 54 Aaronson NK, Muller M, Cohen PD, et al. Translation, validation, and Norming of the Dutch language version of the SF-36 health survey in community and chronic disease populations. J Clin Epidemiol 1998;51:1055–68.
- 55 Brazier JE, Roberts J. The estimation of a preference-based measure of health from the SF-12. *Med Care* 2004;42:851–9.