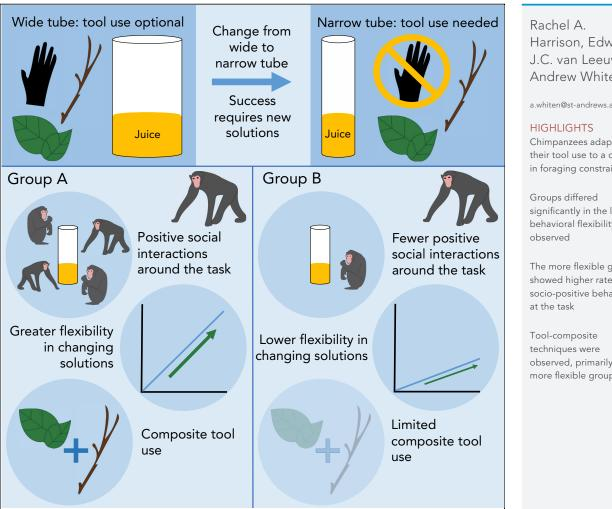
iScience

Article

Chimpanzees' behavioral flexibility, social tolerance, and use of tool-composites in a progressively challenging foraging problem



Harrison, Edwin J.C. van Leeuwen, Andrew Whiten

CellPress

a.whiten@st-andrews.ac.uk

Chimpanzees adapted their tool use to a change in foraging constraints

significantly in the level of behavioral flexibility

The more flexible group showed higher rates of socio-positive behaviors

observed, primarily in the more flexible group

Harrison et al., iScience 24, 102033 February 19, 2021 © 2021 The Author(s). https://doi.org/10.1016/ j.isci.2021.102033



iScience

Article

Chimpanzees' behavioral flexibility, social tolerance, and use of tool-composites in a progressively challenging foraging problem

Rachel A. Harrison,^{1,2} Edwin J.C. van Leeuwen,^{1,3,4} and Andrew Whiten^{1,5,*}

SUMMARY

Behavioral flexibility is a critical ability allowing animals to respond to changes in their environment. Previous studies have found evidence of inflexibility when captive chimpanzees are faced with changing task parameters. We provided two groups of sanctuary-housed chimpanzees with a foraging task in which solutions were restricted over time. Initially, juice could be retrieved from within a tube by hand or by using tool materials, but effective solutions were then restricted by narrowing the tube, necessitating the abandonment of previous solutions and adoption of new ones. Chimpanzees responded flexibly, but one group increased their use of effective techniques to a greater extent than the other. Tool-composite techniques emerged in both groups, but primarily in the more flexible group. The more flexible group also showed higher rates of socio-positive behaviors at the task. In conjunction, these findings support the hypothesis that social tolerance may facilitate the emergence and spread of novel behaviors.

INTRODUCTION

Behavioral flexibility is the ability to alter behavior following environmental feedback and to inhibit previously successful behaviors. It can allow organisms to adapt their behavior to suit changing or novel environments and supports problem solving (Griffin and Guez, 2014; Sol et al., 2002). It is, accordingly, a phenomenon of wide and general significance in understanding behavioral evolution. Behavioral flexibility has, however, with some justification been argued to be an ill-defined concept (Coppens et al., 2010; Audet and Lefebvre, 2017). Griffin and Guez (2014) suggested that behavioral flexibility is likely to encompass a range of abilities, including the ability to inhibit a previously rewarded behavior, to invent novel behavior, and to perform an existing behavior in a novel context. This analysis would suggest that behavioral flexibility may include capacities that are commonly described as innovation (defined as inventing novel behavior and performing existing behavior in a novel context by Kummer and Goodall, 1985) but in addition includes the ability to inhibit previously rewarded behavior.

Behavioral flexibility has been measured in a variety of ways, and different methods of assessing "behavioral flexibility" may in fact measure distinct cognitive capacities (reviewed by Audet and Lefebvre, 2017). One means of assessing a species' behavioral flexibility is through measuring the innovation rate (Sol et al., 2002; Nicolakakis et al., 2003; Sol and Lefebvre, 2000; Lefebvre et al., 1997, 2004) or the number of behavioral variants in a population (Wright et al., 2010) as proxy measures of flexibility. In experimental settings, reversal learning paradigms are frequently used, in which animals learn one association between stimuli, responses, and reward, and then in the test phase, reward contingencies are reversed (e.g., Manrique and Call, 2015). The speed at which an animal reverses its response preference in reversal learning experiments can accordingly be used as a measure of behavioral flexibility (Logan, 2016a), as can the freguency of errors during the test phase (Manrique and Call, 2015). However, some studies have found that reversal learning and innovation do not co-vary when tested under experimental conditions (Logan, 2016b; Griffin et al., 2013), suggesting that, although behavioral flexibility may facilitate innovation (Griffin and Guez, 2014), the relationship between the two may not be direct, and the findings of the latter suggest that the two abilities should be considered separately. Extractive foraging task paradigms, including multi-access boxes, are another approach that has been used to assess behavioral flexibility in non-humans (Auersperg et al., 2011; Lehner et al., 2011; Manrique et al., 2013; Richter et al., 2016; Davis et al., 2016;

¹Centre for Social Learning and Cognitive Evolution, and Scottish Primate Research Group, School of Psychology & Neuroscience, University of St Andrews, St Andrews KY16 9JP, UK

²Department of Ecology and Evolution, University of Lausanne, Lausanne 1015, Switzerland

³Behavioral Ecology and Ecophysiology Group, Department of Biology, University of Antwerp, Universiteitsplein 1, 2610 Wilrijk, Belgium

⁴Centre for Research and Conservation, Royal Zoological Society of Antwerp, K. Astridplein 26, B 2018 Antwerp, Belgium

⁵Lead contact

*Correspondence: a.whiten@st-andrews.ac.uk https://doi.org/10.1016/j.isci. 2021.102033







Harrison and Whiten, 2018). In these studies, animals can access food rewards by solving a physical problem, but once attained, this initial solution is rendered ineffective. Animals are thus challenged to find a novel solution, or modify the previously successful solution, in order to continue to retrieve rewards. Multi-access boxes require an animal to act on a new area of the apparatus, with a novel motor action (Auersperg et al., 2012), while some artificial foraging tasks may require the animal to modify a known behavior while acting upon the same part of the apparatus with similar motor actions (Lehner et al., 2011; Manrique et al., 2013; Harrison and Whiten, 2018). It is therefore possible that, within this category of extractive problem-solving tasks, different cognitive processes are being measured.

Such measures appear to call upon some of the abilities described by Griffin and Guez (2014) as components of behavioral flexibility, abandoning previously rewarded behaviors and applying novel behavior in response to novel conditions. Conceptually, there are clear similarities between this approach and classic reversal learning paradigms: once a rewarding behavior is attained, reward contingencies are altered such that previously rewarded behavior must be inhibited and novel behavior is displayed in order to attain a reward. However, Audet and Lefebvre (2017) argue that the direct relationship between cue and reward in a reversal task and the sudden and repeated changes in a cue's predictive value that characterize reversal and set-shifting tasks are not reflected in extractive foraging tasks in captivity or problem solving in the wild. Therefore, despite the surface-level conceptual similarity between these approaches to measuring behavioral flexibility, it remains possible that these tasks are measuring different processes.

Behavioral flexibility is thought to be key in supporting the evolution of cumulative culture, which underlies the unique complexity that human culture attains (Tomasello et al., 1993; Boyd and Richerson, 2005; Tennie et al., 2009; Dean et al., 2014). Cumulative culture is the process whereby individuals modify their socially learned behaviors, and these modifications to the behavior are retained in the population, in a process sometimes referred to as "ratcheting," because modifications are retained with minimal loss or backward slippage (Tomasello, 1994; Tennie et al., 2009). Cumulative culture is distinct from mere cultural change, and from the accumulation of novel behaviors in a population's behavioral repertoire, in that it describes a process of repeated modification and transmission of traits, with these cultural traits increasing in their complexity, efficiency, or adaptiveness (Dean et al., 2014; Mesoudi and Thornton, 2018). This cumulative process allows the development, over time and transmission episodes, of behaviors and technologies more complex than any one individual could invent within their lifetime. In a cumulative process, modified and improved behaviors replace previous versions that are already present in a population's repertoire, and therefore, cumulative culture necessitates behavioral flexibility both in the process of innovative modification by some individuals and in the acquisition by others of these behaviors. Innovating entirely novel behaviors "from scratch" alone is not sufficient to support cumulative culture, which instead requires an ability to modify known behaviors (Charbonneau, 2015). Experimental research in humans has investigated the underlying processes that may facilitate cumulative culture, such as high-fidelity social learning (Caldwell and Millen, 2009; Derex et al., 2013), innovation (McGuigan et al., 2017; Miu et al., 2018, 2020), language (Morgan et al., 2015), and prosociality (Dean et al., 2012). Experimental, ethnographic, and archaeological studies highlight a potential role of demographic factors such as population size (Powell et al., 2009; Kline and Boyd, 2010; Derex et al., 2013) and connectivity (Hill et al., 2014; Derex and Boyd, 2016).

Evidence for cumulative culture in non-human animals, however, is extremely limited (Dean et al., 2014), although potential examples of cumulation have been put forward in chimpanzees (Boesch, 2003; Boesch et al., 2020), New Caledonian crows (Hunt and Gray, 2003), and Japanese macaques (Schofield et al., 2018). Behavioral flexibility, along with other components such as innovation (Bandini and Harrison, 2020) and high-fidelity social learning (Whiten, 2017; Boesch et al., 2020), should be considered and investigated as potentially limiting factors for cumulative culture in non-humans. When considering behavioral flexibility in the context of cumulative culture, the use of artificial extractive foraging tasks to assess an animal's ability to inhibit previously learned solutions and modify known behaviors seems a relevant and useful measure, as it bears a close resemblance to many types of problems dealt with by culturally transmitted behaviors in the wild.

In a study using an artificial extractive foraging task paradigm, Manrique et al. (2013) provided all four nonhuman great ape species with a puzzle box from which a food reward could be retrieved. The required solution changed over time, such that individuals had to repeatedly innovate in order to solve the task, and

iScience Article



individuals were tested in isolation. All species, with the exception of orangutans (*Pongo abelii*) were able to solve all three stages of the task, setting aside obsolete techniques in order to do so. In other studies, individuals were given the opportunity to learn successful or more rewarding techniques socially (Yamamoto et al., 2013; Davis et al., 2016). For example, Davis et al. (2016) found that captive chimpanzees, trained to use a laborious method to solve an artificial foraging task, were able to switch to a more efficient method after observing a conspecific demonstrator. Using an artificial liquid-retrieval task in which solutions were restricted over time, Lehner et al. (2011) found that orangutans were capable of flexibly adjusting their behavior in response to task changes and, in addition, tool-composite techniques (the simultaneous use of two tools to achieve a single outcome, Shumaker et al., 2011) emerged, which the authors argue were cumulative combinations of previous techniques.

More generally, results have been mixed regarding chimpanzees' capacity for behavioral flexibility, with some studies finding that chimpanzees did not alter their behavior even when persistence with a known behavior resulted in no reward at all (for example, the "rattle specialists" in Hrubesch et al., 2009) or resulted in receiving a less valuable reward (Marshall-Pescini and Whiten, 2008). Others have found that chimpanzees are capable of altering their behavior to maximize rewards (e.g., van Leeuwen et al., 2013), although it has been suggested that this may only occur when their known solution becomes sufficiently inefficient relative to a novel solution (Davis et al., 2016), when the task in question is both simple and transparent enough to be causally understood (Jacobson and Hopper, 2019), or when their known solution is relatively simple and did not require significant investment to acquire (Davis et al., 2019).

The existing experimental evidence regarding behavioral flexibility in chimpanzees is thus quite divergent, likely due to differences in experimental paradigms, although we note observations indicating that individual chimpanzees can and do behave flexibly in certain ways in the wild (for example, an immigrant female chimpanzee was observed to adjust her choice of tools for nut cracking to match her new group, Luncz and Boesch, 2014). Further research is therefore required to shed light upon the situations in which chimpanzees may be able and motivated to abandon known techniques in favor of novel ones.

The current study investigated chimpanzees' capacity for behavioral flexibility when experimental conditions required behavioral alteration for the continued gaining of rewards. The use of such a changing, artificial foraging task to test for flexibility allows discussion of results in the context of the existing literature, much of which has used this approach (Hrubesch et al., 2009; Lehner et al., 2011; Manrique et al., 2013; Davis et al., 2016; Harrison and Whiten, 2018; Jacobson and Hopper, 2019). In the light of the work reviewed above, such studies may have significant implications for comparative research on cumulative culture. If chimpanzees are found to have the ability to behave flexibly under certain conditions, such conditions might also be those that can promote the emergence of cumulative technology.

Study aims

In the present study, we aimed to expand upon the findings of our previous study with zoo-housed chimpanzees (Harrison and Whiten, 2018) by providing the same liquid-retrieval task, inspired by that used by Lehner et al. (2011) with orangutans, to two groups of chimpanzees ("Group 3", N = 10, with N = 9 participating in the current study; "Group 4," N = 12) housed in the Chimfunshi Wildlife Orphanage (CWO), a sanctuary in Zambia. In this "dipping" task, individuals could retrieve juice from within a tube using either their hands or provided tool materials. After 10 h, the width of the tube was narrowed (swapping from an initial "Wide Tube" phase to a "Narrow Tube" phase, presented for a further 20 h). This restricted the solutions available and necessitated tool use to retrieve the juice. Conducting the study at the CWO offered the opportunity to include infants, juveniles, and subadults in the sample. As age has been reported as a factor affecting both the acquisition of tool-based foraging behavior (Matsuzawa, 1994, 2007; Biro et al., 2006, 2010) and cognitive flexibility in chimpanzees (Manrique and Call, 2015), we anticipated that this would increase the probability of greater levels of flexibility and innovation. In addition, the CWO offered the opportunity to test multiple groups housed in identical conditions, allowing us to conduct betweengroup comparisons and explore group-level factors, such as social tolerance, a factor previously shown to differ between the two groups we tested at the CWO (Cronin et al., 2014a), that might underlie performance on this type of artificial foraging task. Chimpanzees at the CWO had not participated in any other tool-use-based experimental task prior to the data collection period of this study. Group 4 had previously participated in a token-exchange study (van Leeuwen et al., 2013).





Behavioral flexibility

Chimpanzees were presented with the task in the social environment of their group, providing a naturalistic context in which they could obtain information about the task and potential solutions both by means of individual and social learning. This means that individuals were not limited to what they themselves could invent in terms of task solutions and could also observe solutions used by others. We believe this provides an ecologically valid measure of behavioral flexibility, as this has been defined in the past as the continued acquisition of new solutions through either innovation or social learning (Lehner et al., 2011). If chimpanzees are capable of responding flexibly to changes in task conditions (as shown by Manrique et al., 2013), we predicted the individuals in this study would increase their use of techniques that remained effective, and decrease their use of techniques that had been rendered ineffective, in the face of task restrictions. Alternatively, the continued use of ineffective techniques and no increase in the use of effective techniques by the chimpanzees in this study would lend further evidence to an argument that chimpanzees are generally relatively behaviorally inflexible. The task is cumulatively challenging in nature, in that some restrictions required not only a change in behavior from the chimpanzees but also the modification of known behaviors in order to continue to gain rewards.

Scaffolding toward an effective solution

Based upon their performance in the first two phases of the study (i.e., the Wide Tube phase followed by a Narrow Tube phase), we provided one group of chimpanzees with scaffolding (providing individuals with the physical artifacts of tool use to interact with, as chimpanzees are likely to experience in the wild) potentially facilitating a behavior (tool-composite use) previously observed in their group but performed infrequently by a very limited number of individuals. The scaffolding was provided only to one group (Group 3), as tool-composite use was already well established in the other group (Group 4) by the end of the Narrow Tube phase. Introducing scaffolding increased the (so far) limited number of experimental investigations into this subject. Although it has been suggested that scaffolding may be a significant route through which chimpanzees acquire tool use in the wild (Tennie et al., 2009; Fragaszy et al., 2013), studies to date have not found that it leads to the acquisition of novel behaviors (Gruber et al., 2011; Cardoso and Ottoni, 2016; Harrison and Whiten, 2018). The presence of social information in the current study (owing to some individuals infrequently performing the target behavior) was predicted to increase the probability of scaffolding proving effective, as it could be bolstered by social observation of an individual performing the behavior. Therefore, the scaffolding in the current study was expected to function in a manner more similar to the artifacts chimpanzees encounter in the wild, where such artifacts are only part of the social information an individual has access to when acquiring a new behavior (Fragaszy et al., 2013).

Social tolerance and behavior at the task

Providing the foraging task in a group context also allowed us to analyze the social behaviors and interactions exhibited by individuals at the task. Social behaviors at the task were measured in order to obtain an insight into the social tolerance of both groups, and the behaviors measured (aggression, displacement, co-action, concurrent action, peering, scrounging, and tool transfer; see Transparent methods for definitions) also had the potential to impact directly upon task performance by influencing the likelihood of social learning and innovation during the task. Social tolerance has been defined as the propensity to "be in proximity to conspecifics around valuable resources with little or no aggression" (Cronin and Sánchez, 2012, p.4). High social tolerance can facilitate the social learning of foraging behaviors, as it allows for proximity during foraging (permitting observation of behaviors), reduces the likelihood of antagonistic interactions (again, permitting uninterrupted observation of behaviors), and allows subordinate animals to retain any food acquired (Coussi-Korbel and Fragaszy, 1995; van Schaik, 2003). van Schaik (2003) argues that, as well as facilitating social learning, social tolerance may also promote innovation, with increased opportunities for uninterrupted object manipulation being provided. Previous research on the same groups of captive chimpanzees studied here (Cronin et al., 2014a; van Leeuwen et al., 2018) has found that the groups have differing patterns of sociality, with one group (Group 4) appearing more socially tolerant than the other (Group 3). These studies used social network analyses and experimental measures of co-feeding tolerance. Our study explores whether apparent differences in the groups' social tolerance influenced their social behaviors at and around an artificial foraging task, thus allowing us to assess whether, in proximity to this valuable resource, either group showed more aggressive or more tolerant behaviors. Social tolerance could conceivably impact the performance on the current task in a variety of ways. One possibility is that socially tolerant individuals possess cognitive characteristics that promote behavioral flexibility. Another possibility is that social tolerance promotes social learning as tolerance allows closer proximity to other







Figure 1. Experimental setup

(A) The "wide" tube attached to the mesh door in Group 4's enclosure and filled to around 7 cm with diluted juice. (B) The wider context in which the tube was located, with the tube (circled in yellow) attached to a mesh door forming part of the chimpanzees' indoor facility. (C) The experimenter's view of the task when fitted, facing out into the chimpanzees' enclosure. (D) The array of tool materials provided to the chimpanzees (from left, plain sticks, straw, leafy sticks, strips of cloth, and strips of paper).

foraging individuals, providing opportunities for observational learning (van Schaik, 2003), which in this task could aid individuals in acquiring new task solutions for use in the Narrow Tube phases. Lastly, social tolerance may lead to individuals gaining uninterrupted access to the task more easily by making displacement by others less likely, perhaps facilitating innovation (van Schaik, 2003) by allowing individuals to discover effective solutions in the Narrow Tube phases.

RESULTS

Behavioral flexibility in the use of Always Effective techniques

Chimpanzees in two sanctuary-housed groups (named Group 3 and Group 4, see Transparent methods for group composition) were presented with an artificial foraging task (see Figure 1) in which juice could be retrieved from a tube either by hand or using provisioned tool materials (the Wide tube phase, Figure 1A).

After 10 h of exposure, the tube was replaced with a narrower version, restricting the solutions available (narrow tube phase, presented for 20 h). Attempts made by individuals were coded as "Always Effective" or "Initially Effective" based upon their efficacy across the Wide and Narrow Tube phases, allowing analysis of whether chimpanzees altered their behavior to respond to the change in task parameters. Techniques involving the insertion of a hand into the tube were classified as Initially Effective, as while they worked in the first, Wide Tube, phase, insertion of the hand into the tube was made impossible by the width of the tube in the Narrow Tube phase. Techniques that did not involve insertion of a hand into the tube were classified as Always Effective, as they had the potential to be used successfully in both the Wide and Narrow Tube phases (see Tables 1 and 2). This designation does not assume such techniques necessarily to be efficient or to have particularly high success rates, as techniques classified as Always Effective could be challenging to perform in terms of manual skill (e.g. *stick push and retrieve* techniques) and thus have a relatively low success rate (although success would still be higher than the Initially Effective techniques could be time consuming to perform and therefore be relatively inefficient. Similarly, Initially Effective techniques could on rare occasion be used successfully in the Narrow Tube phases (for





Table 1. Techniques used successfully by Group 3 to solve the task

Talation	Development	Time to first occurrence from start of testing		First successfully performed
Technique	Description	(hh:mm:ss)	Efficacy	by: ID (sex, age)
Wide tube phase				
Cloth dip	Dip cloth into juice with hand	00:01:28	Initially Effective	Barbie (F, 20)
Cloth drop	Drop cloth from hand into tube and retrieve	00:01:38	Initially Effective	Barbie (F, 20)
Hand dip	Dip hand directly into juice	00:02:10	Initially Effective	ET (F, 20)
Cloth mouth drop	Drop cloth from mouth into tube then retrieve by hand	00:03:26	Initially Effective	Clement (M, 22)
Cloth retrieve	Cloth that has accrued in tube removed with hand	00:29:32	Initially Effective	Bruce (M, 5)
Fruit stone mouth drop	Drop fruit stone from mouth into juice then retrieve by hand	03:21:25	Initially Effective	Bruce (M, 5)
Sugarcane drop	Drop sugarcane from hand into tube and retrieve	05:54:53	Initially Effective	Lods (F, 5)
Sugarcane dip	Dip sugarcane into juice with hand	05:55:06	Initially Effective	Lods (F, 5)
Sugarcane retrieve	Sugarcane that has accrued in tube removed with hand	05:56:02	Initially Effective	Lods (F, 5)
Sugarcane mouth drop	Drop sugarcane from mouth into tube then retrieve by hand	08:46:26	Initially Effective	Lods (F, 5)
Narrow tube phase				
Stick dip	Dip stick into juice with hand	13:19:21	Always Effective	ET (F, 20)
^a Stick retrieval paper	Stick used to retrieve paper that has accrued in tube	13:20:53	Always Effective	ET (F, 20)
Stick retrieve	Stick already in tube removed with hand	13:21:13	Always Effective	ET (F, 20)
^a Stick retrieval cloth	Stick used to retrieve cloth that has accrued in tube	13:27:39	Always Effective	ET (F, 20)
Narrow scaffolded phase				
Stick drop	Drop stick into tube then retrieve by hand	32:09:22	Always Effective	Roxy (F, 20)

example, if a large amount of material is built up in the tube during a session, it could be possible to successfully use techniques such as *sugarcane retrieve*). However, use of these Initially Effective techniques, which relied upon inserting a hand into the tube, indicated continuing use of an approach that was not well suited to the task constraints.

In comparison with an analysis based upon the rate of use of specific techniques (e.g., *stick dip* or *hand dip*), this approach of classifying attempts into Always Effective or Initially Effective avoids potential confounds such as individual differences in skill or preference and also allows for potential changes in the availability of tool materials over the course of a session (as Always Effective techniques were always achievable for individuals even if specific tool materials were depleted). The techniques used, the point in the study at which they emerged, their categorization as either Always Effective or Initially Effective during the Narrow Tube phase, and the identity, age, and sex of the first individual to successfully use the technique are shown in Tables 1 and 2. Note that the techniques involving the use of sugarcane, provided as part of the chimpanzees' normal diet, describe instances in which the internal fibrous part of the sugarcane was chewed and then used as an absorbent material.

Only one individual (Bobby, Group 4) used Always Effective techniques for the majority of his attempts in the Wide Tube phase (5 of 6 attempts, see Figure S1), with all the other individuals in both groups using Always Effective techniques for fewer than 4% of their attempts in the Wide Tube phase (see Figure 2).



Table 2. Techniques used successfully by Group 4 to solve the task

		Time to first occurrence from start of testing		First successfully performed
Technique	Description	(hh:mm:ss)	Efficacy	by
Wide tube phase				
Paper dip	Dip paper into juice with hand	00:00:31	Initially Effective	Nicky (M, 24)
Paper drop	Drop paper from hand into tube and retrieve	00:03:12	Initially Effective	Nicky (M, 24)
Paper retrieve	Paper that has accrued in tube removed with hand	00:04:16	Initially Effective	Nicky (M, 24)
Cloth dip	Dip cloth into juice with hand	00:11:04	Initially Effective	Nicky (M, 24)
Cloth retrieve	Cloth that has accrued in tube removed with hand	00:12:59	Initially Effective	Nicky (M, 24)
Cloth drop	Drop cloth from hand into tube and retrieve	00:13:09	Initially Effective	Nicky (M, 24)
Hand dip	Hand dipped directly into juice	00:14:40	Initially Effective	Nicky (M, 24)
Cloth mouth drop	Cloth dropped from mouth into tube then retrieved with hand	00:44:08	Initially Effective	Nicky (M, 24)
Paper mouth drop	Paper dropped from mouth into tube then retrieved with hand	01:34:03	Initially Effective	Nicky (M, 24)
Stick drop	Drop stick from hand into tube and retrieve	05:23:54	Always Effective	Bobby (M, 22)
Stick dip	Dip stick into juice with hand	05:24:05	Always Effective	Bobby (M, 22)
Fruit shell drop	Drop fruit shell from hand into tube and retrieve	08:10:03	Initially Effective	Nicky (M, 24)
larrow tube phase				
Stick retrieve	Stick already in tube removed with hand	10:16:56	Always Effective	Jack (M, 7)
^a Stick retrieval paper	Stick used to retrieve paper that has accrued in tube	10:26:23	Always Effective	Kathy (F, 16)
^a Stick retrieval stick	Stick used to retrieve stick already in tube	10:28:57	Always Effective	Kathy (F, 16)
^a Stick push cloth and retrieve	Stick used to push cloth down into juice and then retrieve by pushing cloth against wall of tube and pulling upwards	14:17:49	Always Effective	Jack (M, 7)
^a Stick retrieval cloth	Stick used to retrieve cloth that has accrued in tube	15:03:10	Always Effective	Kathy (F, 16)
Sugarcane dip	Sugarcane is dipped directly into juice with hand	19:09:29	Initially Effective	Jack (M, 7)
Sugarcane retrieve	Sugarcane that has accrued in tube removed with hand	19:25:56	Initially Effective	Jack (M, 7)
^a Stick retrieval sugarcane	Stick used to retrieve sugarcane that has accrued in tube	19:27:52	Always Effective	Jack (M, 7)
^a Stick push sugarcane and retrieve	Stick used to push sugarcane down into juice and then retrieve by pushing sugarcane against wall of tube and pulling upwards	19:35:51	Always Effective	Kathy (F, 16)
^a Cloth drop stick retrieve	Cloth dropped from hand into tube then retrieved with stick	22:48:25	Always Effective	Kit (M, 10)
larrow restricted tube phase				
^a Stick push straw and retrieve	Stick used to push straw down into juice and then retrieve by pushing straw against wall of tube and pulling upwards	30:13:18	Always Effective	Jack (M, 7)
^a Stick retrieval plastic wrapper	Stick used to retrieve plastic wrapper already in tube	30:56:56	Always Effective	Jack (M, 7)





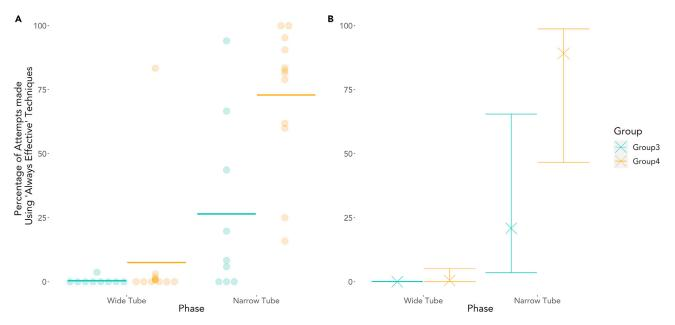


Figure 2. Change in use of effective techniques across Wide and Narrow Tube conditions

(A) Observed percentages of "Always Effective" (for narrow tube) technique use in the "Wide" and "Narrow" tube phases. Points show the observed percentage of attempts made using Always Effective techniques by individual chimpanzees. Observed means are shown by solid horizontal bars.
(B) Predicted percentages, based upon the full model for Groups 3 and 4. Predicted values from the model for each group in each phase are shown by bold crosses. Error bars show 95% confidence interval of these predicted values. See also Figure S1.

Therefore, the imposition of the narrow tube and the resulting necessity of the use of Always Effective techniques for success represented a genuine restriction upon the behavior of almost all individuals relative to their earlier repertoire. Fourteen individuals (eight in Group 3, six in Group 4) had interacted with the task during the Wide Tube phase but had never used a technique that would remain effective in the Narrow Tube phase before the introduction of the narrow tube.

We conducted a binomial GLMM with logit link function to study the effects of Phase, Group, Age, and Sex on the probability to use Always Effective techniques (yes/no). A likelihood ratio test comparing the full and null models (see Transparent methods for further details) indicated that the full model was a significantly better fit (χ^2 = 48.72, df = 4, p <.0001; dAIC = 40.8). The full statistical model (see Table 3) indicated a significant effect of Phase (LRT: χ^2 = 38.26, p < 0.001), such that the odds for individuals to use Always Effective techniques in the Narrow Tube phase were 1,525.38 (95% confidence interval [CI] [372.41, 27,722.51]) times larger than in the Wide Tube phase. Moreover, the odds for individuals in Group 4 to use Always Effective techniques were 31.19 (95% CI [2.16, 83.93]) times larger than for individuals in Group 3 (LRT: χ^2 = 8.22, p = 0.004). No effect of either Sex or Age was found (Sex - LRT: $\chi^2 = 0.28$, p = 0.60; Age - LRT: $\chi^2 = 0.00$, p = 0.99). See Table 3 for the full model parameters and Figure 2B for predicted values plus 95% CIs based upon the full model. Individuals in Group 4 used Always Effective techniques for a mean of just 7.5% (SD = 23.9) of their attempts in the Wide Tube phase, but this increased to a mean of 72.9% (SD = 27.7) of their attempts made in the Narrow Tube phase (note that these group means are based upon the percentage of Always Effective attempts each individual made in a given phase). Group 3 used Always Effective techniques for a mean of only 0.4% (SD = 1.2) of their attempts in the Wide Tube phase and for a mean of 26.5% (SD = 34.3) of their attempts in the Narrow Tube phase (see Figure 2A). No individual in Group 3 had successfully used an Always Effective technique during the Wide Tube phase.

A group difference in the use of Always Effective techniques

The main effect of Group found in the generalized linear mixed models (GLMM) analysis suggests that Group 4 was more likely to use Always Effective techniques throughout both Phases of the study, while visual examination of the data (Figure 2) suggests the possibility of an interaction between Group and Phase, in that Group 4 appeared to have used Always Effective techniques to a greater extent in Phase 2 compared with Phase 1 than did Group 3. The limited sample size, and variation in the extent to which individuals



	Estimate	Wald 95% CI	Std. Error	z Value	p Value
(Intercept)	-8.66	-11.74, -6.81	1.20		
Phase (narrow)	7.33	5.92, 10.23	0.68	10.77	<0.001***
Group (4)	3.44	0.77, 4.43	1.21	2.84	0.005**
Age	0.01	-0.97, 0.99	0.50	0.02	0.99
Sex (male)	-0.63	-2.98, 1.72	1.20	-0.53	0.60

Table 3. Results of full model GLMM on the effects of Phase, Group, Age, and Sex upon "Always Effective" technique use

chose to participate in the study, precluded further investigation of this potential group difference using mixed modeling techniques. Instead, a post hoc non-parametric analysis was used to explore this effect. A Mann-Whitney U test comparing the increase in the proportion of Always Effective techniques used by each individual in Phase 2 relative to Phase 1 between the two groups indicated that individuals in Group 4 increase their use of Always Effective techniques to a greater extent than did individuals in Group 3 (Median increase in Group 3 = 8.3%, Median increase in Group 4 = 77.86%, Mann-Whitney U = 20, $n_1 = 9$, $n_2 = 12$, p = 0.017 two tailed).

Tool-composite techniques: further restrictions versus scaffolding

Tool-composite techniques were observed in both groups, although to a greater extent (both in terms of frequency of use and the number of individuals performing the techniques) in Group 4 (see Tables 1 and 2). Following Shumaker et al. (2011), we defined tool-composite techniques as those in which two tool materials were used in combination to achieve a single goal. We note that this definition is at odds with the way composite tools are defined in the human-focused literature (as conjunctions of firmly connected units, such as hafted stone axes, Oswalt, 1976; Ambrose, 2010). We considered cases in which an individual used a stick to retrieve material that had previously accrued in the tube (e.g., stick retrieval cloth, stick retrieval sugarcane) to be examples of tool-composites, regardless of whether the material in the tube had previously been placed there by the individual performing the tool-composite behavior or another individual, as we considered materials within the tube to be tool materials. Note that some tool-composite behaviors observed during the study explicitly require the same individual to insert the absorbent material into the tube and retrieve it (e.g., stick push cloth and retrieve, cloth drop stick retrieve). After 20 h of exposure to the Narrow Tube phase, Group 4 had a subset of tool materials, primarily used in their existing toolcomposite techniques, removed from their enclosure ("Narrow Restricted" phase; 10 h of exposure). Group 3 received the narrow tube with a stick and cloth already inserted ("Narrow Scaffolded" phase; 10 h of exposure) to potentially facilitate the adoption of this tool-composite technique.

In the Narrow Restricted phase, individuals in Group 4 showed some capacity to modify tool-composite techniques (see Table S2) by incorporating novel absorbent materials when preferred materials were no longer provided. However, it must be noted that such attempts were rare in the Narrow Restricted phase (0.89% of all attempts) while "stick dip" made up the majority (96.99%) of attempts made at the task in this phase. Thus, although chimpanzees appeared capable of modifying their known tool-composite techniques, they did not use these new solutions frequently, and these modified solutions most often proved to be unsuccessful (see Table S2). As known techniques (most notably, stick dip) remained possible during the Narrow Restricted phase, there was not the same necessity to behave flexibly as there was in the transition from Wide Tube to Narrow Tube phases.

Chimpanzees in Group 3 were exposed to the task with a stick and attached piece of cloth already inserted (Narrow Scaffolded phase), to explore the potential use of tool-composite techniques when scaffolded in this way, given the minimal prior innovations in this group. Some limited use of tool-composite techniques had been observed in Group 3 during the Narrow Tube phase, with two individuals both having successfully used sticks to retrieve cloth or paper from the tube, although only on a limited number of occasions. The scaffolded solution was presented at the beginning of Narrow Scaffolded sessions a total of six times. Three individuals interacted with the example solution, and these interactions are described in detail in Table S3. Only one individual attempted a tool-composite technique following exposure to the scaffolded solution, making four unsuccessful attempts to retrieve cloth that had accrued in the tube earlier in the



		Group 3	Group 3		Group 4	
"Positive" or "negative" indicator	Interaction type	Events per hour	Total number of events	Events per hour	Total number of events	
Negative	Aggression	0.33	4	0.24	5	
	Displacement	1.71	21	0.95	20	
Positive	Co-action	0.16	2	0.62	13	
	Concurrent action	0.41	5	1.05	22	
	Peering	1.39	17	1.33	28	
	Scrounging	0.08	1	1.14	24	
	Tool transfer	0.33	4	1.10	23	

Table 4. Social interactions in each group per observation hour and in total

day (28 min and 23 s following exposure to the example solution), although she had in previous sessions successfully retrieved cloth from the tube using a stick. Thus, it would appear that the provision of a scaffolded solution in this manner did not elicit the use of tool-composite techniques by individuals that had not already performed them.

Group differences in social tolerance at the task

Given the apparent group differences in behavioral flexibility, and prior evidence of group differences in social tolerance (Cronin et al., 2014a; van Leeuwen et al., 2018), we conducted an exploratory analysis of social tolerance at the task. All video records from the task were coded with a specific focus upon social interactions relevant to social tolerance. Behaviors assumed to be "positive" and "negative" indicators of social tolerance were coded. The behaviors coded were aggression, displacement, co-action, concurrent action, peering, scrounging, and tool transfer. Definitions, and further discussion of the behaviors chosen as indicators of social tolerance, are provided in the Transparent methods and Supplemental information. The hierarchies of both groups were relatively stable at the time of testing, with no serious challenges to the position of the dominant male in each group. As Group 4 spent a greater amount of time at the task than Group 3, in order to compare the frequency of these social interactions between the groups, it is necessary to control for the amount of time during which the groups could be observed at the task. In Table 4, we present the frequency of each event type in terms of events per hour of observation for each group (the time for which at least one individual in a group was present at the task), along with the raw frequency of events observed in each group. For more detailed description of the social behaviors observed at the task (including discussion of which sex, age, and kin classes were more often involved in each type of social behavior coded), see Supplemental information.

In considering these behaviors as indicators of social tolerance, they can be grouped into likely positive indicators and likely negative indicators (with co-action, concurrent action, peering, scrounging, and tool transfer as positive indicators and aggression and displacement as negative indicators). Grouping the behaviors in this manner allows comparison of the difference in frequency of positive and negative indicators between the two groups. A chi-square test indicated that the two groups differed in terms of the proportion of positive and negative social interactions observed (χ^2 (1) = 13.9, p < 0.001), with a greater proportion of positive indicators observed in Group 4.

DISCUSSION

Chimpanzees in both groups responded with a degree of flexibility to the changing artificial foraging task. Group differences were apparent in the responses, with individuals in Group 4 increasing their use of Always Effective techniques to a greater extent than Group 3. Tool-composite techniques were observed in both groups, but primarily in Group 4. Restricting the available tool materials in the Narrow Restricted phase presented to Group 4 resulted in some modification of these tool-composite techniques, but performance of these modified tool-composite techniques was limited. Providing Group 3 with scaffolding toward tool-composite techniques in the Narrow Scaffolded phase proved ineffective. Across the social behaviors recorded at and around the task, Group 4 had a higher rate of positive interactions than Group 3.





Individuals in Group 4 were less likely to displace one another at the task and had a higher rate of tolerant interactions including those likely to aid in social learning, such as co-action and tool transfer.

Group differences in behavioral flexibility

Both groups of chimpanzees responded with some level of flexibility to the change in task parameters, and the change in parameters represented a genuine restriction to both groups, as individuals in both groups (with only one exception, Bobby, in Group 4) had little use of or experience of techniques in the Wide Tube phase that would be effective in the Narrow Tube phase. Overall, the use of Always Effective techniques (that is, techniques that could be used effectively in both the Wide and Narrow Tube phases) increased significantly in the Narrow Tube phase, when they became necessary for success. However, this adaptive adjustment of techniques was not equally present in the two study groups. The majority of chimpanzees in Group 3 continued to primarily use Initially Effective techniques in the Narrow Tube phase, indicating a failure to relinquish these solutions and therefore somewhat more limited behavioral flexibility than chimpanzees in Group 4. Most chimpanzees in Group 4 primarily used Always Effective techniques in the Narrow Tube phase, indicating more pronounced behavioral flexibility in that they not only used novel solutions in response to the change in task but were also able to relinquish Initially Effective techniques (which they used predominantly in the Wide Tube phase) to a greater extent than individuals in Group 3. As this comparison was made across the Wide and Narrow tube phases only, in which task presentation was the same for both groups, an examination of the possible factors promoting these group differences is warranted.

Although the fact that only two groups were tested in the current study limits the extent to which firm conclusions can be drawn regarding what factors may have driven the group-level difference in flexibility observed, similarities between the two groups make it possible to rule out certain explanations with some confidence. The two groups live in near-identical enclosures and do not differ systematically in either rearing history or subspecies. Neither group had participated in any tool-use study prior to the current study (personal communication, Chimfunshi Research Advisory Board). We have no evidence suggesting a difference in prior naturally occurring tool-use between the two groups (see Table S4 for observational data collected by R.A.H. before beginning the current study), although it remains possible that the chimpanzees use tools more frequently in the forested areas of their enclosures, which cannot be observed. The two groups also do not differ greatly in terms of age distribution, with both groups including infants, juveniles, and adults (and our analysis indicates that age differences do not contribute to explaining the levels of behavioral flexibility observed).

One previously documented difference between the groups is in their level of social tolerance, with Group 4 more socially tolerant than Group 3 (Cronin et al., 2014a; van Leeuwen et al., 2018). The current study found differences between the two groups in the frequency of positive and negative social interactions at the artificial task. Group 4, which performed most flexibly at the task, also evidenced more social tolerance in their interactions at the task, with lower rates of displacement and higher rates of co-action, tool transfer, and tolerated scrounging. This meets the expectations of a socially tolerant group following van Schaik's (2003) hypotheses that social tolerance facilitates social learning and facilitates innovation by reducing the risk of displacement. Group 4 showed higher rates of tolerant behaviors at the task, and the occurrence of behaviors such as tool transfer and concurrent action (or task sharing) between unrelated individuals, including within dyads involving a non-kin adult male (see Supplemental information for more details), also indicates a level of social tolerance within this group.

Displacements occurred less frequently in Group 4 than in Group 3, a finding that is in line with van Schaik's (2003) hypothesis that social tolerance can impact positively upon innovation by reducing the likelihood of displacement. This may have allowed individuals in Group 4 to attempt the task without interruption, facilitating innovation (and indeed, as a group, more solutions were observed in Group 4 than in Group 3). It is also possible that, by chance, Group 4 contained more innovative individuals, as innovation propensity can vary between individuals (Amici et al., 2019). In order to disentangle whether individuals in Group 4 were more likely to innovate for intrinsic reasons (i.e., differences in personality, such as increased neophilia or persistence, Amici et al., 2019), or whether individuals in this group were more likely to innovate owing to decreased risk of displacement, a study would be required comparing rates of innovation between the groups in both social and individual testing conditions. The two possibilities are, of course, not mutually exclusive; Group 4 may have contained more innovative individuals who additionally benefited from a decreased risk of displacement. The potential role of social learning should also be considered. A



decreased risk of displacement may have facilitated the spread of techniques via social learning, as individuals could observe one another without displacing each other. The higher rate of concurrent action in Group 4 compared with Group 3 also indicates that individuals in Group 4 were able to attempt the task while in close proximity to one another, and even to attempt the task simultaneously, without one individual monopolizing it. The capacity for some individuals at the CWO to attempt a task concurrently was previously documented by Cronin et al. (2014b). Of interest, during their study, Kathy was a member of two of the dyads that shared space on the "tower apparatus" (see Cronin et al., 2014b) most frequently, and in the current study, Kathy was the most frequent participant in concurrent action. This raises the possibility that individual differences in social tolerance may have important implications in experimental studies, across a range of paradigms. Although group-level differences in social tolerance shown in this study via descriptive data broadly follow the group-level difference in behavioral flexibility, more research is needed to explore the potential relationships between the two, ideally incorporating multiple measures for tolerance and flexibility at both an individual and group level across multiple groups.

Many studies of behavioral flexibility in chimpanzees examine only one group of chimpanzees (Bonnie et al., 2012; Manrique et al., 2013; Hopper et al., 2015a). The findings of this study indicate that this approach may not lead to generalizable results, as the two groups in our study, despite sharing identical environments and similar rearing histories, performed quite differently (see Kaufhold and Van Leeuwen, 2019). Our examination of social interactions at the task highlights the fact that group-level, intraspecific differences in social tolerance may impact social behavior in a way that impacts performance on artificial tasks, particularly if these tasks are presented in group contexts (e.g., Lehner et al., 2011). Damerius et al.'s (2017) finding that captive orangutans living in larger social groups were more curious and performed better on a cognitive test battery implies that differences in captive primates' social environments may also affect their performance when tested individually. Further research is required in order to tease apart the mechanisms by which differences in social tolerance might impact either performance on artificial foraging tasks (for example, by examining whether differences in rates of behaviors such as co-action and tool transfer lead to enhanced social learning of task solutions) or cognition directly (by examining whether individuals in more tolerant groups continue to show enhanced task performance when tested individually, as Damerius et al., 2017, finding might lead one to suspect). This finding has broader implications that groups differ in their propensity for behavioral change, perhaps owing to factors such as social tolerance that can promote social learning and innovation, and thus may also differ in their capacity for cumulative change.

The limited flexibility shown by Group 3 appears to concur with the results of several previous studies of chimpanzee behavioral flexibility in response to artificial foraging tasks (Marshall-Pescini and Whiten, 2008; Hrubesch et al., 2009; Harrison and Whiten, 2018), in which chimpanzees continued to use ineffective or inefficient techniques in response to task changes. In Hrubesch et al. (2009), some chimpanzees continued to attempt a task solution (rattling a board holding food, rather than manipulating the food items with a stick) that had been rendered completely ineffective by task manipulations, whereas in Marshall-Pescini and Whiten (2008), chimpanzees failed to acquire a more effective solution they witnessed. The results of the current study are perhaps closer in character to those of Hrubesch et al. (2009), as techniques the chimpanzees had mastered in the Wide Tube phase were rendered ineffective in the Narrow Tube phase. The results from this group therefore appear to add to a literature in which chimpanzees show only limited evidence of the capacity to respond flexibly to task changes in artificial foraging tasks. However, in light of our findings regarding social tolerance at the task, it is unclear to what extent chimpanzees in Group 3 had less capacity for behavioral flexibility, and to what extent their ability to demonstrate that flexibility was impeded by a lack of social tolerance (resulting in an increased risk of displacement and reduced opportunities for social learning) in comparison with Group 4.

In the Wide Tube phase, chimpanzees in Group 3 did not successfully use a solution to the task that would remain effective in the Narrow Tube phase. The resulting necessity for innovation in the Narrow Tube phase may have contributed to their apparently limited flexibility, and indeed, they did not successfully use an Always Effective technique until 3 h of the Narrow Tube phase had passed (whereas in Group 4, one individual had used an Always Effective technique in hour 5 of the Wide Tube phase). The necessity to invent novel solutions to a problem may be an additional challenge in artificial foraging tasks aiming to assess behavioral flexibility, and one that may not be shared by measures such as reversal learning, or indeed, studies in which novel techniques can be socially learned (e.g., Marshall-Pescini and Whiten, 2008; Davis et al., 2016). However, the chimpanzees in Group 3 invented 15 task solutions, all of which were successfully

iScience Article



used in either the Wide or Narrow Tube phases. Although not all of these techniques were Always Effective in the Narrow Tube phase, this would appear to demonstrate a level of task exploration and potentially innovative tool use within both the Wide and Narrow Tube phases. The use of cloth, fruit stones, and sugarcane as tool materials when such tool use was possible represents spontaneous exploration, not driven by necessity, as the Wide Tube phase could be solved simply by dipping a hand directly into the juice.

The response of Group 4, in contrast with Group 3, bears closer resemblance to studies such as Davis et al. (2016), Manrique et al. (2013), and Lehner et al. (2011), in which some great apes successfully relinquished previously successful techniques in favor of novel solutions to artificial foraging tasks. In contrast to Davis et al. (2016), in the current study effective solutions had to be invented by group members and were not experimentally seeded, and so, although the presentation of the task in a group context may have provided the opportunity to socially learn solutions, chimpanzees were challenged with inventing novel task solutions, like the orangutans studied by Lehner et al. (2011) and the great apes studied by Manrique et al. (2013). Unlike the tasks used by Davis et al. (2016) and Manrique et al. (2013), the current task required the use of tools, which is believed to present a greater challenge in terms of causal cognition (Seed et al., 2009; Völter and Call, 2014). Despite this, like the orangutans given a very similar task by Lehner et al. (2011), chimpanzees in Group 4 not only responded flexibly to the change in task parameters but also invented novel tool-composite techniques that solved the task during the Narrow Tube phases. It is possible that the chimpanzees' experience of the Wide Tube phase provided them with an understanding of the causal relationships and affordances involved in the task, facilitating their innovation in the Narrow Tube phase. Solving a task using a body part, before the task is modified to necessitate tool use, may aid in finding tool use solutions to a problem. Von Bayern et al., 2009 and Jacobson and Hopper (2019) argue that a causal understanding of the task provided in their study allowed chimpanzees and western lowland gorillas (Gorilla gorilla gorilla) to respond flexibly to a change in parameters. Although it is possible that, in comparison with tests of flexibility such as multi-access boxes, innovation in the latter stages of the current task was facilitated by the chimpanzees' experience in the Wide Tube phase, this cannot explain the difference in performance seen between Group 3 and Group 4 or the difficulty chimpanzees have had adapting to similar changing foraging tasks (Harrison and Whiten, 2018).

Tool-composite techniques

The tool-composite techniques observed by Lehner et al. (2011) (described as "Drop-and-Fish" and "Squash-and-Fish", 2011, pp.450) are argued by the authors to constitute "cumulative technology," because these techniques were only observed in individuals that had previously performed the component techniques (i.e., individuals that had already used paper as an absorbent material and had used a stick to retrieve debris from within the tube and could then combine these behaviors to form the tool-composite techniques). The authors therefore argue that these behaviors fulfill the criteria to be considered "ratcheted" techniques, as they build upon previous solutions, resulting in more complex techniques that are more widely applicable (as they can be used successfully in both the Wide and Narrow Tube task type). However, because these techniques were elicited by restricting the other solutions available to the orangutans, the extent to which they represent evidence of a capacity for cumulative technology under stable conditions is guestionable. The orangutans did not have to overcome satisfaction with their current technique or forgo small rewards in order to invent techniques that would gain even greater rewards, which seems necessary for cumulative culture to emerge in a stable context. In the current study, the potential difference between forced and spontaneous behavioral flexibility can be seen in Group 4's response to the Narrow Tube and Narrow Restricted phases. When individuals had to invent novel techniques and behave flexibly in order to solve the task at all (i.e., in the transition from the Wide to the Narrow Tube phase), they were capable of doing so. However, when the Always Effective technique stick dip remained possible in the transition from the Narrow to Narrow Restricted phase, chimpanzees continued to use this technique rather than engaging in exploration of alternative tool-composite techniques for the vast majority of their attempts. This may indicate that chimpanzees do not readily overcome satisfaction with known behaviors to a sufficient extent in order to modify and improve upon them, at least within the relatively short time frame of an experimental task. Such conservatism when known solutions still function has previously been shown in chimpanzees (Marshall-Pescini and Whiten, 2008; van Leeuwen and Call, 2017).

Although it is challenging to track the diffusion of spontaneous innovations in the naturalistic group testing context of the current study, three of the six individuals who used tool-composite techniques in Group 4 did so after having the opportunity to observe others performing a tool-composite technique at the task,





suggesting that social learning may have facilitated the spread of these complex behaviors (see Figure S3 for an illustration of the potential chain of diffusion). We cannot, however, rule out the possibility that individuals learned these techniques asocially. Although the tool-composite techniques observed in the current study could be considered, like the tool-composite behaviors observed by Lehner et al. (2011), to be combinations of previous solutions (the combination of dipping an absorbent material by hand, using a stick to dip into the juice, and retrieving an absorbent material using a stick), we did not find that performance of the most complex stick push and retrieve techniques was limited to individuals that had first mastered the component behaviors. Jack, the first individual to use such a technique, successfully performed stick push cloth and retrieve without first using a stick to simply retrieve material from the tube. Jack had been in proximity to the task during attempts by other individuals using these component behaviors, and so, it is possible that he had gained important information about these simpler tool-composite techniques through observation, which allowed him to then perform the more complex technique without first mastering its component techniques. However, it is also possible that he invented the entire technique rather than socially acquiring the component behaviors. This is an important distinction when considering these results in the context of cumulative culture, for which some authors (e.g., Tennie et al., 2009) specify a criterion that resulting technologies are beyond the capacity of any one individual to invent (although we note that others do not consider this a criterion of cumulative culture, but rather a likely eventual outcome after repeated cycles of cumulation: Mesoudi and Thornton, 2018).

The chimpanzees in both groups at the CWO responded to all phases of the task with tool-use behaviors that broadly correspond to behaviors observed in wild chimpanzees, with the obvious addition of non-natural tool materials such as cloth. Sugarcane fibers were used by chimpanzees at the CWO in a manner similar to wadge-dipping (Boesch, 1991), in that the fibrous inner part of the sugarcane was first chewed to produce a clump of fibers that could then be dipped into the liquid. Wild chimpanzees have also been observed to use probe tools to retrieve water, using either leaves or twigs to dip into water, and a similar probing behavior is used to dip honey from nest cavities (Kummer and Goodall, 1985; Sanz and Morgan, 2007). This is a similar technique to the *stick dip* observed in both groups in the current study and is referred to as "fluid-dip" by Whiten et al. (1999).

Tool-composite techniques were a subject of interest in the current study. These techniques were observed in both groups, although to a greater extent in Group 4 than in Group 3 (both in terms of frequency of use and variety of materials employed). In wild chimpanzees, the tool-composite example most relevant to the current study is that documented by Sugiyama (1997) in which a juvenile female chimpanzee at Bossou was observed using a stick to push a leaf sponge into a tree hollow of water and then to retrieve the leaf sponge again using the stick (note that nutcracking in which the anvil is transported also constitutes a tool-composite behavior, Sakura and Matsuzawa, 1991). This is a very similar instance of tool use to the tool-composites observed in the current study at the CWO, where individuals used stick tools to retrieve absorbent materials from the tube or to push and then retrieve absorbent materials from the tube. According to Whiten et al. (2001), this "sponge push-pull" behavior has also been observed at Tai, Mahale M, and Gombe. The use of tool-composites has only been documented (in wild ape populations) in orangutans (Fox and Bin'Muhammad, 2002) and chimpanzees (Sakura and Matsuzawa, 1991; Sugiyama 1997). To our knowledge, use of tool-composites has not yet been documented in wild New or Old World monkeys, prosimians, or birds (Shumaker et al., 2011). The rarity of tool-composite behavior in wild non-human animals may be due to its complexity, as it requires an animal to take account of the relationships between multiple objects and the target (Sanz and Morgan, 2010), but it may also be due to a limited range of ecological problems that can be solved using tool-composites.

Scaffolding

Scaffolding provided to Group 3 in the Narrow Scaffolded phase was intended to approximate the physical artifacts produced through tool use that chimpanzees would encounter in the wild, which are suggested to promote the acquisition of new behaviors (Tennie et al., 2009; Fragaszy et al., 2013). However, none of the chimpanzees that encountered the scaffolded solution acquired a novel tool-composite solution as a result. As discussed in Harrison and Whiten (2018), it seems that this physical information alone may not be sufficient to seed novel tool use behaviors in chimpanzees. Along with Gruber et al. (2011), Cardoso and Ottoni (2016), and Harrison and Whiten (2018), the current study forms a limited experimental literature on whether primates are able to acquire novel behaviors simply through the availability of physical artifacts left by others' tool use (in all of these studies, these artifacts are the result of experimental manipulation).





None of these studies found that this information was sufficient for a novel behavior to emerge. Enduring physical artifacts aid in chimpanzees' and bearded capuchin monkey's acquisition of skills in the wild (Fragaszy et al., 2013) and are also part of the development of tool use behaviors such as leaf sponging (Sousa et al., 2009). However, they may encounter these artifacts in a broader social context, which could facilitate the acquisition of behaviors in a way the scaffolding manipulation in this study could not. For example, within a social context, it may be possible to observe actions rather than being limited to interaction with artifacts (see Hopper et al., 2015b, for evidence that animate conspecific demonstration facilitates behavior acquisition) or there may be greater motivation to acquire a behavior (see Watson et al., 2018, for evidence captive chimpanzees alter their behavior along with interaction with the scaffolding, so there was the potential for social observation of this behavior along with interaction with the scaffolding, there were only 12 attempts at this behavior (and only 4 successful attempts), making any social information available very limited. Future research could examine the extent to which a combination of physical scaffolding and social observation may facilitate the acquisition of novel behaviors in controlled conditions, and consider the relative exposure to each type of information that might be necessary.

This study found group differences in chimpanzees' behavioral flexibility in response to a changing artificial foraging task. Chimpanzees in one group were unable to relinquish previously successful techniques when task parameters were altered, and demonstrated only limited behavioral flexibility, whereas another group was able to abandon previously successful techniques in favor of more effective solutions. This group also invented novel, complex, tool-composite behaviors to solve the task when task constraints demanded it and even made limited attempts to modify these complex techniques when materials were restricted. Our finding of group differences in apparent behavioral flexibility as a likely resultant of differential levels of social tolerance at the foraging task may, along with task complexity and differences in experimental paradigms, explain the mixed results in previous studies of chimpanzee behavioral flexibility and highlights the need to test multiple groups and consider intergroup differences when studying animal behavior and cognition.

Limitations of the study

Low incidence rates of relevant social behaviors at the task precluded detailed statistical exploration of social tolerance at the task, beyond a broad categorization of behaviors as positive or negative indicators of tolerance. However, when considered in the context of previous research demonstrating differences in sociality between the two groups (Cronin et al., 2014a; van Leeuwen et al., 2018), this indicates a potential effect of social tolerance that warrants further investigation.

Our conclusion regarding the link between social tolerance and enhanced performance on a problem-solving task is necessarily limited by the fact that only two groups were tested and compared and only one artificial foraging task was presented. Although our findings provide a robust first step, future research would benefit from including multiple tests of behavioral flexibility at both the group and individual levels and incorporating multiple groups in order to strengthen the conclusions that can be drawn from comparisons between them.

Resource availability

Lead contact

Further information and requests for resources should be directed to and will be fulfilled by the Lead Contact, Andrew Whiten (a.whiten@st-andrews.ac.uk).

Materials availability

This study did not generate new unique reagents.

Data and code availability

The datasets generated during this study are available at the Open Science Framework [https://osf.io/ znhj7/?view_only=0598d06189ac44afb0389f1d0b236181].

METHODS

All methods can be found in the accompanying Transparent methods supplemental file.

SUPPLEMENTAL INFORMATION

Supplemental information can be found online at https://doi.org/10.1016/j.isci.2021.102033.

ACKNOWLEDGMENTS

We are grateful to the Chimfunshi Board of Trustees and the Chimfunshi Research Advisory Board for permission to conduct this study at the Chimfunshi Wildlife Orphanage, and to the Chimfunshi keepers for all their assistance. We thank Claire Pittet for second coding. This work was supported by a John Templeton Foundation, USA, grant ID 40128 to A.W. and K. Laland. R.A.H. is currently supported by a Swiss National Science Foundation, Switzerland, grant (PP00P3_170624) awarded to Erica van de Waal. E.J.C.v.L. is currently funded by a Postdoctoral Fellowship awarded by the Research Foundation Flanders (FWO), Belgium.

AUTHOR CONTRIBUTIONS

Conceptualization: R.A.H., E.J.C.v.L., and A.W.; Methodology: R.A.H., E.J.C.v.L., and A.W.; Investigation: R.A.H.; Writing – Original Draft: R.A.H.; Writing – Review & Editing: R.A.H., E.J.C.v.L., and A.W.; Funding Acquisition: A.W.; Supervision: A.W.

DECLARATION OF INTERESTS

The authors declare no competing interests.

Received: May 6, 2020 Revised: September 1, 2020 Accepted: December 31, 2020 Published: February 19, 2021

REFERENCES

Ambrose, S.H. (2010). Coevolution of compositetool technology, constructive memory, and language: implications for the evolution of modern human behavior. Curr. Anthropol. *51* (S1), S135–S147.

Amici, F., Widdig, A., Lehmann, J., and Majolo, B. (2019). A meta-analysis of interindividual differences in innovation. Anim. Behav. *155*, 257–268.

Audet, J.N., and Lefebvre, L. (2017). What's flexible in behavioral flexibility? Behav. Ecol. 28, 943–947.

Auersperg, A.M., Gajdon, G.K., and von Bayern, A.M. (2012). A new approach to comparing problem solving, flexibility and innovation. Commun. Integr. Biol. *5*, 140–145.

Auersperg, A.M., Von Bayern, A.M., Gajdon, G.K., Huber, L., and Kacelnik, A. (2011). Flexibility in problem solving and tool use of kea and New Caledonian crows in a multi access box paradigm. PLoS One 6, e20231.

Bandini, E., and Harrison, R.A. (2020). Innovation in chimpanzees. Biol. Rev. *95*, 1167–1197.

Biro, D., Carvalho, S., and Matsuzawa, T. (2010). Tools, traditions, and technologies: interdisciplinary approaches to chimpanzee nutcracking. In The Mind of the Chimpanzee: Ecological and Experimental Perspectives, E.V. Lonsdorf, S.R. Ross, and T. Matsuzawa, eds. (University of Chicago Press), pp. 141–155.

Biro, D., Sousa, C., and Matsuzawa, T. (2006). Ontogeny and cultural propagation of tool use by wild chimpanzees at Bossou, Guinea: case studies in nut cracking and leaf folding. In Cognitive Development in Chimpanzees, T. Matsuzawa, M. Tomonaga, and M. Tanaka, eds. (Springer), pp. 476–508.

Boesch, C. (1991). Handedness in wild chimpanzees. Int. J. Primatol. 12, 541–558.

Boesch, C. (2003). Is culture a golden barrier between human and chimpanzee? Evol. Anthropol. *12*, 82–91.

Boesch, C., Kalan, A.K., Mundry, R., Arandjelovic, M., Pika, S., Dieguez, P., Ayimisin, E.A., Barciela, A., Coupland, C., Egbe, V.E., et al. (2020). Chimpanzee ethnography reveals unexpected cultural diversity. Nat. Hum. Behav. *4*, 910–916.

Bonnie, K.E., Milstein, M.S., Calcutt, S.E., Ross, S.R., Wagner, K.E., and Lonsdorf, E.V. (2012). Flexibility and persistence of chimpanzee (Pan troglodytes) foraging behavior in a captive environment. Am. J. Primatol. 74, 661–668.

Boyd, R., and Richerson, P.J. (2005). The Origin and Evolution of Cultures (Oxford University Press).

Caldwell, C.A., and Millen, A.E. (2009). Social learning mechanisms and cumulative cultural evolution: is imitation necessary? Psychol. Sci. *20*, 1478–1483.

Cardoso, R.M., and Ottoni, E.B. (2016). The effects of tradition on problem solving by two wild populations of bearded capuchin monkeys in a probing task. Biol. Lett. *12*, 20160604.

Charbonneau, M. (2015). All innovations are equal, but some more than others:(re) integrating

modification processes to the origins of cumulative culture. Biol. Theor. 10, 322–335.

Coppens, C.M., de Boer, S.F., and Koolhaas, J.M. (2010). Coping styles and behavioural flexibility: towards underlying mechanisms. Philos. Trans. R. Soc. Lond. B Biol. Sci. *365*, 4021–4028.

Coussi-Korbel, S., and Fragaszy, D.M. (1995). On the relation between social dynamics and social learning. Anim. Behav. *50*, 1441–1453.

Cronin, K.A., and Sánchez, A. (2012). Social dynamics and cooperation: the case of nonhuman primates and its implications for human behavior. Adv. Complex Syst. *15*, 1250066.

Cronin, K.A., van Leeuwen, E.J., Vreeman, V., and Haun, D.B. (2014a). Population-level variability in the social climates of four chimpanzee societies. Evol. Hum. Behav. *35*, 389–396.

Cronin, K.A., Pieper, B.A., Van Leeuwen, E.J., Mundry, R., and Haun, D.B. (2014b). Problem solving in the presence of others: how rank and relationship quality impact resource acquisition in chimpanzees (Pan troglodytes). PLoS One 9, e93204.

Damerius, L.A., Graber, S.M., Willems, E.P., and van Schaik, C.P. (2017). Curiosity boosts orangutan problem-solving ability. Anim. Behav. *134*, 57–70.

Davis, S.J., Schapiro, S.J., Lambeth, S.P., Wood, L.A., and Whiten, A. (2019). Behavioral conservatism is linked to complexity of behavior in chimpanzees (Pan troglodytes): implications for cognition and cumulative culture. J. Comp. Psychol. 133, 20.





iScience Article

Davis, S.J., Vale, G.L., Schapiro, S.J., Lambeth, S.P., and Whiten, A. (2016). Foundations of cumulative culture in apes: improved foraging efficiency through relinquishing and combining witnessed behaviours in chimpanzees (*Pan troglodytes*). Sci. Rep. *6*, 35953.

Dean, L.G., Kendal, R.L., Schapiro, S.J., Thierry, B., and Laland, K.N. (2012). Identification of the social and cognitive processes underlying human cumulative culture. Science *335*, 1114–1118.

Dean, L.G., Vale, G.L., Laland, K.N., Flynn, E., and Kendal, R.L. (2014). Human cumulative culture: a comparative perspective. Biol. Rev. *89*, 284–301.

Derex, M., and Boyd, R. (2016). Partial connectivity increases cultural accumulation within groups. Proc. Natl. Acad. Sci. U S A *113*, 2982–2987.

Derex, M., Beugin, M.P., Godelle, B., and Raymond, M. (2013). Experimental evidence for the influence of group size on cultural complexity. Nature 503, 389.

Fox, E.A., and Bin'Muhammad, I. (2002). New tool use by wild Sumatran orangutans (Pongo pygmaeus abelii). Am. J. Phys. Anthropol. *119*, 186–188.

Fragaszy, D.M., Biro, D., Eshchar, Y., Humle, T., Izar, P., Resende, B., and Visalberghi, E. (2013). The fourth dimension of tool use: temporally enduring artefacts aid primates learning to use tools. Philos. Trans. R. Soc. Lond. B Biol. Sci. *368*, 20120410.

Griffin, A.S., and Guez, D. (2014). Innovation and problem solving: a review of common mechanisms. Behav. Process. *109* (B), 121–134.

Griffin, A.S., Guez, D., Lermite, F., and Patience, M. (2013). Tracking changing environments: innovators are fast, but not flexible learners. PLoS One *8*, e84907.

Gruber, T., Muller, M.N., Reynolds, V., Wrangham, R., and Zuberbühler, K. (2011). Community-specific evaluation of tool affordances in wild chimpanzees. Sci. Rep. 1, 128.

Harrison, R.A., and Whiten, A. (2018). Chimpanzees (*Pan troglodytes*) display limited behavioural flexibility when faced with a changing foraging task requiring tool use. PeerJ 6, e4366.

Hill, K.R., Wood, B.M., Baggio, J., Hurtado, A.M., and Boyd, R.T. (2014). Hunter-gatherer inter-band interaction rates: implications for cumulative culture. PLoS One *9*, e102806.

Hopper, L.M., Kurtycz, L.M., Ross, S.R., and Bonnie, K.E. (2015a). Captive chimpanzee foraging in a social setting: a test of problem solving, flexibility, and spatial discounting. PeerJ 3, e833.

Hopper, L.M., Lambeth, S.P., Schapiro, S.J., and Whiten, A. (2015b). The importance of witnessed agency in chimpanzee social learning of tool use. Behav. Process. *112*, 120–129.

Hrubesch, C., Preuschoft, S., and van Schaik, C. (2009). Skill mastery inhibits adoption of observed alternative solutions among chimpanzees (*Pan troglodytes*). Anim. Cogn. *12*, 209–216. Hunt, G.R., and Gray, R.D. (2003). Diversification and cumulative evolution in New Caledonian crow tool manufacture. Proc. R. Soc. B 270, 867–874.

Jacobson, S.L., and Hopper, L.M. (2019). Hardly habitual: chimpanzees and gorillas show flexibility in their motor responses when presented with a causally-clear task. PeerJ 7, e6195.

Kaufhold, S.P., and Van Leeuwen, E.J. (2019). Why intergroup variation matters for understanding behaviour. Biol. Lett. *15*, 20190695.

Kline, M.A., and Boyd, R. (2010). Population size predicts technological complexity in Oceania. Proc. R. Soc. B *277*, 2559–2564.

Kummer, H., and Goodall, J. (1985). Conditions of innovative behaviour in primates. Philos. Trans. R. Soc. Lond. B Biol. Sci. 308, 203–214.

Lefebvre, L., Reader, S.M., and Sol, D. (2004). Brains, innovations and evolution in birds and primates. Brain Behav. Evol. *63*, 233–246.

Lefebvre, L., Whittle, P., Lascaris, E., and Finkelstein, A. (1997). Feeding innovations and forebrain size in birds. Anim. Behav. 53, 549–560.

Lehner, S.R., Burkart, J.M., and van Schaik, C.P. (2011). Can captive oragnutans (*Pongo pygmaeus abelii*) be coaxed into cumulative build-up of techniques? J. Comp. Psychol. 125, 446–455.

Logan, C.J. (2016a). Behavioral flexibility in an invasive bird is independent of other behaviors. PeerJ 4, e2215.

Logan, C.J. (2016b). How far will a behaviourally flexible invasive bird go to innovate? R. Soc. Open Sci. 3, 160247.

Luncz, L.V., and Boesch, C. (2014). Tradition over trend: Neighboring chimpanzee communities maintain differences in cultural behavior despite frequent immigration of adult females. Am. J. Primatol. 76, 649–657.

Manrique, H.M., and Call, J. (2015). Agedependent cognitive inflexibility in great apes. Anim. Behav. *102*, 1–6.

Manrique, H.M., Völter, C.J., and Call, J. (2013). Repeated innovation in great apes. Anim. Behav. 85, 195–202.

Marshall-Pescini, S., and Whiten, A. (2008). Chimpanzees (*Pan troglodytes*) and the question of cumulative culture: an experimental approach. Anim. Cogn. 11, 449–456.

Matsuzawa, T. (1994). Field experiments on use of stone tools by chimpanzees in the wild. In Chimpanzee Cultures, R.W. Wrangham, W.C. McGrew, F.B.M. de Waal, and P.G. Heltne, eds. (Harvard University Press), pp. 351–370.

Matsuzawa, T. (2007). Comparative cognitive development. Dev. Sci. 10, 97–103.

McGuigan, N., Burdett, E., Burgess, V., Dean, L., Lucas, A., Vale, G., and Whiten, A. (2017). Innovation and social transmission in experimental micro-societies: exploring the scope of cumulative culture in young children. Philos. Trans. R. Soc. Lond. B Biol. Sci. *372*, 20160425. Mesoudi, A., and Thornton, A. (2018). What is cumulative cultural evolution? Proc. R. Soc. B *285*, 20180712.

Miu, E., Gulley, N., Laland, K.N., and Rendell, L. (2018). Innovation and cumulative culture through tweaks and leaps in online programming contests. Nat. Commun. *9*, 2321.

Miu, E., Gulley, N., Laland, K.N., and Rendell, L. (2020). Flexible learning, rather than inveterate innovation or copying, drives cumulative knowledge gain. Sci. Adv. 6, eaaz0286.

Morgan, T.J., Uomini, N.T., Rendell, L.E., Chouinard-Thuly, L., Street, S.E., Lewis, H.M., Cross, C.P., Evans, C., Kearney, R., de la Torre, I., et al. (2015). Experimental evidence for the coevolution of hominin tool-making teaching and language. Nat. Commun. *6*, 6029.

Nicolakakis, N., Sol, D., and Lefebvre, L. (2003). Behavioural flexibility predicts species richness in birds, but not extinction risk. Anim. Behav. *65*, 445–452.

Oswalt, W.H. (1976). An Anthropological Analysis of Food-Getting Technology (Wiley Interscience).

Powell, A., Shennan, S., and Thomas, M.G. (2009). Late Pleistocene demography and the appearance of modern human behavior. Science 324, 1298–1301.

Richter, J.N., Hochner, B., and Kuba, M.J. (2016). Pull or push? Octopuses solve a puzzle problem. PLoS One 11, e0152048.

Sakura, O., and Matsuzawa, T. (1991). Flexibility of wild chimpanzee nut-cracking behaviour using stone hammers and anvils: an experimental analysis. Ethology *87*, 237–248.

Sanz, C.M., and Morgan, D.B. (2007). Chimpanzee tool technology in the Goualougo Triangle, Republic of Congo. J. Hum. Evol. *52*, 420–433.

Sanz, C.M., and Morgan, D.B. (2010). The complexity of chimpanzee tool-use behaviors. In The Mind of the Chimpanzee: Ecological and Experimental Perspectives, E.V. Lonsdorf, S.R. Ross, and T. Matsuzawa, eds. (University of Chicago Press), pp. 127–140.

Schofield, D.P., McGrew, W.C., Takahashi, A., and Hirata, S. (2018). Cumulative culture in nonhumans: overlooked findings from Japanese monkeys? Primates *59*, 113–122.

Seed, A.M., Call, J., Emery, N.J., and Clayton, N.S. (2009). Chimpanzees solve the trap problem when the confound of tool-use is removed. J. Exp. Psychol. Anim. Behav. Process. *35*, 23.

Shumaker, R.W., Walkup, K.R., and Beck, B.B. (2011). Animal Tool Behavior: The Use and Manufacture of Tools by Animals (JHU Press).

Sol, D., and Lefebvre, L. (2000). Behavioural flexibility predicts invasion success in birds introduced to New Zealand. Oikos *90*, 599–605.

Sol, D., Timmermans, S., and Lefebvre, L. (2002). Behavioural flexibility and invasion success in birds. Anim. Behav. *63*, 495–502.

Sousa, C., Biro, D., and Matsuzawa, T. (2009). Leaf-tool use for drinking water by wild chimpanzees (*Pan troglodytes*): acquisition





patterns and handedness. Anim. Cogn. 12, 115–125.

Sugiyama, Y. (1997). Social tradition and the use of tool-composites by wild chimpanzees. Evol. Anthropol. *6*, 23–27.

Tennie, C., Call, J., and Tomasello, M. (2009). Ratcheting up the ratchet: on the evolution of cumulative culture. Philos. Trans. R. Soc. Lond. B Biol. Sci. *364*, 2405–2415.

Tomasello, M. (1994). The question of chimpanzee culture. In Chimpanzee Cultures, R. Wrangham, W.C. McGrew, F.B. de Waal, and P.G. Heltne, eds. (Harvard University Press), pp. 301–318.

Tomasello, M., Kruger, A.C., and Ratner, H.H. (1993). Cultural learning. Behav. Brain Sci. *16*, 495–511.

van Leeuwen, E.J.C., Cronin, K.A., Schütte, S., Call, J., and Haun, D.B.M. (2013). Chimpanzees (Pan troglodytes) flexibly adjust their behaviour in order to maximize payoffs, not to conform to majorities. PLoS One 8, e80945. van Leeuwen, E.J.C., and Call, J. (2017). Conservatism and "copy-if-better" in chimpanzees (*Pan troglodytes*). Anim. Cogn. *20*, 575–579.

van Leeuwen, E.J., Cronin, K.A., and Haun, D.B. (2018). Population-specific social dynamics in chimpanzees. Proc. Natl. Acad. Sci. U S A *115*, 11393–11400.

van Schaik, C.P. (2003). Local traditions in orangutans and chimpanzees: social learning and social tolerance. In The Biology of Traditions, D.M. Fragaszy and S. Perry, eds. (Cambridge University Press), pp. 297–328.

Völter, C.J., and Call, J. (2014). The cognitive underpinnings of flexible tool use in great apes. J. Exp. Psychol. Anim. Learn. Cogn. 40, 287.

Von Bayern, A.M., Heathcote, R.J., Rutz, C., and Kacelnik, A. (2009). The role of experience in problem solving and innovative tool use in crows. Curr. Biol. *19*, 1965–1968.

Watson, S.K., Lambeth, S.P., Schapiro, S.J., and Whiten, A. (2018). Chimpanzees prioritise social information over pre-existing behaviours in a



iScience

Article

Whiten, A. (2017). Social learning and culture in child and chimpanzee. Annu. Rev. Psychol. *68*, 129–154.

Whiten, A., Goodall, J., McGrew, W.C., Nishida, T., Reynolds, V., Sugiyama, Y., Tutin, C.E.G., Wrangham, R.W., and Boesch, C. (1999). Cultures in chimpanzees. Nature *399*, 682.

Whiten, A., Goodall, J., McGrew, W.C., Nishida, T., Reynolds, V., Sugiyama, Y., Tutin, C.E.G., Wrangham, R.W., and Boesch, C. (2001). Charting cultural variation in chimpanzees. Behaviour *138*, 1481–1516.

Wright, T.F., Eberhard, J.R., Hobson, E.A., Avery, M.L., and Russello, M.A. (2010). Behavioral flexibility and species invasions: the adaptive flexibility hypothesis. Ethol. Ecol. Evol. 22, 393–404.

Yamamoto, S., Humle, T., and Tanaka, M. (2013). Basis for cumulative cultural evolution in chimpanzees: social learning of a more efficient tool-use technique. PLoS One *8*, e55768. iScience, Volume 24

Supplemental Information

Chimpanzees' behavioral flexibility, social tolerance, and use of tool-composites in a progressively challenging foraging problem Rachel A. Harrison, Edwin J.C. van Leeuwen, and Andrew Whiten

Supplemental Information

Supplemental Results

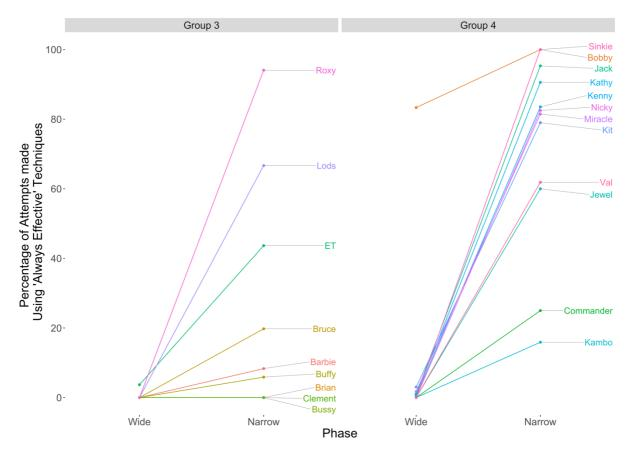


Figure S1: Observed percentages of 'Always Effective' attempts in the 'Wide' and 'Narrow' tube phases, labelled by individual. *Related to Figure 2.*

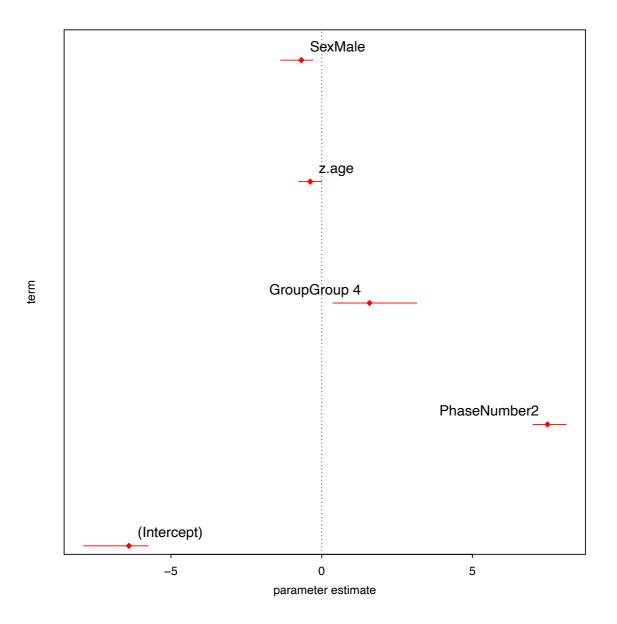


Figure S2: Model stability check. Related to Table 3.

Lines indicate the range of parameter estimates based on sequential removal (with replacement) of single subjects and re-running the model (red diamonds represent estimates based on full sample). The obtained estimate-ranges are judged to be reasonably stable, with both "Group" and "PhaseNumber" consistently indicating significant influence on the response variable in the same direction.

Group	Individual	Wide tube	phase	Narrow tu	be phase	Restricted Scaffolded	
		1st preferred technique (no. of attempts; % of attempts)	2nd preferred technique (no. of attempts; % of attempts)	1st preferred technique (no. of attempts; % of attempts)	2nd preferred technique (no. of attempts; % of attempts)	1st preferred technique (no. of attempts; % of attempts)	2nd preferred technique (no. of attempts; % of attempts)
Group 3	Brian	Hand dip (258; 100%)		Hand dip (9; 100%)		Cloth dip (7; 28%)	Hand dip (5; 20%)
	Clement	Hand dip (9; 53%)	Cloth drop (5; 29%)	Hand dip (1; 100%)		Hand dip (1; 100%)	
	Bussy	Hand dip (9; 100%)		Hand dip (2; 100%)		Cloth retrieve (1; 100%)	
	Buffy	Cloth dip (60; 85%)	Hand dip (5; 7%)	Cloth dip (14; 82%)	Hand dip (2; 11%)	Stick retrieve (6; 54%)	Cloth dip / Stick dip (2; 18%)
	Roxy	Hand dip (979; 100%)		Stick dip (281; 92%)	Hand dip (11; 4%)	Hand dip (2; 67%)	Stick drop (1; 33%)
	ET	Hand dip (26; 96%)	Stick drop (1; 4%)	Hand dip (37; 52%)	Stick dip (19; 27%)	Stick dip (13; 37%)	Hand dip (11; 31%)
	Barbie	Cloth drop (63; 53%)	Hand dip (37; 31%)	Hand dip (7; 58%)	Cloth dip (4; 33%)		
	Bruce	Hand dip (664; 92%)	Cloth drop (25; 3%)	Cloth dip (29; 33%)	Hand dip (25; 29%)	Cloth retrieve (6; 43%)	Stick retrieve (4; 29%)
	Lods	Hand dip (365; 76%)	Cloth drop (34; 7%)	Stick dip (5; 56%)	Hand dip (3; 33%)	Stick dip (28; 80%)	Stick drop (4; 11%)
Group 4	Commander	Hand dip (42; 29%)	Cloth dip (35; 24%)	Paper dip (2; 50%)	Cloth dip / Stick retrieve (1; 25%)		

Table S1: Top two most frequently attempted techniques by each individual in each phase. Always Effective techniques are shown in bold. *Related to Tables 1 and 2.*

Val	Cloth dip (241; 72%)	Cloth drop (55; 16%)	Stick dip (52; 54%)	Cloth dip (30; 31%)	Coconut husk dip / Coconut husk retrieve (1; 50%)	
Nicky	Cloth mouth drop (132; 35%)	Paper dip (51; 14%)	Stick dip (63; 79%)	Cloth dip (9; 11%)	Stick dip (32; 94%)	Stick retrieve / plastic wrapper dip (1; 3%)
Sinkie	Cloth dip (11; 85%)	Cloth drop (2; 15%)	Stick dip (3; 75%)	Stick drop (1; 25%)	Stick retrieve (1; 100%)	
Bobby	Stick dip (4; 67%)	Hand dip / Stick drop (1; 17%)	Stick dip (6; 100%)		Stick retrieve (1; 100%)	
Kit	Hand dip (24; 73%)	Cloth dip (4; 12%)	Stick dip (73; 61%)	Hand dip (11; 9%)	Stick dip (3; 100%)	
Jack	Hand dip (94; 97%)	Cloth dip / Paper retrieve / Stick dip (1; 1%)	Stick dip (2031; 89%)	Cloth dip (46; 2%)	Stick dip (909; 98%)	Stick retrieve (5; 0.5%)
Kathy	Hand dip (138; 97%)	Cloth dip (2; 1%)	Stick dip (600; 75%)	Stick retrieval cloth (40; 5%)	Stick dip (20; 80%)	Stick retrieval fruit shell (2; 8%)
Kambo	Cloth drop (64; 45%)	Cloth mouth drop (51; 36%)	Cloth dip (17; 39%)	Cloth retrieve (16; 36%)		
Miracle	Cloth mouth drop (20; 34%)	Hand dip (17; 29%)	Stick dip (15; 56%)	Cloth dip (5; 19%)	Stick dip (54; 87%)	Stick retrieve (4; 6%)
Kenny	Hand dip (166; 86%)	Cloth drop (19; 10%)	Stick dip (127; 80%)	Hand dip (18; 11%)	Stick dip (78; 99%)	Coconut husk dip (1; 1%)
Jewel	Hand dip (95; 100%)		Stick retrieve (5; 50%)	Hand dip (4; 40%)		

Table S2: Tool-composite attempts in the 'Narrow Restricted' phase made using novel tool materials. *Related to Tables 1 and 2.*

Individual	Attempted technique	Latency (from beginning of	Success
	(number of attempts)	'Narrow Restricted' phase)	
		hh:mm:ss	
Jack	Straw push and retrieve (x1)	00:03:45	Yes
Jack	Plastic wrapper push and	00:37:22	No
	retrieve (x2)		
Jack	Plastic wrapper retrieve (x3)	00:43:07	Yes
			(once)
Miracle	Straw push and retrieve (x1)	04:43:22	No
Kathy	Fruit shell retrieve (x2)	04:59:49	No

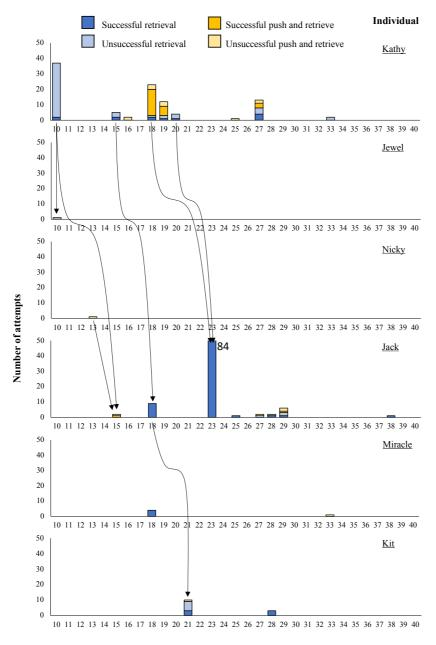
Table S3: Chimpanzees' interactions with the scaffolded solution of a stick and piece of cloth pre-inserted into the tube. *Related to Tables 1 and 2.*

Individual	Individual's exposure to scaffolding	Interaction with scaffolding
Brian	First exposure	Pulls at end of cloth, which is protruding from top of tube. Does not interact with stick.
	Second exposure	Removes stick from tube (without cloth) and gets juice from it (<i>stick retrieve</i> technique).
	Third exposure	Removes stick from tube (without cloth). Unclear if he gets juice from it (<i>stick retrieve</i> technique).
	Fourth exposure	Pulls on stick to retrieve stick and cloth from tube, gets juice from both and then discards.
Bruce	First exposure	Pulls at end of cloth, which is protruding from top of tube. Then pulls at stick but does not remove from tube. Finally pulls cloth off stick and discards it (without getting any juice).
ET	First exposure	Manipulates stick inside tube but does not retrieve stick or cloth. Eventually removes stick from tube (without cloth) and gets juice from it (<i>stick retrieve</i> technique).
	Second exposure	Pulls on end of cloth to retrieve stick and cloth from tube, gets juice from both, then spends time detaching cloth from stick.

Table S4: A summary of tool-use in a potential foraging context observed duringeight hours of observational data collection in each group. *Related to Tables 1 and*2.

Group	Tool material	Action	Instances observed	Individuals performing
Group 3	Stick	Scratching ground	1	Bruce
	Stick	Reaching under enclosure fence	2	Bruce, ET
Group 4	Stick	Scratching ground	11	Bobby (10 instances), Kenny (1 instance)
	Stick	Reaching under enclosure fence	2	Kenny
	Stick	Probing faeces	1	Nicky

Tool-use in display or self-grooming is not included.



Hour of testing (hour 10 onwards)

Figure S3: The emergence of tool composite techniques amongst six individuals in Group 4 in the Narrow and Narrow Restricted phases. *Related to Tables 1 and 2.*

Successful and unsuccessful attempts at 'retrieval' and 'push and retrieve' techniques are shown across the 30 hours of testing following the emergence of such techniques. Potential observations by one individual of another attempting tool-composite techniques (instances in which the observer was within 5 metres of the task during an attempt) are represented by arrows connecting the observed session with the next tool composite technique attempted by the observer. All potential observations are represented, whether or not they preceded the observer's first tool-composite attempt. Sessions in which the number of tool composite attempts exceeded 50 are labelled with the number of attempts.

Transparent Methods

Ethical statement

Ethical approval for this study was received from the University of St Andrews School of Psychology and Neuroscience Ethics Committee. In addition, the study was approved by the Chimfunshi Research Advisory Board. The research was carried out in accordance with the guidelines of the Association for the Study of Animal Behaviour.

Subjects and study site

Subjects were 22 chimpanzees housed in two separate groups ('Group 3' and 'Group 4': see Table 1 for details) at the Chimfunshi Wildlife Orphanage (CWO) in northern Zambia. The groups are housed in 47 acre (Group 3) and 62 acre (Group 4) forested enclosures. Chimpanzees in Groups 3 and 4 are able to hear the other group, and there is a stretch of fence line (approx. 3m) where it is possible for chimpanzees from the two groups to see one another (note that the artificial foraging task could not be observed by members of the other group). Chimpanzees at CWO sleep outside overnight, and come indoors for feeding once a day between 11:30 and 13:30. While CWO houses multiple groups with which it is possible to conduct research, the two groups in the current paper were selected due to their size (Group 3: N=10, with N=9 participating in the current study, Group 4: N=12), as it was judged that all group members would be able to have an opportunity to interact with the task, while other groups at CWO are much larger, increasing the likelihood of the task being monopolised by only a subset of the group. In addition, at the time of the study, the two groups in the current paper were the most consistent in all group members entering the indoor enclosure for feeding once a day, providing regular opportunities for keepers or RH to safely

enter their outdoor enclosure to fit and adjust the task, and retrieve tool materials when necessary.

Behavioural flexibility task - Apparatus

Echoing the earlier studies of Lehner et al. (2011) and Harrison and Whiten (2018) two polycarbonate tubes provided the two stages of the task. The first ('wide') tube measured 30cm tall with a 10cm diameter, and the second ('narrow') tube measured 30cm tall with a 5cm diameter. These tubes were bolted to a mesh door attached to the chimpanzees' indoor facility, facing out into their enclosure, and could be filled with diluted juice reward and emptied by the experimenter through the mesh. The task was presented in part of the enclosure where it was not possible for chimpanzees from either group to observe individuals from the other group.

Alongside the tubes, chimpanzees were provided with a selection of tool materials comprising plain sticks, straw, leafy sticks (most frequently bamboo which grows throughout the sanctuary), strips of cloth, and strips of paper. These tool materials were dropped into the enclosure beside the apparatus at the start of each session. Sufficient amounts of each material were provided at the beginning of each session for all group members to use them if they chose; however, it was not possible to prevent chimpanzees from removing materials from the immediate testing area, though these remained within the chimpanzees' enclosure. As fresh materials were provided at the start of each session, materials could also accumulate in the testing area across sessions. Chimpanzees could also use any materials found within their enclosure to attempt the task, and could also use food provided as part of their diet to attempt the task. The use of sugar cane as an absorbent material (specifically, the internal fibrous part of the cane, which could be chewed and was absorbent) occurred in both groups. This sugar cane was provided to chimpanzees by CWO staff as part of their regular diet.

Table S5. Transparent Methods: Demographic and Rearing Information of theChimpanzees.

Group 3

(N = 10)

Individual	Sex	Year of birth (age at time of testing)	Age category*	Mother (if present in group)	Origin	Rearing
Brian	М	1994 (21)	Adult	group)	Wild-born	Hand-
						raised
Clement	М	1993 (22)	Adult		Wild-born	Hand-
						raised
Bussy	М	2004 (11)	Subadult	Barbie	Captive-	Mother (in
					born	group)
Buffy	F	1985 (30)	Adult		Wild-born	Hand-
						raised
Roxy	F	1995 (20)	Adult		Wild-born	Hand-
						raised
ET	F	1995 (20)	Adult		Wild-born	Hand-
						raised
Barbie	F	1995 (20)	Adult		Wild-born	Hand-
						raised
Bruce	М	2009 (5)	Juvenile	Barbie	Captive-	Mother (in
					born	group)
Lods	F	2010 (5)	Juvenile	Mother	Captive-	Mother (in
				deceased	born	group)
Brent	F	2014 (1)	Infant	Barbie	Captive-	Mother (in
					born	group)

*Age categories following Reynolds (2005), with behavioural characteristics considered in addition to age in years. Note that infant Brent was too young to participate in the current study.

Group 4

(N = 12)

Individual	Sex	Year of birth (age	Age	Mother (if	Origin	Rearing
		at time of testing)	category*	present in		
				group)		
Commander	М	2001 (14)	Adult		Wild-	Hand-
					born	raised
Val	М	2000 (15)	Adult		Wild-	Hand-
					born	raised
Nicky	М	1991 (24)	Adult		Wild-	Hand-
					born	raised
Sinkie	М	1994 (21)	Adult		Wild-	Hand-
					born	raised
Bobby	М	1993 (22)	Adult		Wild-	Hand-
					born	raised
Kit	М	2005 (10)	Subadult	Kambo	Captive-	Mother (in
					born	group)
Jack	М	2008 (7)	Juvenile	Mother	Captive-	Mother (in
				deceased	born	group)
Kathy	F	1999 (16)	Adult		Wild-	Hand-
					born	raised
Kambo	F	1996 (19)	Adult		Wild-	Hand-
					born	raised
Miracle	F	2000 (15)	Adult		Captive-	Hand-
					born	raised
Kenny	М	2011 (4)	Infant	Kambo	Captive-	Mother (in
					born	group)
Jewel	М	2013 (2)	Infant	Mother	Captive-	Hand-
				deceased	born	raised
				Kathy (adoptive		
				mother)		

*Age categories following Reynolds (2005), with behavioural characteristics considered in addition to age in years

Behavioural flexibility task - Procedure

In the first stage of the study ('Wide Tube' phase), chimpanzees were provided with the wide tube, filled with diluted juice to a depth of around 7cm. This was presented alongside the aforementioned selection of tool materials. The apparatus remained fitted within the chimpanzees' enclosure 24 hours a day during the testing period, but was filled with juice reward for only 10 hours of testing in total. Testing sessions lasted between one and three hours, and up to two sessions were held per day: in the morning prior to the chimpanzees' indoor feeding at 11:30 and in the afternoon post-feeding after 13:30, when the chimpanzees were released back into their outdoor enclosure. Chimpanzees had access to the task within their enclosure as a group. The tube was refilled with reward by the experimenter during testing when the chimpanzees had emptied it, and was emptied of reward by the experimenter at the end of each testing session.

In the second stage ('Narrow Tube' phase), only the narrow tube was presented, alongside the same selection of tool materials. The tube was filled with reward for 20 hours of testing, again in sessions lasting between one and three hours. The narrow tube prevented chimpanzees from inserting their hands into the tube in order to solve the task.

The third stage of testing differed for Groups 3 and 4, in response to the chimpanzees' behaviour in the previous two stages. Group 4 had responded to the 'Narrow Tube' phase with the use of innovative, tool-composite techniques, and so, as in Lehner et al. (2011), we removed tool materials which were being used successfully in order to test for further potential flexibility and technique modification. Group 4 was therefore provided with the narrow tube for a further 10 hours, but was no longer provided with cloth or sugar cane (part of the chimpanzees' diet provided occasionally by their keepers), two absorbent materials

used successfully by the group as components of tool-composite techniques in the previous phase (this intervention formed the 'Narrow Restricted' phase).

Group 3 had limited success in the 'Narrow tube' phase, and did not show extensive use of tool-composite techniques, so we provided scaffolding towards such a technique that had emerged in Group 4 in a manner similar to a previous study with zoo-housed chimpanzees (Harrison & Whiten, 2018). Group 3 was therefore provided with the narrow tube with a plain stick with a piece of cloth tied to the end inserted into the tube prior to the start of each session (this intervention formed the 'Narrow Scaffolded' phase).

Behavioural flexibility task - data collection and coding

Chimpanzees' responses to the task were video recorded while the experimenter (RH) narrated chimpanzees' actions as well as the identity and presence of other individuals in the task area. The video and narration were later coded together by RH. The identity, tool material choice, action and success of individuals attempting the task were coded for each attempt. The presence of other individuals at the task or in the task area, and their distance from the task, was also coded from RH's narration for each attempt.

Tool material and action were the two variables which indicated what technique an individual had used, and thus formed the basis for the analysis of behavioural flexibility. A second coder who was blind to the study hypotheses coded 632 randomly selected attempts (approximately 5% of all attempts) for tool material and action. Inter-observer reliability was calculated using an unweighted Cohen's Kappa, revealing good agreement for both variables (tool material *K* = 0.97, action K = 0.81).

Techniques were classified as 'Always Effective' or 'Initially Effective' based upon their efficacy across the 'Wide' and 'Narrow Tube' phases. Techniques which involved inserting a hand into the tube were classified as 'Initially Effective', as while they could be used in the 'Wide Tube' phase, the width of the tube in the 'Narrow Tube' phases prevented their use.

Data analysis

Data were analysed in R (version 3.2.2, R Core Team, 2013) and RStudio (version 0.99.893, RStudio Team, 2015), using a generalised linear mixed model with a Laplace approximation (GLMM), via the function glmer in the R package lme4 (Bates et al., 2012). The impact of predictor variables upon the number of 'Always Effective' vs 'Initially Effective' technique attempts in the 'Wide Tube' and 'Narrow Tube' phases was assessed. The full model contained fixed effects for all variables of interest: the effect of Phase ('Wide Tube' vs. 'Narrow Tube'), Group (Group 3 vs Group 4), Sex (Male vs Female) and Age (scaled continuous variable) along with a random intercept and slope by Phase for each Individual (N=21), and was compared with a null model (containing only the random intercept and slope by Phase for each Individual). Both models were fitted using a binomial error structure due to the binary nature of the response variable (Effectiveness, with 'Initially Effective' attempts as the reference level) and a logit link function. The full model was assessed for stability by excluding individuals one at a time from the model and comparing the resulting parameter estimates with those obtained from using the entire data set. No influential cases were found to exist. See Figure S2 for illustration of model stability. Variance inflation factors were derived using the function vif in the R package car (Fox & Weisberg, 2019) and indicated no substantial collinearity between predictor variables (maximum VIF: 1.33).

Data were plotted using the R package ggplot2 (Wickham, 2016) and cowplot (Wilke, 2019). Model predictions were generated using the R package ggeffects (Lüdecke, 2018).

<u>Social tolerance – Coding social behaviours during the behavioural flexibility task</u>

All video records from the task were coded by RH with a specific focus upon social interactions relevant to social tolerance. Behaviours assumed to be 'positive' and 'negative' indicators of social tolerance were coded for. The behaviours coded for, along with their definitions, are provided in Table 2. A short review explaining the relevance of each behaviour to social tolerance is provided below. All individuals visible on these video records were included in the coding (i.e. interactions between individuals were coded whenever they were visible, not only when one individual was active at the task).

For each of these social behaviours, the time of occurrence, identity of the individual active at the task (or occupying the space directly in front of the task), the identity of the second individual involved, the type of behaviour, the direction of the behaviour (eg. individual A displaces individual B; individual A scrounges from individual B), and the identity of the individual active at the task following the behaviour were recorded. In addition, notes described pertinent details of the behaviour (e.g. for episodes of peering, the technique being observed by the peering individual was noted; for tool transfers the transfer was described in detail).

In addition, RH coded the video records to measure the amount of time each group spent at the task. This was a binary measure, recorded whenever at least one individual was present at the task (with 'at the task' meaning an individual was either sat at the mesh to which the task was attached, or visible sitting on the ground directly below the task). The measure of how long each group spent physically present at the task provides some context for the frequency of social behaviours observed, as such behaviours could only be recorded from this video record during times at which individuals were present at the task.

Aggression at the task

Aggression between individuals is likely to impede innovation (if the individual acting on the task is aggressively displaced by another chimpanzee), and may also impede the possibility of social learning (if the individual acting upon the task threatens or aggresses potential observers in order to maintain control of the task) (van Schaik, Deaner & Merrill, 1999). An artificial foraging task presents a monopolizable resource, potentially increasing the chance of aggressive conflict between individuals (Wittig & Boesch, 2003). Willingness to co-feed from a monopolizable food resource has been used as a measure of social tolerance, with bonobos (considered a more socially tolerant species) being more likely to co-feed than chimpanzees, and showing no aggression during co-feeding, while aggressive interactions were observed (though rarely) in chimpanzees (Hare et al., 2007; but see Jaeggi et al., 2010; Cronin, de Groot & Stevens, 2015). The ability to access an artificial foraging task with infrequent or limited aggression may lead to greater success (as individuals can perform the task uninterrupted), and may also indicate a level of social tolerance through the ability to co-feed at a monopolizable resource.

Displacement

Displacements, (also termed 'approach-retreat' or supplant interactions), are often used as a means of assessing dominance hierarchies in non-human animals (Silk et al., 2010; Sicotte, 2002; Alados & Escos, 1992; Boyd & Silk, 1983; Seyfarth, 1976; Rowell, 1974), with higher-ranking individuals more likely to succeed in displacing lower-ranking individuals. While it is the direction, symmetry, and response to displacements, rather than their frequency, that is often referred to in studies of social tolerance (e.g. Sapolsky & Share, 2004), van Schaik (2003) predicts that individuals in socially intolerant groups will be more likely to be displaced from a foraging bout, suppressing their opportunity to innovate. Similarly, Horner (2010) suggests that social tolerance facilitated chimpanzees' close observation of demonstrators and subsequent acquisition of a novel tool-use behaviour (reported in Whiten, Horner & de Waal, 2005), as tolerance allowed observers to approach and observe without displacing the demonstrator.

Concurrent action

If individuals are sufficiently socially tolerant to share close proximity at a foraging site, the opportunity arises for concurrent action (defined in our study as two or more individuals acting upon the task at once, i.e. making simultaneous but separate attempts, or rapidly alternating attempts). This was possible due to the group testing situation, and due to the nature of the task, which was monopolizable but also amenable to concurrent action if individuals positioned themselves on either side of the tube. In a study conducted with the same groups of chimpanzees at CWO, Cronin et al. (2014) presented dyads of group-members with a task in which a tray containing food rewards hung within a mesh tower. By sitting on top of the tower and pulling on two chains, chimpanzees could lift the tray towards themselves and retrieve the reward. In order to have the opportunity to solve the task collaboratively, individuals would have to both occupy the 1m² panel on top of the tower, and their willingness to do this provides some idea of their ability to concurrently attempt to gain a food reward while in close spatial proximity to one another. Cronin et al. (2014b) found that individuals simultaneously occupied the tower for an average of 11.2% of sessions (or, 1.2 minutes of each 10-minute session), and time spent together on the tower was positively correlated with a dyad's proximity-based social network association index. Cronin et al. (2014b) also found that monopolization of the task was common, with 80% of sessions being entirely monopolized by one partner in a dyad. These results indicate that concurrent action at an artificial foraging task may be relatively rare, but the correlation between a dyad's time spent together on the tower and association index based on free-roaming daily activities implies that a

certain level of inter-individual tolerance is required in order for this to occur, which may make concurrent action a useful indicator of social tolerance.

<u>Coaction</u>

Coaction has been observed in experimental studies of chimpanzee social learning (Horner, Whiten, Flynn & de Waal, 2006; Horner, 2010), and in wild chimpanzees (McGrew, 1977; Sanz & Morgan, 2013) and captive capuchins (Westergaard & Fragaszy, 1987), and describes the situation in which an observer touches the tool or hand of an individual performing a behaviour (Visalberghi & Fragaszy, 1990). Fragaszy and Visalberghi (1990) suggest that coaction requires a high level of social tolerance, and it is thought to facilitate social learning.

Peering

For some primate species, peering (attentive, close-range observation) has been argued to be an important means of acquiring information socially, with wild infant orangutans peering more at their mother when she fed on less-familiar foods which required a greater complexity of processing (Schuppli et al., 2016). Infants then spent more time exploring foods that they had peered at their mother eating. Schuppli et al. (2016) also found that peering decreased as young orangutans became more competent (and so, required less social information). Along with a general reduction in peering behaviour, as juveniles aged, they began to direct a greater proportion of their peering towards individuals other than their mother, allowing them to acquire information beyond that which observing their mother could provide (Schuppli et al., 2016). Yamanashi et al. (2016) found that providing an artificial foraging task to captive chimpanzees elicited peering behaviour, particularly in an infant, who, like the wild orangutans studied by Schuppli et al. (2016), showed selectivity in his peering, tending to peer more at adults following his failed attempts than following successful attempts. Peering therefore appears to be a means, at least in part, of acquiring social information, and so may have allowed individuals to acquire new solutions to the task, improving performance. Peering may also be an indicator of social tolerance, as in order to peer closely at another's actions, individuals must be in close proximity at the task.

Tolerated scrounging

McGrew and Feistner (1992) suggested that tolerated scrounging (the theft of food with little or no resistance from the owner) is the most common form of food sharing in chimpanzees, and primarily occurs between mother and offspring. In the wild, infant chimpanzees scrounge nut kernels, primarily from their mothers (Inoue-Nakamura & Matsuzawa, 1997). Scrounging has also been argued to facilitate social learning (Caldwell & Whiten, 2003), with common marmosets that had the opportunity to scrounge from a demonstrator during an artificial foraging task more likely to acquire the demonstrated behaviour than those that were only able to observe and not scrounge. We interpret tolerated scrounging as a positive indicator of social tolerance, as it indicates individuals were in close proximity during a foraging bout, and demonstrates tolerance on the part of the individual that has produced the resource being scrounged (at least when this individual is the more dominant of the two, as in mother-offspring scrounging). It should be noted that other authors (Horner, 2010) have suggested that 'excessive' scrounging might discourage proficient individuals from performing a behaviour, and argue that social tolerance might be indexed by limited scrounging.

Tool transfers

Tool transfer is defined by Pruetz and Lindshield (2012) as "the exchange of a resource between one dyad within an uninterrupted feeding or foraging bout". This definition does not require the transfer to be voluntary. Theft, passive and active transfers were all considered examples of tool transfer by Pruetz and Lindshield (2012), and transfers were further categorised by the extent to which

they were actively initiated by the possessor of a tool (following Boesch and Boesch, 1989). Musgrave et al. (2020) split tool transfers into two types – requested and unrequested, and then categorise them by the possessor's behaviour, ranging from prosocial 'requested active' or 'unrequested proactive' transfers, to 'requested passive' or 'unrequested tolerated taking', to 'requested hesitant' or 'unrequested stealing'.

Pruetz and Lindshield (2012) document ten cases of stick tool transfers amongst chimpanzees at Fongoli, Senegal. The authors suggest that there is a high incidence of both tool and food transfers at Fongoli, relative to other sites, and that this fits with expectations for a cohesive community, in which the average party size is more than 40% of the community (Pruetz & Bertolani, 2009). Tool transfers have also been documented in the Goualougo Triangle, Republic of Congo (Musgrave et al., 2016), primarily occurring between adult females and their immature offspring. The authors argue that these transfers constitute teaching, as the tool donors experienced a reduction in feeding events following the transfer, while recipients experienced an increase in feeding events following the transfer. A later study (Musgrave et al., 2020) compared transfer rates at Goualougo with Gombe, finding that transfers occur more frequently at Goualougo, and thus may be critical in supporting the use of complex tool sets at this site. Tool transfers may therefore be considered, along with peering, as a potential source of social information during a tool-based foraging bout. As Pruetz and Lindshield (2012) argue, tool transfers also indicate social tolerance between the donor and the recipient, and this may be why the majority of transfers observed by Musgrave et al. (2016; 2020) were between mother and offspring.

Table S6. Transparent Methods: Social behaviours recorded at the task, with the definition followed during video coding.

Behaviour	Coding definition
Aggression	Agonistic behaviour directed at another individual. Included physical contact aggression (eg. biting or hitting) and displays or threats if clearly directed toward another individual.
Displacement	An individual retreats spatially within 5 seconds of another individual approaching.
Co-action	An individual touches the acting individual's hand or part of a tool during use.
Concurrent action	Two or more individuals act upon the task at once (ie. making simultaneous but separate attempts, or rapidly alternating attempts)
Peering	An individual observes another for at least 5 seconds from a distance of less than 1 metre. The head movements of the peering individual follow the demonstrator's actions.
Scrounging	An individual gets juice reward as a result of another's action at the task (ie. the scrounger licks juice from the actor's tool item or hand after the actor has attempted the task)
	In cases where juice was retrieved from a tool, this is distinct from tool transfer in that during scrounging, the tool remains in the possession of the original owner.
	Instances in which absorbent materials were discarded by their owner and taken by an observer are categorised as scrounging.
Tool transfer	The exchange of a tool between two individuals. This included transfers in which one individual took a tool item out of the hands of another chimpanzee, and in which transfer occurred mid-attempt (individual A inserts item into tube, individual B immediately takes over attempt with A's inserted material). Instances in which an individual took an absorbent material that the owner had discarded are classed as scrounging.

<u>Supplementary descriptive results – social tolerance. Related to Table 4.</u>

Aggression at the task

In both groups, aggression was a relatively unusual social interaction at the task in comparison to the other social behaviours recorded, and only nine instances of aggression were recorded across both groups. In all cases of aggression, juveniles and infants were the recipients of aggression. Males were the aggressors in eight of the nine instances. In five cases, the aggressor was not the individual active at the task prior to the aggression, and in four cases, the aggressor was the individual already active at the task, suggesting that aggression was used both in attempting to retain control of the task, and in attempting to take control of the task.

Displacement

Displacement was more frequent in Group 3 than Group 4, with displacements occurring more than once per hour (1.71 occurrences per hour) in Group 3, and nearly once an hour (0.95 occurrences per hour) in Group 4. Combining data from both Group 3 and Group 4, juveniles (53%, 22/41 occurrences), adult females (19.5%, 8/41 occurrences), and infants (14.6%, 6/41 occurrences) were the classes most frequently displaced from the task. Both adult males and adult females were observed displacing others, and adults were the most frequent initiators of displacement (39%, 16/41 adult male occurrences, 39%, 16/41 adult female occurrences).

Concurrent action

Concurrent action was observed in both groups, but was observed more frequently in Group 4 than Group 3 (occurring 1.05 times per hour in Group 4, and 0.41 times per hour in Group 3). Four of five instances of concurrent action in Group 3 were between a juvenile male and an unrelated adult female, with the fifth instance being between the juvenile male and his mother. These instances occurred during the 'Wide Tube' phase, and in all cases the individuals alternated hand or cloth dipping attempts. In Group 4 the majority of instances of concurrent action included a juvenile or infant as one of the partners (86.4%, 19/22 occurrences), but only six of 22 instances (27%) were a mother-offspring partnership.

<u>Coaction</u>

Coaction was observed more frequently in Group 4 than in Group 3. Only two instances were observed in Group 3, both between an adult female and her offspring. In both cases, the female's infant and juvenile sons held either her hand or the cloth while she engaged in cloth dipping at the task. In Group 4, the majority of instances of coaction were between family members. In the majority of cases (84.6%, 11/13), the co-actor (the individual observing an attempt at the task) was an infant, and this meant that in the majority of cases the individual observing was younger than the individual acting on the task. In the majority of instances of coaction in Group 4, the observing individual touched or held a stick tool as the active individual attempted the task, with only one instance of coaction involving any other tool material.

Peering

Instances of peering were observed at a similar rate in both Group 3 and Group 4. In Group 3, only juveniles and infants were observed peering. These individuals most frequently peered at adult females (70.6%, 12/17 instances), but in only four of 17 instances (23.5%) was this peering towards family members. In Group 4, 20 of 28 instances (71.4%) of peering were by juveniles or infants, and as in Group 3, peering occurred towards both family and non-family members (25%, 7/28 instances of offspring towards mother, 10.7%, 3/28 instances between siblings, 64.3%, 18/28 instances between unrelated individuals).

Tolerated scrounging

Scrounging (in the current study: instances in which an individual obtained juice as a result of another's action at the task, either by licking the other's hand or tool, or by taking discarded absorbent materials) occurred more frequently in Group 4 than in Group 3 (1.14 times per hour of observation vs 0.08 times per hour of observation). Scrounging was only observed once in Group 3, in an incident in which a juvenile male licked juice from his mother's hand. In Group 4, 24 instances of scrounging were observed. The majority of these (58.3%, 14/24 cases) were instances in which one infant scrounged from his adoptive mother. Twenty-two of the 24 instances (91.6%) of scrounging observed in Group 4 were either juveniles or infants scrounging from older individuals, and in 18 of 24 cases (75%) the older individual was kin (16 mother-offspring, 2 siblings). In only two instances an older individual scrounged from a younger individual.

Tool transfers

In the current study, tool transfers were observed more frequently in Group 4 than Group 3 (0.33 incidents per hour of observation in Group 3 vs. 1.10 incidents per hour of observation in Group 4). Four tool transfers were observed in Group 3, and in three of these, a juvenile male was the recipient. The juvenile male took tools from both an unrelated adult female and his mother. The fourth instance of tool transfer in Group 3 was an adult female taking a stick from a juvenile female prior to beginning an attempt at the task.

Twenty-three tool transfers were observed in Group 4. All of these events involved a non-adult individual (infant, juvenile or subadult) as either owner or recipient of the tool being transferred. Six instances were transfers between mother-offspring pairs, and in all six such cases the infant was the recipient of the tool. In addition, there were four sibling transfers, but in these cases the transfer was not always in the direction of the younger sibling, with a subadult male taking a tool from his infant brother on one occasion.

Of the 23 tool transfers observed in Group 4, the majority (56.5%, 13/23) were between non-kin. These included four instances of infant males taking tools from unrelated adults (a male and a female). On three occasions, the same unrelated adult female took tools from the two infant males. This contrasts with Musgrave et al.'s (2016; 2020) findings in wild chimpanzees in the Goualougo Triangle, Republic of Congo, that the majority of tool transfers occur between mother-offspring dyads (with only 8 of 65 transfers reported in Musgrave et al., 2016, occurring between peers or from younger to older individuals).

The participation of non-adult individuals in the tool transfers in Group 4, as either owner or recipient of the tool, suggests two types of transfer in this group. The first (34.8%, 8/23 instances) are those in which an older, more dominant individual takes a tool from a younger individual, and the second (65.2%, 15/23 instances) are those in which an older, more dominant individual tolerates the actions of a younger, subordinate individual (analogous to 'tolerated taking' in Musgrave et al.'s, 2020, classification scheme, though note that we did not code for whether a tool transfer was requested by the recipient, which is required to meet Musgrave et al.'s criteria for active transfer of tools).

Supplementary Results: Technique repertoires. Related to Tables 1 and 2.

Individuals varied in the number of techniques (as defined in Tables 1 and 2) that they attempted across the three phases of the study. Individual's preferred techniques are shown in Supplementary Table S3. In Group 3, individuals used a mean of 4.11 techniques in the Wide tube phase (sd = 3.62, range = 1 - 11), 4.11 techniques in the Narrow tube phase (sd = 3.66, range = 1 - 12), and 3.88techniques in the Narrow Scaffolded phase (sd = 2.30, range = 1 - 7). In Group 4, individuals used a mean of 5.17 techniques in the Wide tube phase (sd = 2.72, range = 1 - 11), 7.25 techniques in the Narrow tube phase (sd = 5.63, range = 1 - 1) 20) and 2.89 techniques in the Narrow Restricted phase (sd = 2.09, range = 1 - 7). Mann-Whitney U tests indicated no significant difference in repertoire size between the two groups in either the Wide (Mann–Whitney U = 37.5, $n_1 = 9$, $n_2 = 12$, P =0.25 two-tailed) or Narrow (Mann–Whitney U = 33, $n_1 = 9$, $n_2 = 12$, P = 0.14 twotailed) tube phases. Narrow Scaffolded and Narrow Restricted phases were not compared as the experimental methodology differed between groups at this stage. A linear model indicated no effect of repertoire size in the Wide tube phase upon an individual's flexibility (the extent to which they increased their use of Always Effective techniques following the introduction of the Narrow tube) (F(1,19) = 0.52, p = 0.48). The percentage of attempts made using Always Effective techniques during the Wide tube phase also did not predict the extent to which individuals increased their use of Always Effective techniques in the Narrow tube phase (F(1,19) = 0.66, p = 0.42), indicating that individuals with experience of these techniques did not increase their use of them to a greater extent than those who had never used an Always Effective technique.

- Alados, C. L., & Escós, J. M. (1992). The determinants of social status and the effect of female rank on reproductive success in Dama and Cuvier's gazelles. *Ethology Ecology & Evolution*, 4(2), 151-164.
- Bates, D., Maechler, M., & Bolker, B. (2012). Ime4: Linear mixed-effects models using S4 classes. R package version 0.999999-0.
- Boesch, C., & Boesch, H. (1989). Hunting behavior of wild chimpanzees in the Tai National Park. American Journal of Physical Anthropology, 78(4), 547-573.
- Boyd, R., & Silk, J. B. (1983). A method for assigning cardinal dominance ranks. Animal Behaviour, 31(1), 45-58.
- Caldwell, C. A., & Whiten, A. (2003). Scrounging facilitates social learning in common marmosets, Callithrix jacchus. *Animal Behaviour*, 65(6), 1085-1092.
- Cronin, K. A., De Groot, E., & Stevens, J. M. (2015). Bonobos show limited social tolerance in a group setting: A comparison with chimpanzees and a test of the relational model. *Folia Primatologica*, *86*(3), 164-177.
- Cronin, K. A., Pieper, B. A., van Leeuwen, E. J., Mundry, R., & Haun, D. B. (2014). Problem solving in the presence of others: how rank and relationship quality impact resource acquisition in chimpanzees (Pan troglodytes). *PloS one*, *9*(4), e93204.
- Fox, J., & Weisberg, S. (2019). An R Companion to Applied Regression, Third edition. Sage, Thousand Oaks CA.
- Fragaszy, D. M., & Visalberghi, E. (1990). Social processes affecting the appearance of innovative behaviors in capuchin monkeys. *Folia Primatologica*, *54*(3-4), 155-165.
- Hare, B., Melis, A. P., Woods, V., Hastings, S., & Wrangham, R. (2007). Tolerance allows bonobos to outperform chimpanzees on a cooperative task. *Current Biology*, 17(7), 619-623.

- Harrison, R. A., & Whiten, A. (2018). Chimpanzees (*Pan troglodytes*) display limited behavioural flexibility when faced with a changing foraging task requiring tool use. *PeerJ*, 6, e4366.
- Horner, V. (2010). The cultural mind of chimpanzees: how social tolerance can shape the transmission of culture. In E. V. Lonsdorf, S. R. Ross & T.
 Matsuzawa (Eds.) The Mind of the Chimpanzee: Ecological and Experimental Perspectives, (pp.101-115). Chicago: University of Chicago Press.
- Horner, V., Whiten, A., Flynn, E., & de Waal, F. B. (2006). Faithful replication of foraging techniques along cultural transmission chains by chimpanzees and children. *Proceedings of the National Academy of Sciences*, 103(37), 13878-13883.
- Inoue-Nakamura, N., & Matsuzawa, T. (1997). Development of stone tool use by wild chimpanzees (Pan troglodytes). *Journal of Comparative Psychology*, *111*(2), 159.
- Jaeggi, A. V., Stevens, J. M., & van Schaik, C. P. (2010). Tolerant food sharing and reciprocity is precluded by despotism among bonobos but not chimpanzees. *American Journal of Physical Anthropology*, *143*(1), 41-51.
- Lehner, S. R., Burkart, J. M., & van Schaik, C. P. (2011). Can captive orangutans (*Pongo pygmaeus abelii*) be coaxed into cumulative build-up of techniques?. *Journal of Comparative Psychology*, 125(4), 446.
- Lüdecke D (2018). ggeffects: Tidy Data Frames of Marginal Effects from Regression Models. Journal of Open Source Software, 3(26), 772.
- McGrew, W. C. (1977). Socialization and object manipulation of wild chimpanzees. In F.E. Poirer, S. Chevalier-Skolnikoff (Eds.), *Primate Bio-social Development: Biological, Social and Ecological Determinants*, (pp. 261-288).

- McGrew, W. C., & Feistner, A. T. (1992). Two nonhuman primate models for the evolution of human food sharing: chimpanzees and callitrichids. In J. H.
 Barkow, L. Cosmides, J. Tooby (Eds.) *The Adapted Mind: Evolutionary Psychology and the Generation of Culture*, (pp. 229-243). Oxford, UK: Oxford University Press
- Musgrave, S., Lonsdorf, E., Morgan, D., Prestipino, M., Bernstein-Kurtycz, L., Mundry, R., & Sanz, C. (2020). Teaching varies with task complexity in wild chimpanzees. *Proceedings of the National Academy of Sciences*, 117(2), 969-976.
- Musgrave, S., Morgan, D., Lonsdorf, E., Mundry, R., & Sanz, C. (2016). Tool transfers are a form of teaching among chimpanzees. *Scientific Reports*, 6, 34783.
- Pruetz, J. D., & Bertolani, P. (2009). Chimpanzee (Pan troglodytes verus) behavioral responses to stresses associated with living in a savanna-mosaic environment: implications for hominin adaptations to open habitats. *PaleoAnthropology*, 252.
- Pruetz, J. D., & Lindshield, S. (2012). Plant-food and tool transfer among savanna chimpanzees at Fongoli, Senegal. *Primates*, *53*(2), 133-145
- R Core Team (2013). R: A language and environment for statistical computing. R Foundation for Statistical Computing, Vienna, Austria. URL <u>http://www.R-project.org/</u>.
- Reynolds, V. (2005). The chimpanzees of the Budongo forest: Ecology, behaviour and conservation. OUP, Oxford.
- Rowell, T. E. (1974). The concept of social dominance. *Behavioral Biology*, *11*(2), 131-154.
- RStudio Team. (2015). RStudio: integrated development for R. RStudio, Inc., Boston, MA URL http://www.rstudio.com

- Sanz, C. M., & Morgan, D. B. (2013). Ecological and social correlates of chimpanzee tool use. *Philosophical Transactions of the Royal Society of London B: Biological Sciences*, 368(1630), 20120416.
- Sapolsky, R. M., & Share, L. J. (2004). A pacific culture among wild baboons: its emergence and transmission. *PLoS biology*, *2*(4), e106.
- Schuppli, C., Meulman, E. J., Forss, S. I., Aprilinayati, F., van Noordwijk, M. A., & van Schaik, C. P. (2016). Observational social learning and socially induced practice of routine skills in immature wild orang-utans. *Animal Behaviour*, 119, 87-98.
- Seyfarth, R. M. (1976). Social relationships among adult female baboons. *Animal Behaviour*, 24(4), 917-938.
- Sicotte, P. (2002). The function of male aggressive displays towards females in mountain gorillas. *Primates*, 43(4), 277-289.
- Silk, J. B., Beehner, J. C., Bergman, T. J., Crockford, C., Engh, A. L., Moscovice, L. R., Wittig, R. M., Seyfarth, R. M. & Cheney, D. L. (2010). Strong and consistent social bonds enhance the longevity of female baboons. *Current Biology*, 20(15), 1359-1361.
- van Schaik, C. P. (2003). Local traditions in orangutans and chimpanzees: Social learning and social tolerance. In: D. M. Fragaszy, S. Perry (Eds.) *The Biology of Traditions* (pp.297 – 328). Cambridge, UK: Cambridge University Press.
- van Schaik, C. P., Deaner, R. O., & Merrill, M. Y. (1999). The conditions for tool use in primates: implications for the evolution of material culture. *Journal of Human Evolution*, 36(6), 719-741.
- Visalberghi, E. & Fragaszy, D.M. (1990). Do monkeys ape? In: Parker ST, Gibson KR (Eds.) "Language" and intelligence in monkeys and apes: comparative and developmental perspectives. (pp. 247 – 273) Cambridge, UK: Cambridge University Press

- Westergaard, G. C., & Fragaszy, D. M. (1987). The manufacture and use of tools by capuchin monkeys (Cebus apella). *Journal of Comparative Psychology*, 101(2), 159.
- Whiten, A., Horner, V., & De Waal, F. B. (2005). Conformity to cultural norms of tool use in chimpanzees. *Nature*, 437(7059), 737-740.
- Wickham, H. (2016). ggplot2: Elegant Graphics for Data Analysis. Springer-Verlag New York. ISBN 978-3-319-24277-4, <u>https://ggplot2.tidyverse.org</u>.
- Wilke, C. O. (2019). cowplot: Streamlined Plot Theme and Plot Annotations for 'ggplot2'. R package version 1.0.0. <u>https://CRAN.R-</u> project.org/package=cowplot
- Wittig, R. M., & Boesch, C. (2003). Food competition and linear dominance hierarchy among female chimpanzees of the Tai National Park. *International Journal of Primatology*, 24(4), 847-867.
- Yamanashi, Y., Matsunaga, M., Shimada, K., Kado, R., & Tanaka, M. (2016). Introducing tool-based feeders to zoo-housed chimpanzees as a cognitive challenge: spontaneous acquisition of new types of tool use and effects on behaviours and use of space. *Journal of Zoo and Aquarium Research*, 4(3), 147-155.