

PAEDIATRIC CLINICAL PHARMACOLOGY

In vivo and *in vitro* palatability testing of a new paediatric formulation of valaciclovir

Correspondence Diane E.T. Bastiaans, Department of Pharmacy, Catharina Hospital, Eindhoven, The Netherlands. Tel.: +31 40 239 8795; Fax: +31 40 239 8385; E-mail: diane.bastiaans@catharinaziekenhuis.nl

Received 24 February 2017; Revised 28 June 2017; Accepted 23 July 2017

Diane E. T. Bastiaans^{1,*} , Laura I. Immohr², Gertrude G. Zeinstra³, Riet Strik-Albers⁴, Miriam Pein-Hackelbusch⁵, Michiel van der Flier⁴, Anton F. J. de Haan⁶, Jaap Jan Boelens⁷, Arjan C. Lankester⁸, David M. Burger¹ and Adilia Warris⁹

¹Department of Pharmacy, Radboud University Medical Center, Nijmegen, The Netherlands, ²Institute of Pharmaceutics and Biopharmaceutics, Heinrich-Heine-University, Düsseldorf, Germany, ³Consumer Science & Health, Wageningen UR Food & Biobased Research, Wageningen, The Netherlands, ⁴Department of Paediatrics and Radboud Institute Molecular Life Sciences, Radboud University Medical Center, Nijmegen, The Netherlands, ⁵Life Science Technologies, University of Applied Sciences Ostwestfalen-Lippe, Detmold, Germany, ⁶Department for Health Evidence, Radboud University Medical Center, Nijmegen, The Netherlands, ⁷Department of Paediatrics, Paediatric Blood and Marrow Transplantation Program, University Medical Center, Utrecht, The Netherlands, ⁸Department of Paediatrics, Leiden University Medical Center, Leiden, The Netherlands, and ⁹Institute of Medical Sciences, Infection, Immunity and Inflammation Research Group; Aberdeen Fungal Group, University of Aberdeen, UK

*Current affiliation: Department of Pharmacy, Catharina Hospital, Eindhoven, The Netherlands.

Keywords drug development, infectious diseases, paediatrics, pharmacotherapy, quality use of medicines

AIMS

The palatability of a new paediatric formulation of valaciclovir was assessed in children and their parents: non-inferiority of the new paediatric formulation (test formulation) compared to the reference formulation was investigated.

METHODS

In vivo palatability testing was performed in a randomized, two-period, multicentre, cross-over study. Children and their parents scored the liking of the new paediatric valaciclovir formulation and the reference formulation on a 100 mm visual analogue scale (VAS). To support formulation development and palatability testing, electronic tongue measurements were applied.

RESULTS

The electronic tongue measurement indicated taste-masking capabilities for three different formulations in the developmental phase. A glycerol-based formulation was further tested and compared to the reference formulation prepared out of crushed and suspended tablets. The mean difference (95% CI) in VAS scores between both formulations, as indicated by the children (n = 20), was 2.4 (-8.5, 13) mm, in favour of the new paediatric valaciclovir formulation. The mean (95% CI) difference in VAS scores indicated by the parents (n = 20) was -0.9 (-12, 9.8) mm.

CONCLUSION

The palatability of the new paediatric valaciclovir formulation was considered non-inferior to the reference formulation prepared out of crushed tablets. We were able to optimize the study design and number of children to be included in the palatability testing by using electronic tongue measurements.

© 2017 The Authors. British Journal of Clinical Pharmacology

published by John Wiley & Sons Ltd on behalf of British Pharmacological Society. This is an open access article under the terms of the Creative Commons Attribution-NonCommercial License, which permits use, distribution and reproduction in any medium, provided the original work is properly cited and is not used for commercial purposes.



WHAT IS ALREADY KNOWN ABOUT THIS SUBJECT

- Acceptable drug formulations for children are often lacking. Valaciclovir is a drug for which there is a need for an appropriate paediatric formulation.
- Palatability is a key characteristic for acceptability of oral drug formulations and compliance, especially in children.
- Experience to test the acceptability of drug formulations in children is limited.

WHAT THIS STUDY ADDS

- This is the first study in which results from palatability testing in children and adults, as well as results from an electronic tongue assessment, are simultaneously available.
- The number of children needed for a comparative taste assessment can be lowered by application of an electronic tongue measurement during the development of a new paediatric formulation.
- The palatability of the new paediatric valaciclovir formulation was non-inferior to the reference formulation prepared out of crushed tablets.

Introduction

The palatability of oral drug formulations is a key characteristic for the acceptability and compliance to drug therapy, especially for children [1–3]. This aspect is emphasized by the regulatory authorities in the 'Guideline on pharmaceutical development of medicines for paediatric use', in which a verification of the acceptability of a new paediatric formulation prior to its approval is demanded [3]. In addition to this, the Paediatric Regulation of 2006 requests the development of appropriate formulations for children, but without performance of unnecessary clinical trials in children [4]. Palatability testing is best performed in the paediatric target population due to high differences in taste preferences between adults and children, and also between healthy and sick children [2]. However, it is debatable when a drug formulation can be considered acceptable, and how acceptability should best be tested in children [5]. Research is needed to determine which methods are best to test for acceptability of different formulations, for different diseases and for children of different ages and stages of development. Experience in testing the acceptability of drug formulations in children is still limited [6-10]. General considerations for performing taste trials in children are included in the EMA reflection paper: "Formulations of choice for the paediatric population" [2]. The validity of the methods used for sensory evaluation varies with the age of the children. A facial hedonic scale and/or a visual analogue scale are commonly used in taste assessments of drug formulations in young children [10]. Also, the forced-choice tracking procedure and rank-order method can be used to assess taste.

In general, palatability testing of drug formulations with human taste panels is reluctantly chosen and hampered by ethical concerns, toxicological aspects, high costs and poor reproducibility [11]. Taking all regulatory, ethical and statistical requirements into account, use of *in vitro* methods for the taste assessment of oral drug formulations might be a favourable alternative.

The electronic tongue is a promising tool for use in *in vitro* taste assessments [9]. These instruments are commonly equipped with a sensor array and based on electrochemical measurement principles including potentiometry, voltammetry and amperometry [12–14]. Most of the used electronic tongue sensors are potentiometric membrane electrodes following the Nernst law and their membrane potentials are correlated to at least one reference electrode [11–13]. The sensor

2790 Br J Clin Pharmacol (2017) 83 2789–2797

responses are caused by interactions of the sample molecules with incorporated components of the electrode membrane. Currently, two commercially available electronic tongue systems are employed for the taste assessment of drug formulations: the α -Astree (AlphaMOS, Toulouse, France) and the taste sensing systems TS-5000Z and SB402B (Insent Inc., Atsugi-Shi, Japan) [13-15]. In the case of the TS-5000Z and SB402B, different sensors are dedicated to different tastes, such as bitterness and sourness. The α -Astree and non-commercially available electronic tongues work cross-selectively, meaning that one sensor is dedicated to a combination of different tastes [15]. Even though electronic tongues are commonly used tools in the development of properly taste-masked drug formulations, the obtained results are only a relative interpretation of taste [9]. A relationship between electronic tongue measurements and human taste has been demonstrated to some extent in adults, but not in children [12, 14, 16-18].

Valaciclovir is used for the treatment and prophylaxis of herpes simplex virus and varicella zoster virus infections [19]. However, in Europe, its use is off-label in children below the age of 12 years. The US Food and Drug Administration (FDA) label information describes the preparation of an oral liquid formulation from crushed tablets, but this formulation has to be discarded after 28 days [20]. To overcome practical problems associated with the formulation prepared out of crushed tablets, such as the short shelf-life and obstruction of feeding tubes, we developed a new extemporaneous paediatric valaciclovir formulation, as described previously [21].

The aim of this study was to investigate the palatability of this new extemporaneous valaciclovir formulation, compared with the frequently used extemporaneous formulation from crushed and suspended valaciclovir tablets. *In vivo* palatability testing of the new paediatric valaciclovir formulation was performed in children and their parents. The electronic tongue was applied for the formulation development as well as for the *in vitro* taste assessment of the new formulation.

Methods

Materials

Electronic tongue. For the preparation of the standard and washing solutions for the electronic tongue, potassium



chloride (Gruessing, Filsum, Germany), potassium hydroxide (Gruessing, Filsum, Germany), tartaric acid (AppliChem, Darmstadt, Germany), hydrochloric acid (Merck, Germany) and absolute ethanol (VWR international, Darmstadt, Germany) were used. The measurements were performed with a sensor array consisting of eight commercially available sensors (Insent Inc., Atsugi-Shi, Japan), each dedicated to a defined taste: SB2AAE: umami; SB2CT0: saltiness; SB2AE1: astringency; SB2CA0: sourness; SB2AC0: bitterness (cationic substances); SB2AN0: bitterness (cationic substances); SB2BT0: bitterness (cationic substances); SB2C00: bitterness (anionic substances).

Valaciclovir formulations. Valaciclovir formulations were prepared based on valaciclovir hydrochloride monohydrate (Duchefa Farma, Haarlem, The Netherlands), glycerol (Spruyt Hillen, IJsselstein, The Netherlands), maltodextrin (Kleptose[®] Linecaps, Roquette, France), citric acid (Duchefa Farma, Haarlem, The Netherlands), disodium hvdrogenphosphate (Spruvt Hillen. IIsselstein. The Netherlands), OraSweet[®] SF (Paddock Laboratories LLC, Minneapolis, US) and purified water. Samples for the formulation development comprised valaciclovir in three different vehicles, named formulations A, B and C. Formulation A contained glycerol as main excipient, formulation B maltodextrin, and formulation C contained both glycerol and maltodextrin as excipients (see Table 1).

The test formulation for the *in vivo* palatability assessment was chosen based on the results of the first electronic tongue

measurement combined with the results of pharmaceutical testing (including stability). The reference formulation was derived from the extemporaneous liquid made from crushed innovator tablets as described in the FDA label information with OraSweet[®] SF as suspension vehicle [20, 22].

Electronic tongue measurement protocol and sample preparation

Electronic tongue measurements were performed using the taste sensing system SA402B (Insent Inc.) and the measurement protocol according to Woertz *et al.* [23]. Two electronic tongue measurements were performed: (a) one in the developmental phase and (b) one to support the *in vivo* palatability testing. The most reliable use of electronic tongue measurements for drug formulation development requires a concentration-dependent behaviour of the applied sensors. Therefore, the behaviour of the sensors to different concentrations of valaciclovir in only water (as valaciclovir hydrochloride monohydrate, Duchefa Farma, Haarlem, The Netherlands) was determined prior to evaluating the drug formulations. For this purpose, calibration samples containing 0, 0.2, 2, 20 and 50 mg ml⁻¹ valaciclovir were analysed.

Samples with 0, 20 and 50 mg ml⁻¹ valaciclovir of the formulations A, B and C were tested for the formulation development. The samples for the taste assessment of the newly developed formulation [21] comprised 20 mg ml⁻¹ and 50 mg ml⁻¹ valaciclovir in the chosen vehicle, or 25 mg ml⁻¹ and 50 mg ml⁻¹ in OraSweet[®] SF (Table 1).

Table 1

Composition of formulations tested by the electronic tongue: (a) in the developmental phase and (b) to support the in vivo palatability testing

Composition of the formulation	Abbreviation	Valaciclovir concentration (mg ml ⁻¹)
(a) Formulations developmental phase		
Formulation A: water, glycerol (42.5%), citric acid, disodium hydrogenphosphate	A1/A2	0
	Val20_A	20
	Val50_A	50
Formulation B: water, maltodextrin (0.5:1 mol/mol valaciclovir), citric acid, disodium hydrogenphosphate, sorbic acid	B1/B2	0
	Val20_B	20
	Val50_B	50
Formulation C: water, glycerol (25.5%), maltodextrin (0.5:1 mol/mol valaciclovir),	C1/C2	0
citric acid, disodium hydrogenphosphate	Val20_C	20
	Val50_C	50
Water	Val20	20
	Val50	50
(b) Formulations for in vivo palatability assessment		
Test (formulation A): water, glycerol (42.5%), citric acid, disodium hydrogenphosphate	Test	0
	Val20_test	20
	Val50_test	50
Reference: OraSweet SF $^{m 8}$: water, glycerin, sorbitol, sodium saccharin, xanthan gum,	Reference	0
citric acid, sodium citrate methylparaben, potassium sorbate, propylparaben,	Val25_ref	25
citrus-cherry flavour.	Val50_ref	50
Water	Val20	20



Data analysis of the electronic tongue

Data obtained by electronic tongue measurements were evaluated using Microsoft Excel®, OriginPro 9.0G and Simca 13.0.2 (Umetrics, Sweden) for univariate and multivariate data analysis. The sensor responses were corrected with an external standard solution of 0.5 mM quinine hydrochloride dihydrate (Buchler GmbH, Germany). Each sample was measured four times, and the last three measurements were used to calculate the mean values and standard deviations. The sensor response pattern of the vehicles (formulations without valaciclovir) was used as a positive reference for taste-masking efficiency (i.e. the best taste possible to achieve with the vehicle). Conversely, the pure drug solutions with 20 mg ml^{-1} and 50 mg ml⁻¹ valaciclovir in water were used as a negative taste reference. For example, if one of the bitter sensors detects a reduced sensor signal for a drug formulation compared to the pure drug solution, a taste-masking effect of the excipients can be assumed [9, 12, 13, 24, 25]. This indicates tastemasking efficiency of the excipients.

To perform the multivariate statistical analysis, a principal component analysis (PCA) was performed to objectively compare the drug formulations, the pure drug solutions (20 mg ml⁻¹ and 50 mg ml⁻¹ valaciclovir in water) and the vehicles. To individually quantify the differences in the taste pattern of the tested samples of the test and reference formulations, the Euclidean distances were calculated using the formula:

$$d(p,q) = \sqrt{\sum_{i=1}^{n} (q_i - p_i)^2}$$

where p and q are the sensor responses of the different sensors and samples being compared.

In vivo palatability testing

Study population. Children were eligible if aged at least 4 and less than 12 years and having received (val)aciclovir in the past, using valaciclovir as prophylaxis at that time, or had a high probability of future use, such as children with primary immune deficiency or recipients of haematopoietic stem cell transplantation. Children and one of their parents attending the outpatient clinic of the Leiden University Medical Centre, Radboud University Medical Centre or the University Medical Centre Utrecht in The Netherlands, were

asked for their participation. Children with a sensitivity or idiosyncrasy to medicinal products or excipients were excluded, as were children with any condition that influences taste sensation (such as upper respiratory infection, mucositis or use of medication that influences taste perception).

The Central Committee on Research Involving Human Subjects (CCMO) provided ethical approval for performance of the assessment (NCT01682109). The trial conformed to the principles of the Declaration of Helsinki and regulations concerning clinical trials, as well as the 'Code of conduct relating to expressions of objection by minors participating in medical research' (http://www.ccmo.nl/en/codes-ofconduct).

Study design of the palatability testing. The palatability assessment was a randomized, two-period, multicentre, cross-over study. The design of the study was based on the EMA Reflection Paper and description of conducting taste assessment trials in children [2, 6–8, 26]. The main outcome was based on liking indicated by the subjects on a 100 mm visual analogue scale (VAS) combined with five smiley faces (Figure 1). Prior to the start of the study, signed informed consent was given by the legal guardian(s) for participation of the child. If the parent also participated, signed informed consent was given for their own participation. Only after also the child agreed to participate in the assessment were study procedures started.

The child and parent were together taken to a private area. First, the 100 mm VAS-smiley scale was explained and practised by the child [27]. To have the same 'taste starting point', all subjects tasted 4 ml (children 4–8 years) or 8 ml (children 8–12 years and the parent) of the same mixed valaciclovir formulation (a 1:1 mixture of the test and reference formulation). After this, 4 ml or 8 ml of the test and reference formulation were presented to the subject in a plastic medication cup in randomized order. To neutralize taste before and between tastings, subjects ate a cracker and rinsed their mouth with water. After tasting each of the three formulations, the subject rated their liking on the VAS-smiley scale. Parents were also asked to record which formulation they thought their child would favour.

Treatment order was randomly allocated using random values created with SPSS[®] software version 18.0.2 (SPSS Inc.,

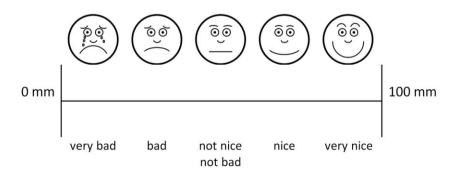


Figure 1

Applied combined 100 mm visual analogue/facial hedonic scale

BJCP

1993–2007). Randomization was stratified for sex and age in blocks of four. After the mixed valaciclovir formulation, group A first received the test formulation followed by the reference formulation, group B received the reference formulation first.

Correlating the results of an electronic tongue measurement with results from a human taste panel increases the value of the information from both measurements. Since the ability to describe basic tastes develops during the first decade of a child's life, not the children but the parents were asked to describe the basic tastes of the different valaciclovir formulations [28, 29]. Parents could report all the tastes that were applicable: bitter, sweet, salt, sour or other, regardless of the intensity of taste.

With an expected difference between VAS scores of the formulations of 10 mm (see electronic tongue measurements in Results section), a standard deviation of the within-subject differences of about 30 mm and a non-inferiority margin of 10 mm, a total of 20 children was needed to reach a power of 80% to demonstrate non-inferiority of the test formulation compared to the reference formulation.

Data analysis of the palatability testing. The mean difference in palatability of the test and reference formulation as indicated by the children on the 100 mm VAS-smiley scale was used as primary outcome measure. A difference of 10 mm or less was considered negligible. Non-inferiority was shown when the lower limit of the 95% two-sided confidence interval (95% CI) for the difference in VAS scores of the formulations was above -10 mm. The primary analysis was a model without carryover, with the formulation and period as fixed effects. A model with carryover effects (interaction period by formulation) was used to verify whether an identical trend in the ordering of the formulations was found and is regarded as a measure of the robustness of our findings. The scores given by the parents were analysed in a similar way. To determine whether there was a correlation for the rating of the child and the parent, the correlation coefficient with repeated observations within families was calculated [30]. Subjects not able to evaluate all three liquids were excluded from the data analysis. Statistical analysis was performed in SPSS® (software version 18.0.2, SPSS Inc., 1993-2007).

Results

Electronic tongue measurement as support for the formulation development

Concentration-dependent sensor responses towards valaciclovir were observed for all applied sensors. Sensors SB2CT0 (saltiness), SB2AE1 (astringency) and SB2BT0 (bitterness of cationic substances) were found to be most sensitive, showing the best concentration dependency towards the pure drug substance indicated by the largest slope. (Slopes (mean \pm SD): SB2BT0: 54.1 \pm 0.2; SB2CT0: -43.8 \pm 0.3; SB2AE1; -43.4 \pm 0.3; SB2AN0: 28.0 \pm 0.3; SB2C00: -22.7 \pm 0.3; SB2CA0: 19.1 \pm 0.5; SB2AC0: 17.6 \pm 0.2; SB2AAE: 8.8 \pm 0.3).

The three different drug-containing formulations (formulation A, B and C, Table 1), each with different concentrations of valaciclovir, were analysed by the employed sensor array. The PCA was based on the first two principal components explaining 92% of the information given by the sensor responses (principal component 1: 71.1%, principal component 2: 20.9%, Figure 2). In this case, the first principal component defines the bitterness of the investigated sample: samples located on the left side of the map (vehicles) are less bitter than those located on the right side of the map (drugcontaining formulations). Merging sensorial information in such a map helps to assess how different samples are detected by the sensors. For example, it indicates a similar taste for the drug formulations 'Val20_A' and 'Val20_C' (Figure 2). In general, taste-masking of valaciclovir was observed in all investigated drug formulations. As the formulations containing maltodextrin had an inferior physical stability (pharmaceutical testing, unpublished data), formulation A was selected for further investigations.

Electronic tongue measurement to evaluate the formulations for in vivo palatability testing

The *in vitro* taste-masking capability of the test formulation (formulation A) was compared to the reference formulation (Table 1). The obtained sensor responses were initially evaluated by multivariate data analysis by performing a PCA with two principal components (Figure 3). The first principal component described 88.2% of the sensor information. No differentiation as mentioned above (right side: bitter; left side: less bitter) was possible. In this case the main information along the *x*-axis differentiates the two vehicles. Based on observations during sample handling, this was most probably due to the different fluidity of the samples, indicating different viscosities. Interpreting the map, more viscous samples are located on the left side and less viscous on the right side. Bitterness might be differentiated along the *y*-axis.

The small distances between samples 'Val20_test' and 'test' demonstrate a good taste-masking effect of the vehicle.

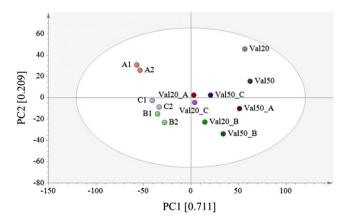


Figure 2

PCA map for the formulation development of valaciclovir (mean, n = 3, $R^2 = 0.920$, $Q^2 = 0.508$): Val20/50: valaciclovir in water (20 and 50 mg ml⁻¹); A1/2, B1/2 and C1/2: vehicles; Val20/50_A/B/C: valaciclovir in vehicles A, B and C (20 and 50 mg ml⁻¹)

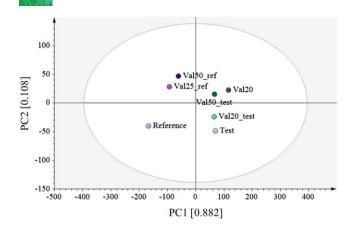


Figure 3

BICE

PCA map comparing the test and reference formulation containing valaciclovir in different concentrations (mean, n = 3, $R^2 = 0.990$, $Q^2 = 0.932$): Val20: valaciclovir in water (20 mg ml⁻¹); Test: vehicle of test formulation; Reference: vehicle of reference formulation; Val20/50_test: valaciclovir test formulation (20 and 50 mg ml⁻¹); Val25/50_ref: valaciclovir reference formulation (25 and 50 mg ml⁻¹)

Conversely, the test sample containing 50 mg ml⁻¹ valaciclovir (Val50_test) was located close to the pure drug solution (Val20), indicating only a minor taste-masking effect. The reference formulations (Val25_ref and Val50_ref) were located close to each other but further away from their corresponding vehicle (reference). This indicated differences in taste sensation.

The calculated Euclidean distances are shown in Figure 4 and Table 2. For the test and reference formulations, the samples containing 20 mg ml^{-1} and 25 mg ml^{-1} valaciclovir demonstrated an improved taste-masking efficiency indicated by higher distances between the drug formulations to the pure

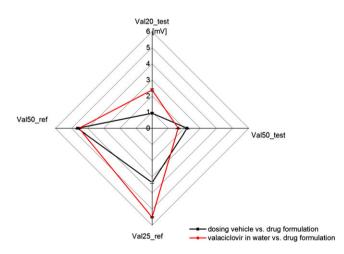


Figure 4

Euclidean distances of the drug formulations compared to either the corresponding vehicle (black) or the corresponding samples of valaciclovir in water (red) (n = 3): Val20/50_test: valaciclovir in vehicle of test formulation (20 and 50 mg ml⁻¹); Val25/50_ref: valaciclovir in vehicles of reference formulation (25 and 50 mg ml⁻¹)

Table 2

Euclidean distances (mV) between formulations for the test and reference formulations (n = 3, mean \pm SD). Smaller Euclidean distances indicate that the two samples (either 'dosing vehicle vs. formulation' or 'pure drug solution vs. formulation') are more similarly detected from the sensor array (8 sensors) of the electronic tongue

Formulation	Dosing vehicle vs formulation	Pure drug solution vs formulation
Test (formulation A)		
20 mg ml^{-1}	0.94 ± 0.05	2.48 ± 0.08
50 mg ml $^{-1}$	2.18 ± 0.04	1.62 ± 0.05
Reference (OraSweet [®] SF)		
25 mg ml^{-1}	3.36 ± 0.06	5.51 ± 0.04
50 mg ml $^{-1}$	4.63 ± 0.04	4.53 ± 0.03

drug solution and lower distances to their corresponding vehicles. Both calculated Euclidean distances of the reference formulations were higher than those of the test formulations (Table 2), indicating that the reference formulations were less similar in the taste pattern to either the pure drug solution or the reference vehicle. Due to this contradictory outcome, the test formulation was assumed to better taste-mask valaciclovir than the reference formulation. As a result, a difference between liking of the test and reference formulation of approximately 10 mm on the 100 mm VAS score in favour of the new paediatric formulation was expected for the palatability assessment in children.

In vivo palatability testing

Twenty-one children and 20 parents were included in the taste assessment. One child tasted only two formulations, and the parents of another child were not able to attend. Therefore, VAS scores of all three liquids from 20 children and 20 parents (19 child-parent pairs) could be included in the analysis. Characteristics of the subjects and VAS scores are displayed in Table 3. For the children, mean (95% CI) VAS scores were 26 mm (18, 34) for the test formulation and 24 mm (16, 32) for the reference formulation with a mean difference (95% CI) of 2.4 (-8.5, 13) mm, in favour of the test formulation. The test formulation can therefore be considered non-inferior to the reference formulation. Based on the VAS scores of the test and reference formulations, seven children (35%) preferred the test formulation, four (20%) the reference formulation and nine (45%) children indicated a difference of 10 mm or less between the formulations. Inclusion of the interaction of period by formulation as a fixed effect did not have a significant effect (P = 0.871) and therefore no carryover effects were observed.

For the parents, mean (95% CI) VAS scores were 45 (36, 54) mm for the test formulation and 46 (37, 55) mm for the reference formulation and a mean difference (95% CI) of -0.9 (-12, 9.8) mm, in disadvantage of the test formulation. Based on the VAS scores of the formulations, six parents (30%) preferred the test formulation, seven (35%) the reference formulation and seven (35%) indicated a difference of



Table 3

Baseline characteristics and results from scores on the visual analogue scale (VAS score)

Baseline characteristics (median, range)	Children n = 20	Parents n = 20
Age, years	8.7 (6.3, 11.9)	41 (34, 54)
Sex (female/male)	6/14	11/9
Underlying condition		
Primary immune deficiency	18	
Stem cell transplantation	2	
VAS scores (mm) (mean, 95% CI)		
Test formulation	26 (18, 34)	45 (36, 54)
Reference formulation	24 (16, 32)	46 (37, 55)
Test – reference formulation	2.4 (-8.5, 13)	-0.9 (-12, 9.8)

10 mm or less between formulations. The test for the interaction of period by formulation showed a *P*-value of 0.074 and therefore carryover effects cannot be ruled out for the parents. When only the results from the first period are analysed: eleven parents tasted the test formulation and nine the reference formulation. In this way, the mean (95% CI) difference between the VAS scores of the formulations was 12 (-4.5, 28.6) in favour of the test formulation.

VAS scores of the children and the parents did not show a correlation (correlation coefficient = -0.03, P = 0.91). Predictions made by 18 parents as to which formulation would be preferred by their child showed six (33%) correctly predicting their child's preference and ten (56%) choosing a different formulation. Two children were not able to show a preference.

Combined electronic tongue and taste testing results

Nineteen parents assigned basic tastes to the formulations. The predominantly chosen basic tastes by the parents for both the reference and the test formulation were bitterness and sweetness. Twelve parents (63%) thought the reference formulation had a bitter taste and eight parents (42%) thought the test formulation had a bitter taste. The high percentage of parents tasting bitter corresponds to the results found by the electronic tongue, in which the bitter sensor (SB2BT0) was the most distinctive for valaciclovir, together with sensor signals of the saltiness and astringency receptor. The parents did not predominantly choose the saltiness taste. Twelve parents (63%) indicated the reference formulation as being sweet and eleven parents (58%) thought the test formulation was sweet.

Discussion

The palatability of the newly developed paediatric valaciclovir formulation was non-inferior to the reference

formulation in children. No significant differences were found between the liking of the new paediatric formulation of valaciclovir, compared to crushed and suspended tablets. Non-inferiority was shown for the children, but not for the parents, as the lower margin of the 95% CI was just below -10% (-11.6%). This can be explained by the higher mean VAS score of the reference formulation compared to the test formulation, and the somewhat higher variance in VAS scores of the parents, compared with the children. Variability in preference of the test or reference formulation was also observed between the subjects: 35% of the children and 30% of the parents preferred the test formulation and 20% of the children and 35% of the parents preferred the reference formulation. No carryover effects were observed for the children, but carryover effects for the parents could not be ruled out. When only the results from the first period are analysed, non-inferiority of the reference formulation was observed, also for the parents. When carryover effects are observed, an alternative for an AB crossover design should be chosen [31]. However, this would imply a possible larger burden of the assessment such as a longer assessment, more visits or more subjects, which are undesirable in studies involving paediatric patients.

No correlation was found between the liking of the formulations by the children and their parents. Only a minority of the parents were able to correctly predict the preferred formulation for their child. This confirms that taste assessments of (new) paediatric formulations should be performed in children [2].

This is the first study in which results from palatability testing in children and adults as well as results from an electronic tongue assessment are simultaneously available. Based on the results from the electronic tongue measurement, it was expected that the test formulation would have a slightly better palatability than the reference formulation. Without the use of the electronic tongue in the palatability testing, no difference in VAS scores would be expected and the number of children to be included would have been more than 3.5-fold higher. The expected difference of 10 mm in VAS score between the formulations could not be confirmed, nor ruled out. An explanation could be the complexity of tastes of both formulations. The pure active pharmaceutical ingredient valaciclovir has a bitter taste. The test and reference formulation both contain citric acid, which has a sour taste, and both contain sweet tasting substances. However, sensors to capture the complexity of sweetness were not available, which is a limitation of this study. Sweetness could thus not be measured with the electronic tongue. Children especially mostly like sweetness, but it is generated by substances with a wide molecular diversity. Sweetness sensors for selected sweet-tasting substances have recently been developed and development is extended to more complicated molecules [12, 32, 33]. Validated sensors to measure sweetness are needed for optimal in vitro evaluation of paediatric drug formulations. Besides the complexity of tastes of the formulations, also the use of a non-trained taste panel influences the precision of the results. To develop a taste-masking strategy during formulation development, more precise results are desirable, encouraging the application of electronic tongues. Aspects such as texture, smell and appearance of a formulation can influence acceptability [2, 3], but were neither scored

BJCF

nor measured during the assessment. However, for acceptability, solutions are generally preferred over suspensions [34]. The new formulation of valaciclovir is a solution, which, for that reason, would be preferred over the suspension prepared out of crushed tablets.

One of the strengths of this study is that we were able to perform palatability testing in a paediatric target population using valaciclovir or with a high probability of future use. A different paediatric population who could benefit from the new paediatric formulation of valaciclovir are (premature) neonates. Because of the possible burden of the trial assessments and the lack of experience with methods for acceptability testing of drug formulations in neonates, they were not included in the study.

The difference in valaciclovir concentration between the test and reference formulation (20 *vs.* 25 mg ml⁻¹, respectively) is debatable. As was shown with the electronic tongue measurement, a higher concentration of valaciclovir in water results in a higher sensor signal and an assumed more bitter-tasting formulation, which would be unfavourable for the reference formulation. However, the choice was made to use concentration for the test formulation was based on pharmaceutical stability testing and expected ease of calculation of the reference formulation, and would thus be used in daily practice.

In conclusion, we found that in children, the palatability of the new paediatric valaciclovir formulation was noninferior to the reference formulation prepared out of crushed tablets. Next to a longer shelf-life than crushed and suspended tablets combined with a comparable exposure as tablets, the results of this palatability study further support the use of the new extemporaneous paediatric formulation as an alternative formulation for (crushed and suspended) valaciclovir tablets. By applying an electronic tongue measurement during the development and as screening for the *in vivo* palatability testing, we were able to optimize effort and number of children to be included in a clinical trial.

Competing Interests

This work has been performed as part of the VALID-project which has been granted by The Netherlands Organization for Health Research and Development (ZonMW), within the 'Priority Medicines for Children' Programme (project number: 113201004).

The authors want to thank all of the children and their parents for participation in the palatability assessment. They also want to thank Marieke Roskam-Kwint for assistance in the performance of the palatability assessment.

Contributors

All authors made a substantial contribution to the design of the study, the acquisition and/or interpretation of the data and approved the final article to be submitted.

References

- **1** Breitkreutz J, Boos J. Paediatric and geriatric drug delivery. Expert Opin Drug Deliv 2007; 4: 37–45.
- 2 European Medicines Agency. Reflection paper: Formulations of choice for the paediatric population (EMEA/CHMP/PEG/194810/ 2005). London, 28 July 2006. Contract No.: EMEA/CHMP/PEG/ 194810/2005.
- 3 European Medicines Agency. Guideline on pharmaceutical development of medicines for paediatric use (EMA/CHMP/QWP/ 805880/2012 Rev. 2). 2014. Contract No.: EMA/CHMP/QWP/ 805880/2012 Rev. 2.
- **4** European Parliament and the Council. Paediatric Regulation (Regulation (EC) No. 1901/2006). Off J Eur Union 2006; 49: L378/1.
- **5** Kozarewicz P. Regulatory perspectives on acceptability testing of dosage forms in children. Int J Pharm 2014; 469: 245–8.
- **6** Anand V, Kharb V, Kataria M, Kukka V, Choudhury PK. Taste assessment trials for sensory analysis of oral pharmaceutical products. Pak J Pharm Sci 2008; 21: 438–50.
- **7** Davies EH, Tuleu C. Medicines for children: a matter of taste. J Pediatr 2008; 153: 599–604, e1–2.
- 8 Mennella JA, Beauchamp GK. Optimizing oral medications for children. Clin Ther 2008; 30: 2120–32.
- **9** Pein M, Preis M, Eckert C, Kiene FE. Taste-masking assessment of solid oral dosage forms a critical review. Int J Pharm 2014; 465: 239–54.
- **10** Mistry P, Batchelor H, Project SP-U. Methodology used to assess acceptability of oral pediatric medicines: a systematic literature search and narrative review. Paediatr Drugs 2017; 19: 223–33.
- 11 Legin A, Rudnitskaya A, Clapham D, Seleznev B, Lord K, Vlasov Y. Electronic tongue for pharmaceutical analytics: quantification of tastes and masking effects. Anal Bioanal Chem 2004; 380: 36–45.
- 12 Kobayashi Y, Habara M, Ikezazki H, Chen R, Naito Y, Toko K. Advanced taste sensors based on artificial lipids with global selectivity to basic taste qualities and high correlation to sensory scores. Sensors (Basel, Switzerland) 2010; 10: 3411–43.
- **13** Woertz K, Tissen C, Kleinebudde P, Breitkreutz J. Taste sensing systems (electronic tongues) for pharmaceutical applications. Int J Pharm 2011; 417: 256–71.
- 14 Maniruzzaman M, Douroumis D. An *in-vitro-in-vivo* taste assessment of bitter drug: comparative electronic tongues study. J Pharm Pharmacol 2015; 67: 43–55.
- **15** Pein M, Kirsanov D, Ciosek P, del Valle M, Yaroshenko I, Wesoly M, *et al*. Independent comparison study of six different electronic tongues applied for pharmaceutical analysis. J Pharm Biomed Anal 2015; 114: 321–9.
- 16 Ito M, Ikehama K, Yoshida K, Haraguchi T, Yoshida M, Wada K, et al. Bitterness prediction of H1-antihistamines and prediction of masking effects of artificial sweeteners using an electronic tongue. Int J Pharm 2013; 441: 121–7.
- **17** Nakamura H, Uchida S, Sugiura T, Namiki N. The prediction of the palatability of orally disintegrating tablets by an electronic gustatory system. Int J Pharm 2015; 493: 305–12.
- **18** Rudnitskaya A, Kirsanov D, Blinova Y, Legin E, Seleznev B, Clapham D, *et al*. Assessment of bitter taste of pharmaceuticals



with multisensor system employing 3 way PLS regression. Anal Chim Acta 2013; 770: 45–52.

- **19** GlaxoSmithKline. Zelitrex[®]. Summary of product characteristics. Available at http://db.cbg-meb.nl/IB-teksten/h18065.pdf.
- 20 GlaxoSmithKline. Valtrex[®]. Label information. Available at http://www.accessdata.fda.gov/Scripts/cder/DrugsatFDA/.
- **21** Bastiaans DE, Bartels-Wilmer CM, Colbers AP, Heijens CA, Velthoven-Graafland K, Smeets OS, *et al.* A new paediatric formulation of valaciclovir: development and bioequivalence assessment. Arch Dis Child 2016; 101: 971–2.
- 22 Fish DN, Vidaurri VA, Deeter RG. Stability of valacyclovir hydrochloride in extemporaneously prepared oral liquids. Am J Health Syst Pharm 1999; 56: 1957–60.
- **23** Woertz K, Tissen C, Kleinebudde P, Breitkreutz J. Performance qualification of an electronic tongue based on ICH guideline Q2. J Pharm Biomed Anal 2010; 51: 497–506.
- 24 Preis M, Pein M, Breitkreutz J. Development of a taste-masked orodispersible film containing dimenhydrinate. Pharmaceutics 2012; 4: 551–62.
- 25 Guhmann M, Preis M, Gerber F, Pollinger N, Breitkreutz J, Weitschies W. Development of oral taste masked diclofenac formulations using a taste sensing system. Int J Pharm 2012; 438: 81–90.
- **26** Matsui D. Assessing the palatability of medications in children. Paed Perinat Ther 2007; 8: 55–60.

- **27** Laureati M, Pagliarini E, Toschi TG, Monteleone E. Research challenges and methods to study food preferences in school-aged children: a review of the last 15 years. Food Quality and Preference 2015; 46: 92–102.
- **28** Zeinstra GG, Koelen MA, Kok FJ, de Graaf C. Cognitive development and children's perceptions of fruit and vegetables: a qualitative study. Int J Behav Nutr Phys Act 2007; 4: 30.
- **29** Liem DG, Mars M, de Graaf C. Consistency of sensory testing with 4- and 5-year-old children. Food Quality and Preference 2004; 15: 541–8.
- 30 Bland JM, Altman DG. Calculating correlation coefficients with repeated observations: Part 1 – Correlation within subjects. BMJ 1995; 310: 446.
- **31** Senn S, Barnett V. Cross-over Trials in Clinical Research. Chichester: John Wiley & Sons, 2002.
- **32** Yasuura M, Okazaki H, Tahara Y, Ikezaki H, Toko K. Development of sweetness sensor with selectivity to negatively charged highpotency sweeteners. Sens Actuators B 2014; 201: 329–35.
- **33** Yasuura M, Tahara Y, Ikezaki H, Toko K. Development of a sweetness sensor for aspartame, a positively charged high-potency sweetener. Sensors (Basel, Switzerland) 2014; 14: 7359–73.
- **34** van Riet-Nales DA, de Neef BJ, Schobben AF, Ferreira JA, Egberts TC, Rademaker CM. Acceptability of different oral formulations in infants and preschool children. Arch Dis Child 2013; 98: 725–31.