
LEUVER JCTOBER 1991



ENVIRONMENTAL PLATFORM 1991 Proceedings

H. VERACHTERT C. BILLIET Editors

K.U. LEUVEN

ELIMINATION OF **BUTANAL** FROM ODOROUS AIR BY A LABSCALE **BIOFILTER**

B. WECKHUYSEN L. VRIENS °°, H. VERACHTERT °

Laboratory for Industrial Microbiology and Biochemistry,

K.U.Leuven, Kardinaal Mercierlaan 92, B-3001 Heverlee, Belgium;

• • Seghers Engineering, Molenweg 107-B2, B-2830 Willebroek, Belgium.

ABSTRACT

Butanal was chosen as a model compound for testing the performance of **biofilters**. It's a member of an important class of odour compounds released by waste water treatment plants of animal rendering and food processing industry.

The influence of nutrient supplementation has been investigated using two identical wood bark **biofilters**. These biofilters were loaded with a synthetic waste gas, containing about 10 ppm (v/v) of **butanal**. On the first **biofilter (biofilter 1)** a nutrient solution was supplied. The second biofilter (biofilter 2) was operating without nutrient solution. During 12 weeks the biofilters were loaded with butanal at a volumetric load of 100 m^3/m^2 h. During this period a more regular removal and a larger mean elimination efficiency was obtained for biofilter 1 (97 %) than for biofilter 2 (86 %). Different loads were applied to evaluate the elimination capacity. An elimination capacity of 90.4 g/m³ h was reached with nutrient supplementation. In absence of this supply the maximum elimination capacity was 74.5 g/m³ h.

1. INTRODUCTION

In recent years **biotechnological** methods have increasingly been applied in the controlled processing of different kinds of wastes. With respect to the purification of polluted air, **biofiltration** can be concidered by now to be a technique which is frequently applied for the odour abatement (1). This technique is based on the ability of micro-organisms to degrade organic/inorganic pollutants to water, carbon dioxide and mineral salts. In a biofilter the odorous **air** is directed through a packed bed of **materials**, in which a suitable **microbial** population develops in course of time. The odour compounds and oxygen present in the odorous air **are** transferred into the biofilm (surrounding the packing material), where the microbial degradation takes place.

2. METHODS AND MATERIALS

A scheme of the experimental set up of the lab scale biofilter is given in figure 1. The biofilter was built up with three Plexiglass columns with a diameter of 0.10 m and a

height of 0.33 m. Each column was filled with wood bark as packing material. The three columns were connected with each other to form a **filterbed** of 0.99 m height. Before entering the filter, the air passed through a wash flask and bubble column which served as humidifier. Detailed characteristics of this material **are** given elsewhere (2). Flow rates were measured with an anemometer. The moisture content of the filter material was measured by difference in weight between samples before and after drying at **110** °C. **Butanal** concentrations were measured according to **Sawicki** *et al.* (3).

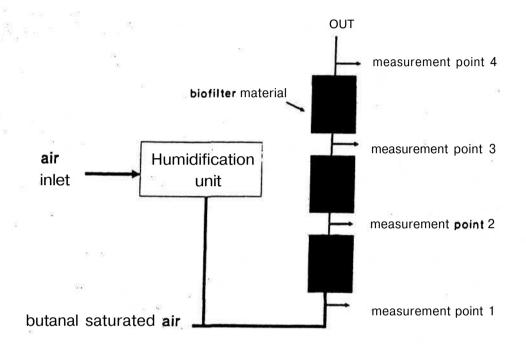


Fig. 1. Experimental set up of the lab scale biofilter.

3. Results and Discussion

Aldehydes are an important class of odour compounds released by waste water treatment plants of animal rendering and food processing industry. These aldehydes **are** formed by the oxydation of fatty acids and the Strecker degradation of **amino** acids (4). Butanal was chosen as a model aldehyde for testing the performance of **biofilters**. Butanal has a low odour **treshold** of **13** μ g/m³, according to **Gemert** and **Nettenbreyer** (5). The influence of nutrient supplementation has been investigated using two identical biofilters with wood **bark** as packing material. The nutrient solution contained following substances : **Na₂HPO₄ 0.8** g/l; **NaH₂PO₄ 0.2** g/l; **CaSO₄ . 2 H₂O 0.05 g/l; MgSO₄ .7H₂O 0.5 g/l; (NH₄)₂SO₄ 1.0g/l and FeSO₄ . 7 H₂O 0.01 g/l. On the first biofilter (biofilter 1) 14 days daily, later weekly 30 ml of the nutrient solution was supplied. The second biofilter (biofilter 2) was operating without nutrient solution. These biofilters (filter bed height of 0.99 m**, pH **6.5** and a moisture content of 57 %) were loaded with a synthetic waste gas, containing about **10 ppm** (v/v) of butanal. During twelve weeks the biofilters were loaded with the aldehyde at a volumetric load of 100 m³/m² h. During this period the **butanal** concentrations were measured at four heights (0.00 m, 0.33 m, 0.66 m, 0.99 m). The results are expressed as the elimination efficiency, calculated as follows :

$$\eta - d - Ci/Co$$
 $\chi 100$ (%)

with : η = the elimination efficiency (%); Ci = the butanal concentration measured at height i in the biofilter; Co = the butanal input concentration.

Results of the efficiency measurements for biofilter 1 are given in figure 2a. Figure 2b compares the elimination efficiency of both **biofilters**.

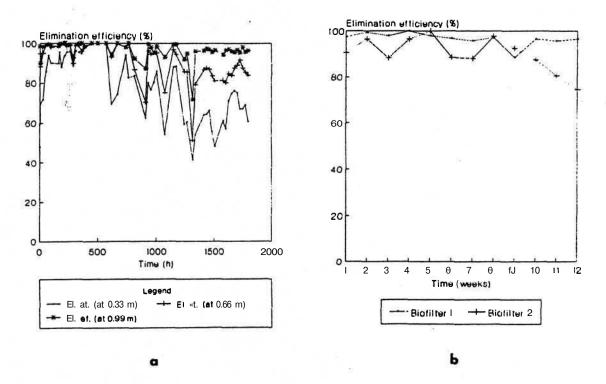
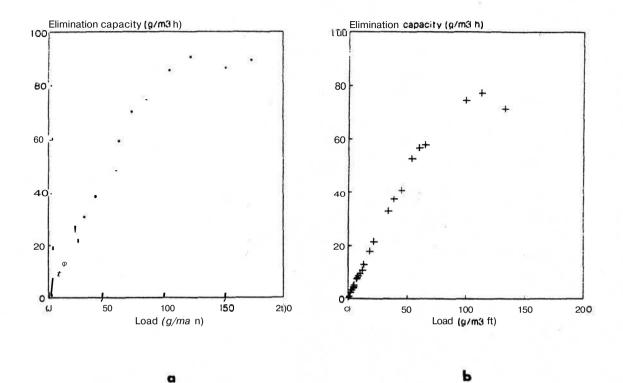
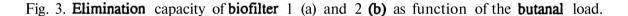


Fig. 2. a. Elimination efficiency (η) for different filter bed heights as function of time (biofilter 1) - b. Comparison between both biofilters.

The main objective of the investigations **was** the evaluation of nutrient supplementation. During the twelve weeks a more regular and a larger mean elimination efficiency was obtained for biofilter 1 (97 %) than for biofilter 2 (86 %) (see fig. 2b). Alternatively different butanal loads were applied to evaluate the elimination capacity. A typical curve for each biofilter was obtained (see figure 3a and 3b). At a **critical** load the so called maximum elimination capacity is reached. An elimination capacity of 90.4 g/m^3 h was reached with nutrient supplementation. In the abscence of this supply the maximum elimination capacity was only 74.5 g/m^3 h.





4. CONCLUSIONS

Butanal was removed from odorous **air** in lab scale wood bark **biofilters** with a high elimination efficiency. A higher elimination efficiency and capacity was obtained in the case of nutrient supplementation. Possible reasons for this effect **are** a pH stabilisation and a better nutrient balance for the **micro-organisms**.

REFERENCES

(1) Ottengraf, S.P.P., VCH Verlagsgesellschaft, Weinheim, Biotechnology, Vol.8, chapt. 12, 1986.

(2) Weckhuysen, B. Geurbestrijding bij de biologische afvalwaterzuivering, Eindverhandeling K.U.L., 1991.

(3) Sawicki, E. Hauser, T.R., Stanley, T.W., Elbert, W., Analytical chemistry, 33 (1), p. 93-96, 1961.

(4) Van Langenhove, H., Chemisch-Analytisch onderzoek van geurhinderproblemen, Doctoraatproefschrift R.U.G, 1987.

(5) Gemert, L.J., Nettenbreijer, A.H., National institute for water supply - central institute for nutrition and food research TNO, 1977.